STATE UNIVERSITY SYSTEM OF FLORIDA



OPERATING BUDGET Fiscal Year 2023-2024



OVERVIEW

2023-2024 OPERATING BUDGET OVERVIEW

Pursuant to Section 1011.40(2), Florida Statutes, and Senate Bill 2500, each President has prepared and received approval from their University Board of Trustees for a 2023-2024 operating budget.

The 2023-2024 operating budgets for the state universities were approved by the Board of Governors at their September 08, 2023, meeting.

The universities have developed their operating budgets for each budget entity in accordance with statutory authority, the 2023 General Appropriations Act (GAA), Board of Governors Regulation 9.007, and the information contained in the 2023-2024 Allocation Summary and Workpapers. When developing their operating budget reports, universities utilize traditional appropriation categories and have budget flexibility during the development stage.

A series of fiscal summaries, charts, graphs, and supporting information has been provided as an overview of the State University System's fiscal operations for 2023-2024.

The Education and General (E&G) budget entity reflects the allocation of funds appropriated by the 2023 Legislature and includes previously appropriated trust funds. For 2023-2024, there are three sources of state funding in the GAA: the General Revenue Fund, the Educational Enhancement Trust Fund (Lottery), and the Phosphate Research Trust Fund (Florida Polytechnic University).

For the 2023-2024 academic year, base undergraduate student tuition will remain at \$105.07 per student credit hour.

During the 2023-2024 academic year, eleven of the state universities will be charging a tuition differential fee. Tuition differential collections are expected to provide approximately \$286.0 million for the university system, with revenues to be utilized for need-based financial aid and to support undergraduate education through investments in faculty and advisors, additional course offerings and course sections, and other undergraduate educational resources.

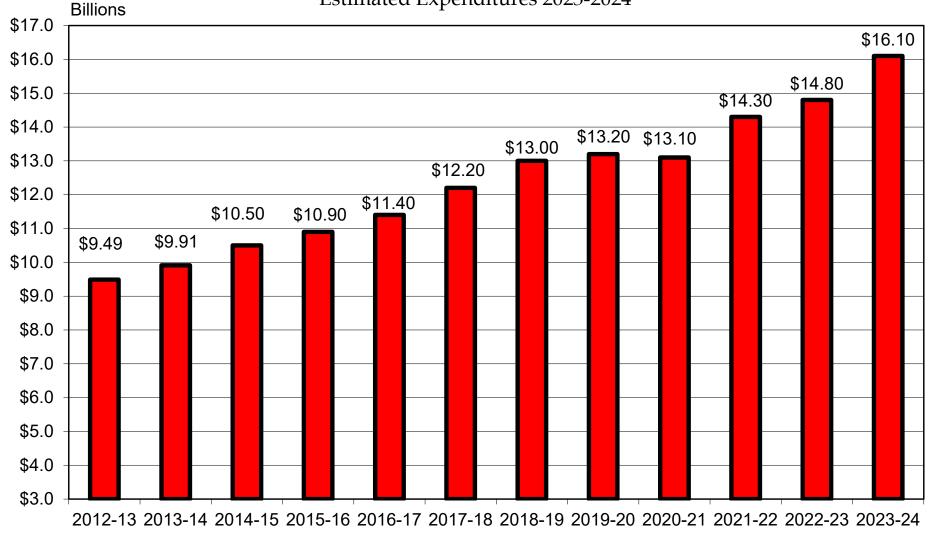
*Important Reporting Notes:

1. <u>Education & General (E&G) Carryforward expenditures</u> - Actual expenditures reported for the 2022-23 fiscal year exhibits include payments made from <u>university E&G Carryforward funds</u>, which are defined as appropriated dollars that were unexpended in the year allocated and that have accumulated as available university fund balances in the Education and General budget entity. This methodology is a departure from history (actual) year reporting for fiscal periods earlier than 2012-13 and must be taken into consideration when comparing expenditures from historical fiscal years, which did not report expenditures from university E&G carryforward (fund balance) funds prior to 2012-13.

2. <u>Education and General operating budget reporting change for the University of Florida trust funds</u> - Beginning with the fiscal year 2021-22 Operating Budget cycle, a material change in the reporting of University of Florida (UF) federal and incidental trust funds becomes effective. For the UF Institute of Food and Agricultural Sciences (IFAS), the UF Agricultural Experiment Station Federal Grant TF, UF Agricultural Experiment Station Incidental TF, UF Agricultural Extension Service Federal Grant TF, and UF Agricultural Extension Service Incidental TF are no longer included for Education and General reporting. For UF Health, the UF Health Center Incidental TF and the UF Health Center Operations & Maintenance TF are no longer included for Education and General reporting. The UF federal grant trust funds are now reported as sponsored research in the Contracts and Grants budget entity, while the incidental and operations and maintenance trust funds are being reported as Auxiliary Operations. This method of reporting aligns with the UF internal operational trust fund classifications and presents a more accurate representation of UF Education & General appropriations. These trust fund reporting changes must be taken into consideration when comparing historical Education and General operating budget reports with the newly revised FY 2023-24 versions.

State University System of Florida All Budget Entities

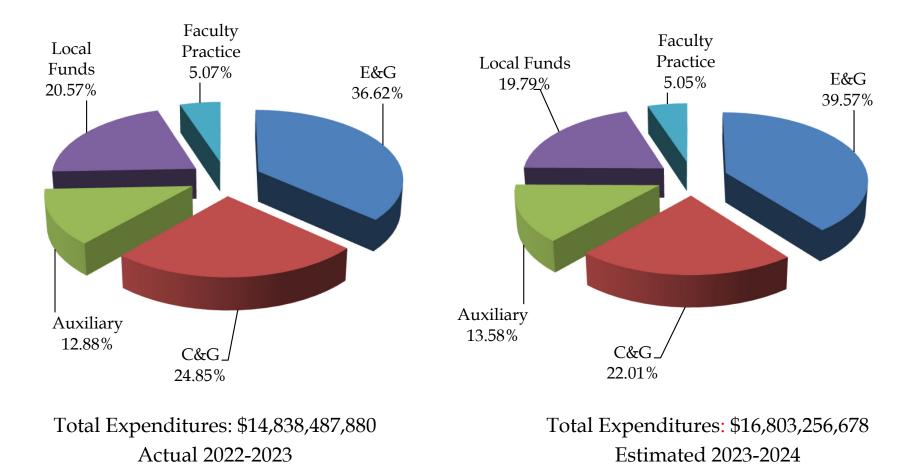
Actual Expenditures 2012-2013 through 2022-2023 Estimated Expenditures 2023-2024



Includes special units, contracts & grants, auxiliaries, local funds, and faculty practice plans.

Beginning with FY 2021-22 Operating Budget reporting for University of Florida (UF) federal trust funds associated with IFAS and UF-Health are no longer included in Education and General reports. The activities associated with these trust funds are now reported in the Contracts & Grants and Auxiliaries budget entities. Refer to the Operating Budget Summary Publication overview section for details.

Operating Funds Percentage of Total Expenditures by Budget Entity



Beginning with FY 2021-22 Operating Budget reporting for University of Florida (UF) federal trust funds associated with IFAS and UF-Health are no longer included in Education and General reports. The activities associated with these trust funds are now reported in the Contracts & Grants and Auxiliaries budget entities. Refer to the Operating Budget Summary Publication overview section for details.

STATE UNIVERSITY SYSTEM OF FLORIDA 2023-2024 OPERATING BUDGETS

		2022-2023 ACTUAL	2023-2024 ESTIMATED
BUDGET ENTITY	E	XPENDITURES	PENDITURES
EDUCATION & GENERAL			
UNIVERSITIES	\$	4,689,303,443	\$ 5,422,947,995
UF-IFAS	\$	188,625,683	\$ 199,242,301
UF-HEALTH SCIENCE CENTER	\$	158,323,558	\$ 169,042,626
FSU MEDICAL SCHOOL	\$	51,471,089	\$ 51,048,007
USF-HEALTH SCIENCE CENTER	\$	169,746,652	\$ 196,969,864
UCF MEDICAL SCHOOL	\$	51,226,375	\$ 48,630,720
FIU MEDICAL SCHOOL	\$	49,366,439	\$ 51,765,826
FAU MEDICAL SCHOOL	\$	26,033,031	\$ 32,464,420
FAMU-FSU COLLEGE OF ENGINEERING	\$	15,889,865	\$ 21,277,966
FL. POST. COMPREHENSIVE TRANSITION PROG.	\$	3,905,187	\$ 8,984,565
CYBERSECURITY RESILIENCY	\$	4,283,162	\$ 10,500,000
FL POSTSECONDARY ACADEMIC LIBRARY NETWORK	\$	11,836,500	\$ 13,521,847
FSU-LEAVE LIABILITY -NWRDC	\$	1,539,245	\$ -
FSU-NWRDC/CLOUD MODERNIZATION	\$	-	\$ 15,000,000
INCENTIVES/PROG OF STRATEGIC EMPHASIS-UNALLOCA	\$	-	\$ 38,485,298
COMMUNITY SCHOOL GRANT PROGRAM	\$	-	\$ 13,444,902
NURSING EDUCATION	\$	-	\$ 6,000,000
ALZHEIMER'S RESEARCH USING NEURO EXABLATE	\$	-	\$ 5,000,000
JOHNSON SCHOLARSHIPS PROGRAM	\$	277,500	\$ 345,000
MOFFITT CANCER CENTER	\$	7,810,146	\$ 33,343,714
INSTITUTE FOR HUMAN AND MACHINE COGNITION	\$	4,039,184	\$ 7,314,184
FIXED CAPITAL OUTLAY-UF/IFAS	\$	-	\$ 5,527,650
FSU-NWRDC - O&M TRUST FUND	\$	-	\$ 13,087,265
SUB-TOTAL	\$	5,433,677,059	\$ 6,363,944,150
OTHER STATUTORY AUTHORIZED			
CONTRACTS & GRANTS	\$	3,687,967,270	\$ 3,539,711,076
AUXILIARY ENTERPRISES	\$	1,911,735,533	\$ 2,184,414,072
LOCAL FUNDS			
STUDENT ACTIVITY	\$	111,355,028	\$ 143,862,240
INTERCOLLEGIATE ATHLETICS	\$	516,404,860	\$ 518,224,104
CONCESSIONS	\$	4,343,417	\$ 5,390,457
STUDENT FINANCIAL AID	\$	2,330,352,680	\$ 2,395,317,675
TECHNOLOGY FEE	\$	65,541,190	\$ 86,999,273
BOARD-APPROVED FEES	\$	3,052,286	\$ 4,909,593
* SELF-INSURANCE PROGRAMS	\$	21,289,628	\$ 27,863,697
UF-FACULTY PRACTICE PLANS	\$	417,199,722	\$ 466,494,833
FSU-FACULTY PRACTICE PLANS	\$	7,706,484	\$ 11,353,812
USF-FACULTY PRACTICE PLANS	\$	305,298,372	\$ 314,600,539
UCF-FACULTY PRACTICE PLANS	\$	12,581,018	\$ 10,324,172
FIU-FACULTY PRACTICE PLANS	\$	4,501,606	\$ 3,386,468
FAU-FACULTY PRACTICE PLANS	_	\$5,481,727	\$ 6,460,517
SUB-TOTAL	\$	9,404,810,821	\$ 9,719,312,528
SUMMARY	\$	14,838,487,880	\$ 16,083,256,678

* Includes Captive Insurance Programs

STATE UNIVERSITY SYSTEM OF FLORIDA TOTAL POSITIONS AND EXPENDITURES 2022-2023 AND 2023-2024

	EDUCATION A POSITIONS	ND GENERAL DOLLARS	CONTRACTS & POSITIONS	GRANTS	AUXILIARY EI	NTERPRISES	LOCAL F POSITIONS	UNDS DOLLARS	PRACTICE	PLANS DOLLARS	SUMM/ POSITIONS	ARY DOLLARS
ACTUAL EXPENDITURES 2022-2023												
UNIVERSITY OF FLORIDA	5,894.83 \$			2,098,842,602	1,738.50 \$	486,088,399	206.53 \$. , ,			9,007.46 \$	4,289,319,624
FLORIDA STATE UNIVERSITY	3,822.24 \$	693,688,150	1,167.60 \$,,	1,467.11 \$	354,310,417	340.20 \$, . ,			6,797.15 \$	1,700,647,992
FLORIDA A&M UNIVERSITY UNIVERSITY OF SOUTH FLORIDA	1,521.68 \$ 3.531.74 \$	182,440,651 627,567,493	544.65 § 2.261.43 §		165.61 \$ 954.28 \$	35,618,630 245,217,730	62.59 \$ 248.07 \$				2,294.53 \$ 6.995.52 \$	412,460,042 1.822,185,667
FLORIDA ATLANTIC UNIVERSITY	2,531.74 \$ 2,581.96 \$	335,928,851	2,261.43 4		954.28 \$ 719.60 \$		248.07 \$ 158.47 \$				6,995.52 \$ 3,875.09 \$	806,096,852
UNIVERSITY OF WEST FLORIDA	992.74 \$	135,955,485	111.51		159.57 \$	36,602,564	59.73 \$				1.323.55 \$	305,411,314
UNIVERSITY OF CENTRAL FLORIDA	4,261.14 \$	704,007,770	731.76		1,632.42 \$	257,476,906	184.00 \$				6,809.32 \$	1,792,193,152
FLORIDA INTERNATIONAL UNIVERSITY	4,045.19 \$	578,136,940	1,347.37 \$		1,188.20 \$	267,059,539	268.90 \$	000,000,000			6,849.66 \$	1,392,224,276
UNIVERSITY OF NORTH FLORIDA	1,447.27 \$	210,263,998	256.15 \$	// /	353.47 \$	57,734,002	133.78 \$				2,190.67 \$	359,942,710
FLORIDA GULF COAST UNIVERSITY NEW COLLEGE OF FLORIDA	1,171.60 \$ 262.11 \$	198,681,868 44,457,254	70.25 9 18.04 9		148.01 \$ 20.05 \$	31,413,002 5,880,228	83.32 \$ 2.90 \$				1,473.18 \$ 303.10 \$	317,588,683 58,922,682
FLORIDA POLYTECHNIC UNIVERSITY	265.32 \$	44,457,254 40,925,150	6.17		20.05 \$	5,880,228 5,316,171	2.90 \$ 1.10 \$				280.10 \$	58,922,682 60,358,489
FAMU - FSU COLLEGE OF ENGINEERING	91.31 \$	15.889.865	0.17 4	2,050,500	7.51 \$	5,510,171	1.10 \$	12,020,100			91.31 \$	15.889.865
FL. POSTSECONDARY COMPREHENSIVE TRANSITION PROG.	8.00 \$	3,905,187									8.00 \$	3,905,187
USF-CYBERSECURITY RESILIENCY	20.34 \$	4,283,162	0.00 \$	3,437,639							20.34 \$	7,720,801
FLORIDA POSTSECONDARY ACADEMIC LIBRARY NETWORK	0.00 \$	11,836,500									0.00 \$	11,836,500
FSU-LEAVE LIABILITY STATE DATA CENTER TO NWRDC FSU-NWRDC/CLOUD MODERNIZATION	0.00 \$	1,539,245									0.00 \$ 0.00 \$	1,539,245
INCENTIVES/PROG OF STRATEGIC EMPHASIS-UNALLOCATED	0.00 \$	-									0.00 \$	-
COMMUNITY SCHOOL GRANT PROGRAM	0.00 \$	_									0.00 \$	-
NURSING EDUCATION	0.00 \$	-									0.00 \$	-
ALZHEIMER'S RESEARCH USING NEURO EXABLATE	0.00 \$	-									0.00 \$	-
JOHNSON SCHOLARSHIPS - BOARD FOUNDATION	0.00 \$	277,500									0.00 \$	277,500
MOFFITT CANCER CENTER	0.00 \$	7,810,146									0.00 \$	7,810,146
INSTITUTE FOR HUMAN AND MACHINE COGNITION FIXED CAPITAL OUTLAY-UF/IFAS	0.00 \$	4,039,184									0.00 \$	4,039,184
UF - INSTITUTE OF FOOD AND AGRICULTURAL SCIENCES	1,864.33 \$	- 188,625,683									1,864.33 \$	188,625,683
UF HEALTH SCIENCE CENTER	1,143.61 \$	158,323,558							0.00	\$ 417.199.722	1,143.61 \$	575,523,280
FSU MEDICAL SCHOOL	203.00 \$	51,471,089							0.00		203.00 \$	59,177,573
USF MEDICAL CENTER	923.32 \$	169,746,652							0.00	\$ 305,298,372	923.32 \$	475,045,024
UCF MEDICAL SCHOOL	262.29 \$	51,226,375							0.00		262.29 \$	63,807,393
FIU MEDICAL SCHOOL	318.07 \$	49,366,439							0.00	,,	318.07 \$	53,868,045
FAU MEDICAL SCHOOL	193.98 \$	26,033,031							0.00	\$5,481,727	193.98 \$	30,534,637
STATE UNIVERSITY SYSTEM *Includes \$472,156,279 from prior year's appropriations	34,826.07 \$	5,433,677,059	6,929.99 \$	3,687,967,270	8,554.33 \$	1,911,735,533	1,749.59 \$	3,031,782,876	0.00	\$ 747,287,202	53,227.58 \$	14,816,951,546
	EDUCATION A	NID CENIERAL	CONTRACTOR	CRANITS		TEDDDICEC	LOCALE	UNIDC	DDACTICI	DIANC	CIRAL	DV
	EDUCATION A POSITIONS	ND GENERAL DOLLARS	CONTRACTS & POSITIONS	GRANTS DOLLARS	AUXILIARY EI POSITIONS	NTERPRISES DOLLARS	LOCAL F POSITIONS	UNDS DOLLARS	PRACTICE POSITIONS	E PLANS DOLLARS	SUMM/ POSITIONS	ARY DOLLARS
ESTIMATED EXPENDITURES 2023-2024	POSITIONS	DOLLARS	POSITIONS	DOLLARS	POSITIONS	DOLLARS	POSITIONS	DOLLARS			POSITIONS	DOLLARS
UNIVERSITY OF FLORIDA	POSITIONS 5,590.02 \$	DOLLARS 1,095,452,972	POSITIONS 6,232.96 \$	DOLLARS 1,941,057,897	POSITIONS 1,733.00 \$	DOLLARS 465,957,033	POSITIONS 	DOLLARS 740,221,574			POSITIONS 13,766.56 \$	DOLLARS 4,242,689,476
UNIVERSITY OF FLORIDA FLORIDA STATE UNIVERSITY	POSITIONS 5,590.02 \$ 4,420.36 \$	DOLLARS 1,095,452,972 879,158,934	POSITIONS 6,232.96 \$ 1,048.50 \$	DOLLARS 1,941,057,897 354,946,950	POSITIONS 1,733.00 \$ 1,429.95 \$	DOLLARS 465,957,033 456,525,416	POSITIONS 210.58 \$ 322.38 \$	DOLLARS 740,221,574 369,332,902			POSITIONS 13,766.56 \$ 7,221.19 \$	DOLLARS 4,242,689,476 2,059,964,202
UNIVERSITY OF FLORIDA FLORIDA STATE UNIVERSITY FLORIDA A&M UNIVERSITY	POSITIONS 5,590.02 \$ 4,420.36 \$ 1,530.29 \$	DOLLARS 1,095,452,972 879,158,934 218,582,992	POSITIONS 6,232.96 \$ 1,048.50 \$ 547.76 \$	DOLLARS 1,941,057,897 354,946,950 84,972,838	POSITIONS 1,733.00 \$ 1,429.95 \$ 165.61 \$	DOLLARS 465,957,033 456,525,416 60,163,058	POSITIONS 210.58 \$ 322.38 \$ 63.59 \$	DOLLARS 740,221,574 369,332,902 67,566,123			POSITIONS 	DOLLARS 4,242,689,476 2,059,964,202 431,285,011
UNIVERSITY OF FLORIDA FLORIDA STATE UNIVERSITY	POSITIONS 5,590.02 \$ 4,420.36 \$ 1,530.29 \$ 3,639.67 \$	DOLLARS 1,095,452,972 879,158,934	POSITIONS 6,232.96 \$ 1,048.50 \$	DOLLARS 1,941,057,897 354,946,950 84,972,838 526,515,910	POSITIONS 1,733.00 \$ 1,429.95 \$	DOLLARS 465,957,033 456,525,416	POSITIONS 210.58 \$ 322.38 \$	DOLLARS 740,221,574 369,332,902 67,566,123 503,652,203			POSITIONS 13,766.56 \$ 7,221.19 \$	DOLLARS 4,242,689,476 2,059,964,202
UNIVERSITY OF FLORIDA FLORIDA STATE UNIVERSITY FLORIDA A&M UNIVERSITY UNIVERSITY OF SOUTH FLORIDA	POSITIONS 5,590.02 \$ 4,420.36 \$ 1,530.29 \$	DOLLARS 1,095,452,972 879,158,934 218,582,992 690,953,041	POSITIONS 6,232.96 \$ 1,048.50 \$ 547.76 \$ 2,151.13 \$	DOLLARS 1,941,057,897 354,946,950 84,972,838 526,515,910 96,461,666	POSITIONS 1,733.00 \$ 1,429.95 \$ 165.61 \$ 959.11 \$	DOLLARS 465,957,033 456,525,416 60,163,058 300,075,353	POSITIONS 210.58 \$ 322.38 \$ 63.59 \$ 269.25 \$	DOLLARS 740,221,574 369,332,902 67,566,123 503,652,203 258,230,280			POSITIONS 13,766.56 \$ 7,221.19 \$ 2,307.25 \$ 7,019.16 \$	DOLLARS 4,242,689,476 2,059,964,202 431,285,011 2,021,196,507
UNIVERSITY OF FLORIDA FLORIDA STATE UNIVERSITY FLORIDA A&M UNIVERSITY UNIVERSITY OF SOUTH FLORIDA FLORIDA ATLANTIC UNIVERSITY UNIVERSITY OF WEST FLORIDA UNIVERSITY OF CENTRAL FLORIDA	POSITIONS 5,590.02 \$ 4,420.36 \$ 1,630.29 \$ 3,639.67 \$ 2,656.18 \$ 1,038.68 \$ 4,721.79 \$	DOLLARS 1,095,452,972 879,158,934 218,582,992 690,953,041 385,548,159 177,344,157 724,492,296	POSITIONS 	DOLLARS 1,941,057,897 354,946,950 84,972,838 526,515,910 96,461,666 27,658,924 238,611,108	POSITIONS 1,733.00 \$ 1,429.95 \$ 165.61 \$ 959.11 \$ 697.49 \$ 162.05 \$ 1,614.78 \$	DOLLARS 465,957,033 456,525,416 60,163,058 300,075,353 167,304,676 39,568,141 292,912,064	POSITIONS 210.58 \$ 322.38 \$ 63.59 \$ 269.25 \$ 167.33 \$ 60.03 \$ 157.00 \$	DOLLARS 740,221,574 369,332,902 67,566,123 503,652,203 258,230,280 95,932,144 670,310,132			POSITIONS 13,766.56 \$ 7,221.19 \$ 2,307.25 \$ 7,019.16 \$ 3,918.18 \$ 1,371.08 \$ 7,146.77 \$	DOLLARS 4,242,689,476 2,059,964,202 431,285,011 2,021,196,507 907,544,781 340,503,366 1,926,325,600
UNIVERSITY OF FLORIDA FLORIDA ATATE UNIVERSITY FLORIDA A&M UNIVERSITY UNIVERSITY OF SOUTH FLORIDA FLORIDA ATLANTIC UNIVERSITY UNIVERSITY OF WEST FLORIDA UNIVERSITY OF CENTRAL FLORIDA FLORIDA INTERNATIONAL UNIVERSITY	POSITIONS 5,590.02 \$ 4,420.36 \$ 1,530.29 \$ 3,639.67 \$ 2,656.18 \$ 1,038.68 \$ 4,721.79 \$ 4,027.88 \$	DOLLARS 1,095,452,972 879,158,934 218,582,992 690,953,041 385,548,159 177,344,157 724,492,296 634,149,402	POSITIONS 	DOLLARS 1,941,057,897 354,946,950 84,972,838 526,515,910 96,461,666 27,658,924 238,611,108 226,180,239	POSITIONS 1,733.00 \$ 1,429.95 \$ 1,65.61 \$ 959.11 \$ 697.49 \$ 1,614.78 \$ 1,614.78 \$ 1,212.03 \$	DOLLARS 465,957,033 456,525,416 60,163,058 300,075,353 167,304,676 39,568,141 292,912,064 282,699,041	POSITIONS 210.58 \$ 322.38 \$ 63.59 \$ 269.25 \$ 167.33 \$ 60.03 \$ 157.00 \$ 282.08 \$	DOLLARS 740,221,574 369,332,902 67,566,123 503,652,203 258,230,280 95,932,144 670,310,132 311,374,468			POSITIONS 13,766.56 \$ 7,221.19 \$ 2,307.25 \$ 7,019.16 \$ 3,918.18 \$ 1,371.08 \$ 7,146.77 \$ 6,892.57 \$	DOLLARS 4,242,689,476 2,059,964,202 431,285,011 2,021,196,507 907,544,781 340,503,366 1,926,325,600 1,454,403,150
UNIVERSITY OF FLORIDA FLORIDA STATE UNIVERSITY FLORIDA A&M UNIVERSITY UNIVERSITY OF SOUTH FLORIDA FLORIDA ATLANTIC UNIVERSITY UNIVERSITY OF CENTRAL FLORIDA FLORIDA INTERNATIONAL UNIVERSITY UNIVERSITY OF NORTH FLORIDA	POSITIONS 5,590.02 \$ 4,420.36 \$ 1,530.29 \$ 3,639.67 \$ 2,656.18 \$ 1,038.68 \$ 4,721.79 \$ 4,027.88 \$ 1,472.77 \$	DOLLARS 1,095,452,972 879,158,934 218,582,992 600,953,041 385,548,159 177,344,157 724,492,296 634,149,402 245,799,263	POSITIONS 	DOLLARS 1,941,057,897 354,946,950 84,972,838 526,515,910 96,461,666 27,658,924 238,611,108 226,180,239 10,089,637	POSITIONS 1,733.00 \$ 1,429.95 \$ 165.61 \$ 959.11 \$ 697.49 \$ 1,620.5 \$ 1,614.78 \$ 1,212.03 \$ 353.47 \$	DOLLARS 465,957,033 456,525,416 60,163,058 300,075,353 167,304,676 39,568,141 292,912,064 282,699,041 70,029,551	POSITIONS 210.58 \$ 322.38 \$ 63.59 \$ 269.25 \$ 167.33 \$ 60.03 \$ 157.00 \$ 282.08 \$ 133.78 \$	DOLLARS 740,221,574 369,332,902 67,566,123 503,652,203 258,230,280 95,932,144 670,310,132 311,374,468 64,661,174			POSITIONS 	DOLLARS 4,242,689,476 2,059,964,202 431,285,011 2,021,196,507 907,544,781 340,503,366 1,926,325,600 1,454,403,150 390,579,625
UNIVERSITY OF FLORIDA FLORIDA STATE UNIVERSITY FLORIDA A&M UNIVERSITY UNIVERSITY OF SOUTH FLORIDA FLORIDA ATLANTIC UNIVERSITY UNIVERSITY OF WEST FLORIDA UNIVERSITY OF CENTRAL FLORIDA FLORIDA INTERNATIONAL UNIVERSITY UNIVERSITY OF NORTH FLORIDA FLORIDA GULF COAST UNIVERSITY	POSITIONS 	DOLLARS 1,095,452,972 879,158,934 218,582,992 600,953,041 385,548,159 177,344,157 724,492,296 634,149,402 245,799,263 229,396,717	POSITIONS 	DOLLARS 1,941,057,897 354,946,950 84,972,838 526,515,910 96,461,666 27,658,924 238,611,108 226,180,239 10,089,637 26,491,666	POSITIONS 1,733.00 \$ 1,429.95 \$ 165.61 \$ 959.11 \$ 697.49 \$ 1,6205 \$ 1,614.78 \$ 1,212.03 \$ 353.47 \$ 150.01 \$	DOLLARS 465,957,033 456,525,416 60,163,058 300,075,353 167,304,676 39,568,141 292,912,064 282,699,041 70,029,551 31,722,856	POSITIONS 210.58 \$ 322.38 \$ 63.59 \$ 269.25 \$ 167.33 \$ 60.03 \$ 157.00 \$ 282.08 \$ 133.78 \$ 83.32 \$	DOLLARS 740,221,574 369,332,902 67,566,123 503,652,203 258,230,280 95,932,144 670,310,132 311,374,468 64,661,174 56,774,355			POSITIONS 	DOLLARS 4,242,689,476 2,059,964,202 431,285,011 2,021,196,507 907,544,781 340,503,366 1,926,325,600 1,454,403,150 390,579,625 344,385,594
UNIVERSITY OF FLORIDA FLORIDA STATE UNIVERSITY FLORIDA A&M UNIVERSITY UNIVERSITY OF SOUTH FLORIDA FLORIDA ATLANTIC UNIVERSITY UNIVERSITY OF CENTRAL FLORIDA FLORIDA INTERNATIONAL UNIVERSITY UNIVERSITY OF NORTH FLORIDA	POSITIONS 5,590.02 \$ 4,420.36 \$ 1,530.29 \$ 3,639.67 \$ 2,656.18 \$ 1,038.68 \$ 4,721.79 \$ 4,027.88 \$ 1,472.77 \$	DOLLARS 1,095,452,972 879,158,934 218,582,992 600,953,041 385,548,159 177,344,157 724,492,296 634,149,402 245,799,263	POSITIONS 	DOLLARS 1,941,057,897 354,946,950 84,972,838 526,515,910 96,441,666 27,658,924 238,611,108 226,180,239 10,089,637 26,491,666 4,644,079	POSITIONS 1,733.00 \$ 1,429.95 \$ 165.61 \$ 959.11 \$ 697.49 \$ 1,620.5 \$ 1,614.78 \$ 1,212.03 \$ 353.47 \$	DOLLARS 465,957,033 456,525,416 60,163,058 300,075,353 167,304,676 39,568,141 292,912,064 282,699,041 70,029,551	POSITIONS 210.58 \$ 322.38 \$ 63.59 \$ 269.25 \$ 167.33 \$ 60.03 \$ 157.00 \$ 282.08 \$ 133.78 \$	DOLLARS 740,221,574 369,332,902 67,566,123 503,652,203 258,230,280 95,932,144 670,310,132 311,374,468 64,661,174 56,774,355 6,212,063			POSITIONS 	DOLLARS 4,242,689,476 2,059,964,202 431,285,011 2,021,196,507 907,544,781 340,503,366 1,926,325,600 1,454,403,150 390,579,625
UNIVERSITY OF FLORIDA FLORIDA STATE UNIVERSITY FLORIDA A&M UNIVERSITY UNIVERSITY OF SOUTH FLORIDA FLORIDA ATLANTIC UNIVERSITY UNIVERSITY OF WEST FLORIDA UNIVERSITY OF CENTRAL FLORIDA FLORIDA INTERNATIONAL UNIVERSITY UNIVERSITY OF NORTH FLORIDA FLORIDA GULF COAST UNIVERSITY NEW COLLEGE OF FLORIDA FLORIDA POLYTECHNIC UNIVERSITY FAMU - FSU COLLEGE OF ENGINEERING	POSITIONS 5,590.02 \$ 4,420.36 \$ 1,530.29 \$ 3,639.67 \$ 2,656.18 \$ 1,038.68 \$ 4,721.79 \$ 4,027.88 \$ 1,447.27 \$ 1,100.73 \$ 294.75 \$	DOLLARS 1,095,452,972 879,158,934 218,582,992 690,953,041 385,548,159 177,344,157 724,492,296 634,149,402 245,799,263 229,396,717 70,555,384	POSITIONS 	DOLLARS 1,941,057,897 354,946,950 84,972,838 526,515,910 96,441,666 27,658,924 238,611,108 226,180,239 10,089,637 26,491,666 4,644,079	POSITIONS 1,733.00 \$ 1,429.95 \$ 1,6561 \$ 959.11 \$ 697.49 \$ 1,614.78 \$ 1,212.03 \$ 1,212.03 \$ 3,53.47 \$ 150.01 \$ 19.13 \$	DOLLARS 465,957,033 456,525,416 60,163,058 300,075,353 167,304,676 39,568,141 292,912,064 282,699,041 70,029,551 31,722,856 6,514,615	POSITIONS 210.58 \$ 322.38 \$ 63.59 \$ 269.25 \$ 167.33 \$ 60.03 \$ 157.00 \$ 282.08 \$ 133.78 \$ 83.32 \$ 6.90 \$	DOLLARS 740,221,574 369,332,902 67,566,123 503,652,203 258,230,280 95,932,144 670,310,132 311,374,468 64,661,174 56,774,355 6,212,063			POSITIONS 	DOLLARS 4,242,689,476 2,059,964,202 431,285,011 2,021,196,507 907,544,781 340,503,366 1,926,325,600 1,454,403,150 390,579,625 344,385,594 87,926,141
UNIVERSITY OF FLORIDA FLORIDA STATE UNIVERSITY FLORIDA A&M UNIVERSITY UNIVERSITY OF SOUTH FLORIDA FLORIDA AML UNIVERSITY UNIVERSITY OF CENTRAL FLORIDA UNIVERSITY OF CENTRAL FLORIDA FLORIDA INTERNATIONAL UNIVERSITY UNIVERSITY OF NORTH FLORIDA FLORIDA FLORIDA COAST UNIVERSITY NEW COLLEGE OF FLORIDA FLORIDA POLYTECHNIC UNIVERSITY FAMU - FSU COLLEGE OF ENGINEERING FL. POSTSECONDARY COMPREHENSIVE TRANSITION PROG.	POSITIONS 5,590.02 \$ 4,420.36 \$ 1,530.29 \$ 3,639.67 \$ 2,656.18 \$ 1,038.68 \$ 4,027.87 \$ 4,027.88 \$ 1,447.28 \$ 1,490.73 \$ 294.75 \$ 209.17 \$ 58.74 \$ 0.00 \$	DOLLARS 1,095,452,972 870,158,934 218,582,992 690,953,041 385,548,159 177,344,157 724,492,296 634,149,402 245,799,263 229,396,717 70,555,384 71,514,678 21,277,966 8,984,565	POSITIONS 	DOLLARS 1,941,057,897 354,946,950 84,972,838 526,515,910 96,441,666 27,658,924 238,611,108 226,180,239 10,089,637 26,491,666 4,644,079	POSITIONS 1,733.00 \$ 1,429.95 \$ 1,6561 \$ 959.11 \$ 697.49 \$ 1,614.78 \$ 1,212.03 \$ 1,212.03 \$ 3,53.47 \$ 150.01 \$ 19.13 \$	DOLLARS 465,957,033 456,525,416 60,163,058 300,075,353 167,304,676 39,568,141 292,912,064 282,699,041 70,029,551 31,722,856 6,514,615	POSITIONS 210.58 \$ 322.38 \$ 63.59 \$ 269.25 \$ 167.33 \$ 60.03 \$ 157.00 \$ 282.08 \$ 133.78 \$ 83.32 \$ 6.90 \$	DOLLARS 740,221,574 369,332,902 67,566,123 503,652,203 258,230,280 95,932,144 670,310,132 311,374,468 64,661,174 56,774,355 6,212,063			POSITIONS 113,766.56 \$ 7,221.19 \$ 2,307.25 \$ 7,019.16 \$ 3,918.18 \$ 1,371.08 \$ 7,146.77 \$ 6,892.57 \$ 1,967.21 \$ 1,496.93 \$ 344.41 \$ 244.91 \$ 58.74 \$ 0,00 \$	DOLLARS 4,242,689,476 2,059,964,202 431,285,011 2,021,196,507 907,544,781 340,503,366 1,926,325,600 1,454,403,150 390,579,625 344,385,594 87,926,141 97,024,176 21,277,966 8,894,565
UNIVERSITY OF FLORIDA FLORIDA STATE UNIVERSITY FLORIDA A&M UNIVERSITY UNIVERSITY OF SOUTH FLORIDA FLORIDA ATLANTIC UNIVERSITY UNIVERSITY OF VEST FLORIDA UNIVERSITY OF CENTRAL FLORIDA FLORIDA INTERNATIONAL UNIVERSITY UNIVERSITY OF NORTH FLORIDA FLORIDA GULF COAST UNIVERSITY NEW COLLEGE OF FLORIDA FLORIDA POLYTECHNIC UNIVERSITY FAMU - FSU COLLEGE OF ENGINEERING FL. POSTSECONDARY COMPREHENSIVE TRANSITION PROG. USF-CYBERSECURITY RESILENCY	POSITIONS 4,420.36 \$ 1,530.29 \$ 4,420.36 \$ 1,530.29 \$ 2,656.18 \$ 1,038.68 \$ 4,721.79 \$ 4,027.88 \$ 1,472.78 \$ 1,472.7	DOLLARS 1,095,452,972 879,158,934 218,582,992 690,953,041 385,548,159 177,344,157 724,492,296 634,149,402 245,799,263 229,396,717 70,555,384 71,514,678 21,277,966 8,984,565 10,500,000	POSITIONS 	DOLLARS 1,941,057,897 354,946,950 84,972,838 526,515,910 96,441,666 27,658,924 238,611,108 226,180,239 10,089,637 26,491,666 4,644,079	POSITIONS 1,733.00 \$ 1,429.95 \$ 1,6561 \$ 959.11 \$ 697.49 \$ 1,614.78 \$ 1,212.03 \$ 1,212.03 \$ 3,53.47 \$ 150.01 \$ 19.13 \$	DOLLARS 465,957,033 456,525,416 60,163,058 300,075,353 167,304,676 39,568,141 292,912,064 282,699,041 70,029,551 31,722,856 6,514,615	POSITIONS 210.58 \$ 322.38 \$ 63.59 \$ 269.25 \$ 167.33 \$ 60.03 \$ 157.00 \$ 282.08 \$ 133.78 \$ 83.32 \$ 6.90 \$	DOLLARS 740,221,574 369,332,902 67,566,123 503,652,203 258,230,280 95,932,144 670,310,132 311,374,468 64,661,174 56,774,355 6,212,063			POSITIONS 13,766.56 \$ 7,221.19 \$ 2,307.25 \$ 3,918.18 \$ 1,371.08 \$ 7,146.77 \$ 6,892.57 \$ 1,987.21 \$ 1,946.93 \$ 344.41 \$ 294.91 \$ 58,74 \$ 0.00 \$ \$ \$ 0.00 \$ \$ \$ 0.00 \$ \$ \$ 0.00 \$ \$ \$ 0.00 \$ \$ \$ 0.00 \$ \$ \$ \$ \$ \$ \$ \$ \$ \$ \$ \$ \$ \$	DOLLARS 4,242,689,476 2,059,964,202 431,285,011 2,021,196,507 907,544,781 340,503,266 1,252,5600 1,454,4403,150 390,579,625 344,385,554 87,925,141 97,024,176 21,277,966 8,984,565 10,500,000
UNIVERSITY OF FLORIDA FLORIDA STATE UNIVERSITY FLORIDA A&M UNIVERSITY UNIVERSITY OF SOUTH FLORIDA FLORIDA ATLANTIC UNIVERSITY UNIVERSITY OF WEST FLORIDA FLORIDA ATLANTIC UNIVERSITY UNIVERSITY OF NORTH FLORIDA FLORIDA INTERNATIONAL UNIVERSITY UNIVERSITY OF NORTH FLORIDA FLORIDA FLORIDA COMPRESITY NEW COLLEGE OF FLORIDA FLORIDA POLYTECHNIC UNIVERSITY FAMU - PSU COLLEGE OF FLORIDA FLORIDA POSTSECONDARY ACADEMIC LIBRARY NETWORK	POSITIONS 5590.02 \$ 4,420.36 \$ 1,530.29 \$ 3,639.67 \$ 2,656.18 \$ 1,038.68 \$ 4,721.79 \$ 4,027.88 \$ 1,447.27 \$ 1,472.77 \$ 294.75 \$ 294.75 \$ 294.75 \$ 294.75 \$ 0.00 \$ 19.71 \$ 0.00	DOLLARS 1,095,452,972 879,158,934 218,582,992 690,953,041 385,548,159 177,344,157 724,492,296 634,149,402 245,799,263 229,396,717 70,555,384 71,514,678 21,277,966 8,984,565 10,500,000 13,521,847,00	POSITIONS 	DOLLARS 1,941,057,897 354,946,950 84,972,838 526,515,910 96,441,666 27,658,924 238,611,108 226,180,239 10,089,637 26,491,666 4,644,079	POSITIONS 1,733.00 \$ 1,429.95 \$ 1,6561 \$ 959.11 \$ 697.49 \$ 1,614.78 \$ 1,212.03 \$ 1,212.03 \$ 3,53.47 \$ 150.01 \$ 19.13 \$	DOLLARS 465,957,033 456,525,416 60,163,058 300,075,353 167,304,676 39,568,141 292,912,064 282,699,041 70,029,551 31,722,856 6,514,615	POSITIONS 210.58 \$ 322.38 \$ 63.59 \$ 269.25 \$ 167.33 \$ 60.03 \$ 157.00 \$ 282.08 \$ 133.78 \$ 83.32 \$ 6.90 \$	DOLLARS 740,221,574 369,332,902 67,566,123 503,652,203 258,230,280 95,932,144 670,310,132 311,374,468 64,661,174 56,774,355 6,212,063			POSITIONS 113,766.56 \$ 7,221.19 \$ 2,307.25 \$ 7,019.16 \$ 3,918.18 \$ 1,371.08 \$ 7,146.77 \$ 6,892.57 \$ 1,967.21 \$ 1,496.93 \$ 344.41 \$ 244.91 \$ 58.74 \$ 0,00 \$	DOLLARS 4,242,689,476 2,059,964,202 431,285,011 2,021,196,507 907,544,781 340,503,860 1,454,403,150 390,579,625 344,385,594 87,926,141 97,024,176 2,1277,966 8,984,565 2,1277,966 1,5221,847,00
UNIVERSITY OF FLORIDA FLORIDA STATE UNIVERSITY FLORIDA A&M UNIVERSITY UNIVERSITY OF SOUTH FLORIDA FLORIDA ATLANTIC UNIVERSITY UNIVERSITY OF VEST FLORIDA UNIVERSITY OF CENTRAL FLORIDA FLORIDA INTERNATIONAL UNIVERSITY UNIVERSITY OF NORTH FLORIDA FLORIDA GULF COAST UNIVERSITY NEW COLLEGE OF FLORIDA FLORIDA POLYTECHNIC UNIVERSITY FAMU - FSU COLLEGE OF ENGINEERING FLORIDA POLYTECHNIC UNIVERSITY FAMU - FSU COLLEGE OF FLORINA FLORIDA POLYTECHNIC UNIVERSITY FAMU - FSU COLLEGE OF ENGINEERING FL POSTSECONDARY COMPREHENSIVE TRANSITION PROG. USF-CYBERSECURITY RESILIENCY FLORIDA POSTSECONDARY ACADEMIC LIBRARY NETWORK NWRDC-CLOUD MODERNIZATION	POSITIONS 5,590.02 \$ 4,420.36 \$ 1,530.29 \$ 3,639.67 \$ 2,656.18 \$ 1,038.68 \$ 4,027.88 \$ 4,027.88 \$ 4,027.88 \$ 1,447.27 \$ 1,190.73 \$ 294.75 \$ 294.75 \$ 279.11 \$ 58.74 \$ 0.00 \$ 19.71 \$ 0.00 \$ 19.71 \$ 0.00	DOLLARS 1,095,452,972 879,158,934 218,582,992 690,953,041 385,548,159 177,344,157 724,492,296 634,149,402 245,799,263 229,396,717 70,555,384 21,277,966 8,984,565 10,500,000 13,521,847,00 15,500,000,00	POSITIONS 	DOLLARS 1,941,057,897 354,946,950 84,972,838 526,515,910 96,441,666 27,658,924 238,611,108 226,180,239 10,089,637 26,491,666 4,644,079	POSITIONS 1,733.00 \$ 1,429.95 \$ 1,6561 \$ 959.11 \$ 697.49 \$ 1,614.78 \$ 1,212.03 \$ 1,212.03 \$ 3,53.47 \$ 150.01 \$ 19.13 \$	DOLLARS 465,957,033 456,525,416 60,163,058 300,075,353 167,304,676 39,568,141 292,912,064 282,699,041 70,029,551 31,722,856 6,514,615	POSITIONS 210.58 \$ 322.38 \$ 63.59 \$ 269.25 \$ 167.33 \$ 60.03 \$ 157.00 \$ 282.08 \$ 133.78 \$ 83.32 \$ 6.90 \$	DOLLARS 740,221,574 369,332,902 67,566,123 503,652,203 258,230,280 95,932,144 670,310,132 311,374,468 64,661,174 56,774,355 6,212,063			POSITIONS 13,766.56 \$ 7,221.19 \$ 2,307.25 \$ 3,918.18 \$ 1,371.08 \$ 7,146.77 \$ 6,892.57 \$ 1,987.21 \$ 1,946.93 \$ 344.41 \$ 294.91 \$ 58,74 \$ 0.00 \$ \$ \$ 0.00 \$ \$ \$ 0.00 \$ \$ \$ 0.00 \$ \$ \$ 0.00 \$ \$ \$ 0.00 \$ \$ \$ \$ \$ \$ \$ \$ \$ \$ \$ \$ \$ \$	DOLLARS 4,242,689,476 2,059,964,202 431,285,011 2,021,196,507 907,544,781 340,503,366 1,926,325,600 1,454,403,150 390,579,625 344,385,594 87,926,141 87,926,141 87,926,141 15,000,000 15,500,0000,000
UNIVERSITY OF FLORIDA FLORIDA STATE UNIVERSITY FLORIDA A&M UNIVERSITY UNIVERSITY OF SOUTH FLORIDA FLORIDA ATLANTIC UNIVERSITY UNIVERSITY OF WEST FLORIDA UNIVERSITY OF CENTRAL FLORIDA FLORIDA INTERNATIONAL UNIVERSITY UNIVERSITY OF NORTH FLORIDA FLORIDA GULF COAST UNIVERSITY NEW COLLEGE OF FLORIDA FLORIDA POLYTECHNIC UNIVERSITY NEW COLLEGE OF FLORIDA FLORIDA POLYTECHNIC UNIVERSITY FAMU - PSU COLLEGE OF ENGINEERING FL. POSTSECONDARY COMPREHENSIVE TRANSITION PROG. USF-CYBERSECURITY PESILIENCY FLORIDA POSTSECONDARY ACADEMIC LIBRARY NETWORK NWRDC-CLOUD MODERNIZATION INCENTIVES FOR PROGRAMS OF STRATEGIC EMPHASIS	POSITIONS 5590.02 \$ 4,420.36 \$ 1,530.29 \$ 3,639.67 \$ 2,656.18 \$ 1,038.68 \$ 4,721.79 \$ 4,027.88 \$ 1,447.27 \$ 1,472.77 \$ 294.75 \$ 294.75 \$ 294.75 \$ 294.75 \$ 0.00 \$ 19.71 \$ 0.00	DOLLARS 1,095,452,972 879,158,934 218,582,992 690,953,041 385,548,159 177,344,157 724,492,296 634,149,402 245,799,263 229,396,717 70,555,384 71,514,678 21,277,966 8,984,565 10,500,000 13,521,847,00	POSITIONS 	DOLLARS 1,941,057,897 354,946,950 84,972,838 526,515,910 96,441,666 27,658,924 238,611,108 226,180,239 10,089,637 26,491,666 4,644,079	POSITIONS 1,733.00 \$ 1,429.95 \$ 1,6561 \$ 959.11 \$ 697.49 \$ 1,614.78 \$ 1,212.03 \$ 1,212.03 \$ 3,53.47 \$ 150.01 \$ 19.13 \$	DOLLARS 465,957,033 456,525,416 60,163,058 300,075,353 167,304,676 39,568,141 292,912,064 282,699,041 70,029,551 31,722,856 6,514,615	POSITIONS 210.58 \$ 322.38 \$ 63.59 \$ 269.25 \$ 167.33 \$ 60.03 \$ 157.00 \$ 282.08 \$ 133.78 \$ 83.32 \$ 6.90 \$	DOLLARS 740,221,574 369,332,902 67,566,123 503,652,203 258,230,280 95,932,144 670,310,132 311,374,468 64,661,174 56,774,355 6,212,063			POSITIONS 13,766.56 \$ 7,221.19 \$ 2,307.25 \$ 3,918.18 \$ 1,371.08 \$ 7,146.77 \$ 6,892.57 \$ 1,987.21 \$ 1,946.93 \$ 344.41 \$ 294.91 \$ 58,74 \$ 0.00 \$ \$ \$ 0.00 \$ \$ \$ 0.00 \$ \$ \$ 0.00 \$ \$ \$ 0.00 \$ \$ \$ 0.00 \$ \$ \$ \$ \$ \$ \$ \$ \$ \$ \$ \$ \$ \$	DOLLARS 4,242,689,476 2,059,964,202 431,285,011 2,021,196,507 907,544,781 340,503,860 1,454,403,150 390,579,625 344,385,594 87,926,141 97,024,176 2,1277,966 8,984,565 2,1277,966 1,5221,847,00
UNIVERSITY OF FLORIDA FLORIDA STATE UNIVERSITY FLORIDA A&M UNIVERSITY UNIVERSITY OF SOUTH FLORIDA FLORIDA AMAMUNIVERSITY UNIVERSITY OF WEST FLORIDA UNIVERSITY OF CENTRAL FLORIDA FLORIDA INTERNATIONAL UNIVERSITY UNIVERSITY OF NORTH FLORIDA FLORIDA GULF COAST UNIVERSITY NEW COLLEGE OF FLORIDA FLORIDA POLYTECHNIC UNIVERSITY FAMU - FSU COLLEGE OF ENGINEERING FLORIDA POLYTECHNIC UNIVERSITY FAMU - FSU COLLEGE OF ENGINEERING FLORIDESCONDARY COMPREHENSIVE TRANSITION PROG. USF-CYBERSECURITY RESILIENCY FLORIDA POSTSECONDARY ACADEMIC LIBRARY NETWORK NWRDC-CLOUD MODERNIZATION	POSITIONS 5,590.02 \$ 4,420.36 \$ 1,530.29 \$ 2,656.18 \$ 1,038.68 \$ 4,727.8 \$ 4,027.88 \$ 1,447.27 \$ 1,190.73 \$ 294.75 \$ 279.11 \$ 58.74 \$ 0.00 \$ 19.71 \$ 0.00 0.00	DOLLARS 1,095,452,972 879,158,934 218,582,992 690,953,041 385,548,159 177,344,157 172,449,2296 634,149,402 245,799,263 229,396,717 70,555,384 21,277,966 8,984,565 10,500,000 13,521,847,00 15,000,000,00 38,485,298,00	POSITIONS 	DOLLARS 1,941,057,897 354,946,950 84,972,838 526,515,910 96,441,666 27,658,924 238,611,108 226,180,239 10,089,637 26,491,666 4,644,079	POSITIONS 1,733.00 \$ 1,429.95 \$ 1,6561 \$ 959.11 \$ 697.49 \$ 1,614.78 \$ 1,212.03 \$ 1,212.03 \$ 3,53.47 \$ 150.01 \$ 19.13 \$	DOLLARS 465,957,033 456,525,416 60,163,058 300,075,353 167,304,676 39,568,141 292,912,064 282,699,041 70,029,551 31,722,856 6,514,615	POSITIONS 210.58 \$ 322.38 \$ 63.59 \$ 269.25 \$ 167.33 \$ 60.03 \$ 157.00 \$ 282.08 \$ 133.78 \$ 83.32 \$ 6.90 \$	DOLLARS 740,221,574 369,332,902 67,566,123 503,652,203 258,230,280 95,932,144 670,310,132 311,374,468 64,661,174 56,774,355 6,212,063			POSITIONS 13,766.56 \$ 7,221.19 \$ 2,307.25 \$ 3,918.18 \$ 1,371.08 \$ 7,146.77 \$ 6,892.57 \$ 1,987.21 \$ 1,946.93 \$ 344.41 \$ 294.91 \$ 58,74 \$ 0.00 \$ \$ \$	DOLLARS 4,242,689,476 2,059,964,202 431,285,011 2,021,196,507 907,544,781 340,503,366 1,926,325,600 1,454,403,150 390,579,625 344,385,594 87,926,141 87,926,141 87,926,141 15,000,000 15,500,0000,000
UNIVERSITY OF FLORIDA FLORIDA STATE UNIVERSITY FLORIDA A&M UNIVERSITY UNIVERSITY OF SOUTH FLORIDA FLORIDA A&M UNIVERSITY UNIVERSITY OF SOUTH FLORIDA FLORIDA TLANTIC UNIVERSITY UNIVERSITY OF CENTRAL FLORIDA FLORIDA INTERNATIONAL UNIVERSITY UNIVERSITY OF NORTH FLORIDA FLORIDA FLORIDA TO FORTH FLORIDA FLORIDA FOLYTECHNIC UNIVERSITY NEW COLLEGE OF FLORIDA FLORIDA POLYTECHNIC UNIVERSITY FAMU - FSU COLLEGE OF FORGINEERING FL POSTSECONDARY COMPREHENSIVE TRANSITION PROG. USF-CYBERSECURITY RESILIENCY FLORIDA POSTSECONDARY ACADEMIC LIBRARY NETWORK NWRDC-CLOUD MODERNIZATION INCENTIVES FOR PROGRAMS OF STRATEGIC EMPHASIS COMMUNITY SCHOOL GRANT PROGRAM	POSITIONS 5,590.02 \$ 4,420.36 \$ 1,530.29 \$ 3,639.67 \$ 2,656.18 \$ 1,038.68 \$ 4,027.88 \$ 4,027.88 \$ 1,447.27 \$ 1,190.73 \$ 294.75 \$ 294.75 \$ 294.17 \$ 58.74 \$ 0.00 \$ 197.1 \$ 0.00 \$ 0.0	DOLLARS 1,095,452,972 870,158,934 218,582,992 690,953,041 385,548,159 177,344,157 724,492,296 634,149,402 245,799,263 229,396,717 70,555,384 71,514,678 21,277,966 8,984,565 10,500,000 13,521,847,00 15,000,000,00 38,485,298,00 13,344,402	POSITIONS 	DOLLARS 1,941,057,897 354,946,950 84,972,838 526,515,910 96,441,666 27,658,924 238,611,108 226,180,239 10,089,637 26,491,666 4,644,079	POSITIONS 1,733.00 \$ 1,429.95 \$ 1,6561 \$ 959.11 \$ 697.49 \$ 1,614.78 \$ 1,212.03 \$ 1,212.03 \$ 3,53.47 \$ 150.01 \$ 19.13 \$	DOLLARS 465,957,033 456,525,416 60,163,058 300,075,353 167,304,676 39,568,141 292,912,064 282,699,041 70,029,551 31,722,856 6,514,615	POSITIONS 210.58 \$ 322.38 \$ 63.59 \$ 269.25 \$ 167.33 \$ 60.03 \$ 157.00 \$ 282.08 \$ 133.78 \$ 83.32 \$ 6.90 \$	DOLLARS 740,221,574 369,332,902 67,566,123 503,652,203 258,230,280 95,932,144 670,310,132 311,374,468 64,661,174 56,774,355 6,212,063			POSITIONS 13,766.56 \$ 7,221.19 \$ 2,307.25 \$ 3,918.18 \$ 1,371.08 \$ 7,146.77 \$ 6,892.57 \$ 1,987.21 \$ 1,946.93 \$ 344.41 \$ 294.91 \$ 58,74 \$ 0.00 \$ \$ \$	DOLLARS 4,242,689,476 2,059,964,202 431,285,011 2,021,196,507 907,544,781 340,503,366 1,926,325,600 1,454,403,150 390,579,625 344,385,594 87,926,141 87,926,141 87,926,141 15,000,000 15,500,0000,000
UNIVERSITY OF FLORIDA FLORIDA STATE UNIVERSITY FLORIDA A&M UNIVERSITY UNIVERSITY OF SOUTH FLORIDA FLORIDA AMU UNIVERSITY UNIVERSITY OF SOUTH FLORIDA UNIVERSITY OF CENTRAL FLORIDA UNIVERSITY OF CENTRAL FLORIDA FLORIDA INTERNATIONAL UNIVERSITY UNIVERSITY OF NORTH FLORIDA FLORIDA FLORIDA TO FOR THE FLORIDA FLORIDA FOLYTECHNIC UNIVERSITY FAMU - FSU COLLEGE OF FLORIDA FLORIDA FOLYTECHNIC UNIVERSITY FAMU - FSU COLLEGE OF ENGINEERING FL. POSTSECONDARY COMPREHENSIVE TRANSITION PROG. USF-CYBERSECURITY RESILIENCY FLORIDA POSTSECONDARY COMPREHENSIVE TRANSITION PROGK NWRDC-CLOUD MODERNIZATION INCENTIVES FOR PROGRAMS OF STRATEGIC EMPHASIS COMMUNITY SCHOLO GRANT PROGRAM NURSING EDUCATION ALZHEIMER'S RESEARCH USING NEURO EXABLATE JOHNSON SCHOLARSHIFS - BOARD FOUNDATION	POSITIONS 5,590.02 \$ 4,420.36 \$ 1,530.29 \$ 3,639.67 \$ 2,656.18 \$ 1,038.68 \$ 4,027.88 \$ 4,027.88 \$ 4,027.88 \$ 1,447.27 \$ 1,190.73 \$ 294.75 \$ 294.75 \$ 2979.11 \$ 58.74 \$ 0.00 \$	DOLLARS 1,095,452,972 879,158,934 218,582,992 690,953,041 385,548,159 177,344,157 724,492,296 634,149,402 245,799,263 229,396,717 70,555,384 21,277,966 8,984,565 10,500,000 13,521,847,00 15,600,000 13,444,902 6,000,000 345,000	POSITIONS 	DOLLARS 1,941,057,897 354,946,950 84,972,838 526,515,910 96,441,666 27,658,924 238,611,108 226,180,239 10,089,637 26,491,666 4,644,079	POSITIONS 1,733.00 \$ 1,429.95 \$ 1,6561 \$ 959.11 \$ 697.49 \$ 1,614.78 \$ 1,212.03 \$ 1,212.03 \$ 3,53.47 \$ 150.01 \$ 19.13 \$	DOLLARS 465,957,033 456,525,416 60,163,058 300,075,353 167,304,676 39,568,141 292,912,064 282,699,041 70,029,551 31,722,856 6,514,615	POSITIONS 210.58 \$ 322.38 \$ 63.59 \$ 269.25 \$ 167.33 \$ 60.03 \$ 157.00 \$ 282.08 \$ 133.78 \$ 83.32 \$ 6.90 \$	DOLLARS 740,221,574 369,332,902 67,566,123 503,652,203 258,230,280 95,932,144 670,310,132 311,374,468 64,661,174 56,774,355 6,212,063			POSITIONS 13,766.56 \$ 7,221.19 \$ 2,307.25 \$ 7,019.16 \$ 3,918.18 \$ 1,371.08 \$ 7,146.77 \$ 6,892.57 \$ 1,987.21 \$ 1,496.93 \$ 344.41 \$ 294.91 \$ 58.74 \$ 0.00 \$ 0.00 \$	DOLLARS 4,242,689,476 2,059,964,202 431,285,011 2,021,196,507 907,544,781 340,503,366 1,926,325,600 1,454,403,150 390,579,625 344,385,504 87,926,141 87,926,144 87,926,144 87,926,144 87,926,144 87,926,144 10,500,000 13,521,847,00 13,520,847,00 13,521,847,00 13,500,000,00 38,485,298,00
UNIVERSITY OF FLORIDA FLORIDA STATE UNIVERSITY FLORIDA A&M UNIVERSITY UNIVERSITY OF SOUTH FLORIDA FLORIDA ATLANTIC UNIVERSITY UNIVERSITY OF WEST FLORIDA UNIVERSITY OF CENTRAL FLORIDA FLORIDA INTERNATIONAL UNIVERSITY UNIVERSITY OF NORTH FLORIDA FLORIDA GULF COAST UNIVERSITY NEW COLLEGE OF FLORIDA FLORIDA FOLYTECHNIC UNIVERSITY NEW COLLEGE OF FLORIDA FLORIDA POLYTECHNIC UNIVERSITY FAMU - FSU COLLEGE OF ENGINEERING FL. POSTSECONDARY COMPREHENSIVE TRANSITION PROG. USF-CYBERSECURITY PESILIENCY FLORIDA POSTSECONDARY ACADEMIC LIBRARY NETWORK NWRDC-CLOUD MODERNIZATION INCENTIVES FOR PROCRAMS OF STRATEGIC EMPHASIS COMMUNITY SCHOOL GRANT PROGRAM NURSING EDUCATION ALZHEIMER'S RESEARCH USING NEURO EXABLATE JOHNSON SCHOLARSHIPS - BOARD FOUNDATION	POSITIONS 5,590.02 \$ 4,420.36 \$ 1,530.29 \$ 2,656.18 \$ 1,038.68 \$ 4,721.79 \$ 4,027.88 \$ 1,472.78 \$ 1,472.78 \$ 1,472.78 \$ 1,472.78 \$ 2,94.75 \$ 2,79.11 \$ 5,87.4 \$ 0.00 \$	DOLLARS 1,095,452,972 879,158,934 218,582,992 690,953,041 385,548,159 177,344,157 724,492,296 634,149,402 245,799,263 229,396,717 70,555,384 21,277,966 8,984,565 10,500,000 13,5021,847,00 15,500,000,00 38,485,298.00 13,444,902 6,000,000 33,3437,714	POSITIONS 	DOLLARS 1,941,057,897 354,946,950 84,972,838 526,515,910 96,441,666 27,658,924 238,611,108 226,180,239 10,089,637 26,491,666 4,644,079	POSITIONS 1,733.00 \$ 1,429.95 \$ 1,6561 \$ 959.11 \$ 697.49 \$ 1,614.78 \$ 1,212.03 \$ 1,212.03 \$ 3,53.47 \$ 150.01 \$ 19.13 \$	DOLLARS 465,957,033 456,525,416 60,163,058 300,075,353 167,304,676 39,568,141 292,912,064 282,699,041 70,029,551 31,722,856 6,514,615	POSITIONS 210.58 \$ 322.38 \$ 63.59 \$ 269.25 \$ 167.33 \$ 60.03 \$ 157.00 \$ 282.08 \$ 133.78 \$ 83.32 \$ 6.90 \$	DOLLARS 740,221,574 369,332,902 67,566,123 503,652,203 258,230,280 95,932,144 670,310,132 311,374,468 64,661,174 56,774,355 6,212,063			POSITIONS 	DOLLARS 4,242,689,776 2,059,964,202 431,285,011 2,021,196,507 907,544,781 340,503,266 1,252,5600 1,254,325,600 1,254,325,600 344,385,554 87,925,141 97,0024,176 21,277,966 8,984,565 10,500,000,00 13,521,847,00 15,000,000,00 33,848,5298,00
UNIVERSITY OF FLORIDA FLORIDA STATE UNIVERSITY FLORIDA A&M UNIVERSITY UNIVERSITY OF SOUTH FLORIDA FLORIDA A&M UNIVERSITY UNIVERSITY OF SOUTH FLORIDA FLORIDA ATLANTIC UNIVERSITY UNIVERSITY OF CENTRAL FLORIDA FLORIDA INTERNATIONAL UNIVERSITY UNIVERSITY OF NORTH FLORIDA FLORIDA FLORIDA UNIVERSITY NEW COLLEGE OF FLORIDA FLORIDA POLYTECHNIC UNIVERSITY FAMU - PSU COLLEGE OF FLORIDA FLORIDA POLYTECHNIC UNIVERSITY FAMU - PSU COLLEGE OF FLORIDA FLORIDA POLYTECHNIC UNIVERSITY FAMU - PSU COLLEGE OF FLORIDA FLORIDA POLYTECHNIC UNIVERSITY FAMU - PSO COLLEGE OF FLORIDA FLORIDA POSISECONDARY ACADEMIC LIBRARY NETWORK NWRDC-CLOUD MODERNIZATION INCENTIVES FOR PROGRAMS OF STRATEGIC EMPHASIS COMMUNITY SCHOOL GRANT PROGRAM NURSING EDUCATION ALZHEIMER'S RESEARCH USING NEURO EXABLATE JOHNSON SCHOLARSHIPS - BOARD FOUNDATION MOFFIT CANCER CENTER INSTITUTE FOR HUMAN AND MACHINE COGNITION	POSITIONS 5,590.02 \$ 4,420.36 \$ 1,530.29 \$ 3,639.67 \$ 2,656.18 \$ 1,038.68 \$ 4,221.79 \$ 4,027.88 \$ 1,447.27 \$ 1,190.73 \$ 294.75 \$ 294.75 \$ 294.75 \$ 207.911 \$ 58.74 \$ 0.00 \$ 0	DOLLARS 1,095,452,972 870,158,934 218,582,992 690,953,041 385,548,159 177,344,157 724,492,296 634,149,402 245,799,263 229,396,717 70,555,384 71,514,678 8,984,565 10,500,000 13,521,847.00 15,500,000 13,444,902 6,000,000 345,000 33,343,714 1,841	POSITIONS 	DOLLARS 1,941,057,897 354,946,950 84,972,838 526,515,910 96,441,666 27,658,924 238,611,108 226,180,239 10,089,637 26,491,666 4,644,079	POSITIONS 1,733.00 \$ 1,429.95 \$ 1,6561 \$ 959.11 \$ 697.49 \$ 1,614.78 \$ 1,212.03 \$ 1,212.03 \$ 3,53.47 \$ 150.01 \$ 19.13 \$	DOLLARS 465,957,033 456,525,416 60,163,058 300,075,353 167,304,676 39,568,141 292,912,064 282,699,041 70,029,551 31,722,856 6,514,615	POSITIONS 210.58 \$ 322.38 \$ 63.59 \$ 269.25 \$ 167.33 \$ 60.03 \$ 157.00 \$ 282.08 \$ 133.78 \$ 83.32 \$ 6.90 \$	DOLLARS 740,221,574 369,332,902 67,566,123 503,652,203 258,230,280 95,932,144 670,310,132 311,374,468 64,661,174 56,774,355 6,212,063			POSITIONS 113,766.56 \$ 7,221.19 \$ 2,307.25 \$ 7,019.16 \$ 3,918.18 \$ 1,371.08 \$ 7,146.77 \$ 6,892.57 \$ 1,987.21 \$ 1,496.93 \$ 344.41 \$ 294.91 \$ 58.77 \$ 0.00	DOLLARS 4,242,689,476 2,059,964,202 431,285,011 2,021,196,507 907,544,781 340,503,366 1,926,325,600 1,454,403,150 390,579,625 344,385,504 87,926,141 97,024,176 21,277,966 8,894,565 10,500,000 13,521,847,00 15,500,000 38,485,298,00 33,445,000 33,343,714 7,7314,184
UNIVERSITY OF FLORIDA FLORIDA STATE UNIVERSITY FLORIDA A&M UNIVERSITY UNIVERSITY OF SOUTH FLORIDA FLORIDA A&M UNIVERSITY UNIVERSITY OF WEST FLORIDA UNIVERSITY OF CENTRAL FLORIDA UNIVERSITY OF CENTRAL FLORIDA FLORIDA INTERNATIONAL UNIVERSITY UNIVERSITY OF NORTH FLORIDA FLORIDA GULF COAST UNIVERSITY NEW COLLEGE OF FLORIDA FLORIDA POLYTECHNIC UNIVERSITY FAMU - FSU COLLEGE OF FLORIDA FLORIDA POLYTECHNIC UNIVERSITY FAMU - FSU COLLEGE OF FLORIDA FLORIDA POLYTECHNIC UNIVERSITY FAMU - FSU COLLEGE OF EIGNERERING FLORIDA POSTSECONDARY COMPREHENSIVE TRANSITION PROG. USF-CYBERSECURITY RESILIENCY FLORIDA POSTSECONDARY ACADEMIC LIBRARY NETWORK NWRDC-CLOUD MODERNIZATION INCENTIVES FOR PROGRAMS OF STRATEGIC EMPHASIS COMMUNITY SCHOLOG GRANT PROGRAM NURSING EDUCATION ALZHEIMERS RESEARCH USING NEURO EXABLATE JOHNSON SCHOLARSHIPS - BOARD FOUNDATION MOFFITI CANCER CENTER INSTITUTE FOR HUMAN AND MACHINE COGNITION FIXED CAPITAL OUTLAY-UF/IFAS	POSITIONS 5,590.02 \$ 4,420.36 \$ 1,530.29 \$ 3,639.67 \$ 2,656.18 \$ 1,038.68 \$ 4,721.79 \$ 4,027.88 \$ 1,447.27 \$ 1,190.73 \$ 294.75 \$ 294.75 \$ 279.11 \$ 58.74 \$ 0.00 \$ 19.71 \$ 0.00 \$ 0.0	DOLLARS 1,095,452,972 879,158,934 218,582,992 690,953,041 385,548,159 177,344,157 724,492,296 634,149,402 245,799,263 229,396,717 70,555,384 21,277,966 8,984,565 10,500,000 13,5021,847,00 13,600,000 33,445,298,00 34,445,000 33,343,714 7,314,184 5,527,650	POSITIONS 	DOLLARS 1,941,057,897 354,946,950 84,972,838 526,515,910 96,441,666 27,658,924 238,611,108 226,180,239 10,089,637 26,491,666 4,644,079	POSITIONS 1,733.00 \$ 1,429.95 \$ 1,6561 \$ 959.11 \$ 697.49 \$ 1,614.78 \$ 1,212.03 \$ 1,212.03 \$ 3,53.47 \$ 150.01 \$ 19.13 \$	DOLLARS 465,957,033 456,525,416 60,163,058 300,075,353 167,304,676 39,568,141 292,912,064 282,699,041 70,029,551 31,722,856 6,514,615	POSITIONS 210.58 \$ 322.38 \$ 63.59 \$ 269.25 \$ 167.33 \$ 60.03 \$ 157.00 \$ 282.08 \$ 133.78 \$ 83.32 \$ 6.90 \$	DOLLARS 740,221,574 369,332,902 67,566,123 503,652,203 258,230,280 95,932,144 670,310,132 311,374,468 64,661,174 56,774,355 6,212,063			POSITIONS 	DOLLARS 4,242,689,476 2,059,964,202 431,285,011 2,021,196,507 907,544,781 340,903,366 1,926,325,600 1,454,403,150 390,579,625 344,385,594 87,926,141 97,024,176 21,277,966 8,894,565 10,500,000 13,521,847,00 13,522,1847,00 33,343,714 7,314,184 5,527,650
UNIVERSITY OF FLORIDA FLORIDA STATE UNIVERSITY FLORIDA A&M UNIVERSITY UNIVERSITY OF SOUTH FLORIDA FLORIDA ATLANTIC UNIVERSITY UNIVERSITY OF WEST FLORIDA UNIVERSITY OF WEST FLORIDA UNIVERSITY OF CENTRAL FLORIDA FLORIDA INTERNATIONAL UNIVERSITY UNIVERSITY OF NORTH FLORIDA FLORIDA GULF COAST UNIVERSITY NEW COLLEGE OF FLORIDA FLORIDA POLYTECHNIC UNIVERSITY FAMU - PSU COLLEGE OF FLORIDA FLORIDA POLYTECHNIC UNIVERSITY FAMU - PSU COLLEGE OF FLORIDA FLORIDA POLYTECHNIC UNIVERSITY FAMU - PSU COLLEGE OF FLORIDA FLORIDA POSTSECONDARY ACADEMIC LIBRARY NETWORK NWRDC-CLOUD MODERNIZATION INCENTIVES FOR PROGRAMS OF STRATEGIC EMPHASIS COMMUNITY SCHOOL GRANT PROGRAM NURSING EDUCATION ALZHEIMERS RESEARCH USING NEURO EXABLATE JOHNSON SCHOLARSHIPS - BOARD FOUNDATION MOFFITI CANCER CENTER INSTITUTE FOR HUMAN AND MACHINE COGNITION FIXED CAPITAL OUTLAY-UF/IFAS	POSITIONS 5,590.02 \$ 4,420.36 \$ 1,530.29 \$ 3,639.67 \$ 2,656.18 \$ 1,038.68 \$ 4,221.79 \$ 4,027.88 \$ 1,447.27 \$ 1,190.73 \$ 294.75 \$ 294.75 \$ 294.75 \$ 207.911 \$ 58.74 \$ 0.00 \$ 0	DOLLARS 1,095,452,972 870,158,934 218,582,992 690,953,041 385,548,159 177,344,157 724,492,296 634,149,402 245,799,263 229,396,717 70,555,384 71,514,678 8,984,565 10,500,000 13,521,847.00 15,500,000 13,444,902 6,000,000 345,000 33,343,714 1,841	POSITIONS 	DOLLARS 1,941,057,897 354,946,950 84,972,838 526,515,910 96,441,666 27,658,924 238,611,108 226,180,239 10,089,637 26,491,666 4,644,079	POSITIONS 1,733.00 \$ 1,429.95 \$ 1,6561 \$ 959.11 \$ 697.49 \$ 1,614.78 \$ 1,212.03 \$ 1,212.03 \$ 3,53.47 \$ 150.01 \$ 19.13 \$	DOLLARS 465,957,033 456,525,416 60,163,058 300,075,353 167,304,676 39,568,141 292,912,064 282,699,041 70,029,551 31,722,856 6,514,615	POSITIONS 210.58 \$ 322.38 \$ 63.59 \$ 269.25 \$ 167.33 \$ 60.03 \$ 157.00 \$ 282.08 \$ 133.78 \$ 83.32 \$ 6.90 \$	DOLLARS 740,221,574 369,332,902 67,566,123 503,652,203 258,230,280 95,932,144 670,310,132 311,374,468 64,661,174 56,774,355 6,212,063			POSITIONS 	DOLLARS 4,242,689,476 2,059,964,202 431,285,011 2,021,196,507 907,544,781 340,503,366 1,926,325,600 1,454,403,150 390,579,625 344,385,594 87,925,141 97,024,176 21,277,966 8,894,565 10,500,000 13,521,847,00 15,500,847,500 15,500,000 38,485,298,00 33,343,714 7,7314,184
UNIVERSITY OF FLORIDA FLORIDA STATE UNIVERSITY FLORIDA A&M UNIVERSITY UNIVERSITY OF SOUTH FLORIDA FLORIDA ATLANTIC UNIVERSITY UNIVERSITY OF WEST FLORIDA UNIVERSITY OF CENTRAL FLORIDA FLORIDA INTERNATIONAL UNIVERSITY UNIVERSITY OF NORTH FLORIDA FLORIDA GULF COAST UNIVERSITY NEW COLLEGE OF FLORIDA FLORIDA FOLYTECHNIC UNIVERSITY NEW COLLEGE OF FLORIDA FLORIDA POLYTECHNIC UNIVERSITY NEW COLLEGE OF FLORIDA FLORIDA POLYTECHNIC UNIVERSITY FAMU - FSU COLLEGE OF ENGINEERING FL. POSTSECONDARY COMPREHENSIVE TRANSITION PROG. USF-CYBERSECURITY PESILIENCY FLORIDA POSTSECONDARY ACADEMIC LIBRARY NETWORK NWRDC-CLOUD MODERNIZATION INCENTIVES FOR PROCRAMS OF STRATEGIC EMPHASIS COMMUNITY SCHOOL GRANT PROGRAM NURSING EDUCATION ALZHEIMER'S RESEARCH USING NEURO EXABLATE JOHNSON SCHOLARSHIPS - BOARD FOUNDATION MOFFITI CANCER CENTER INSTITUTE FOR HUMAN AND MACHINE COGNITION FXED CAPITAL OUTLAY-UF/FIAS FSU-NWRDC - 0&M TRUST FUND UF - INSTITUTE OF FOOD AND AGRICULTURAL SCIENCES UF HEALTH SCIENCE CENTER	POSITIONS 	DOLLARS 1,095,452,972 879,158,934 218,582,992 (90,953,041 385,548,159 177,344,157 724,492,296 634,149,402 245,799,263 229,396,717 70,555,384 21,277,966 8,984,565 10,500,000 13,521,847,00 13,522,847,00 33,445,528,00 13,444,902 6,000,000 5,000,000 33,343,714 7,314,184 5,522,650 13,087,265 199,242,301 169,042,626	POSITIONS 	DOLLARS 1,941,057,897 354,946,950 84,972,838 526,515,910 96,441,666 27,658,924 238,611,108 226,180,239 10,089,637 26,491,666 4,644,079	POSITIONS 1,733.00 \$ 1,429.95 \$ 1,6561 \$ 959.11 \$ 697.49 \$ 1,614.78 \$ 1,212.03 \$ 1,212.03 \$ 3,53.47 \$ 150.01 \$ 19.13 \$	DOLLARS 465,957,033 456,525,416 60,163,058 300,075,353 167,304,676 39,568,141 292,912,064 282,699,041 70,029,551 31,722,856 6,514,615	POSITIONS 210.58 \$ 322.38 \$ 63.59 \$ 269.25 \$ 167.33 \$ 60.03 \$ 157.00 \$ 282.08 \$ 133.78 \$ 83.32 \$ 6.90 \$	DOLLARS 740,221,574 369,332,902 67,566,123 503,652,203 258,230,280 95,932,144 670,310,132 311,374,468 64,661,174 56,774,355 6,212,063	POSITIONS	DOLLARS	POSITIONS 13,766.56 \$ 7,221.19 \$ 2,307.25 \$ 3,918.18 \$ 1,371.08 \$ 7,146.77 \$ 6,892.57 \$ 1,987.21 \$ 1,496.93 \$ 344.41 \$ 294.91 \$ 58.74 \$ 0.00 \$ 0	DOLLARS 4,242,689,476 2,059,964,202 431,285,011 2,021,196,507 907,544,781 340,503,366 1,255,25600 1,255,25600 1,255,25600 1,255,25600 344,385,594 87,925,144 97,024,176 21,277,966 13,5021,847,000 13,521,847,000 33,443,714 7,314,184 5,527,650 13,087,265 19,9242,201 10,005 10,00
UNIVERSITY OF FLORIDA FLORIDA STATE UNIVERSITY FLORIDA A&M UNIVERSITY UNIVERSITY OF SOUTH FLORIDA FLORIDA AMU UNIVERSITY UNIVERSITY OF CENTRAL FLORIDA UNIVERSITY OF CENTRAL FLORIDA HORIDA INTERNATIONAL UNIVERSITY UNIVERSITY OF NORTH FLORIDA FLORIDA INTERNATIONAL UNIVERSITY NEW COLLEGE OF FLORIDA FLORIDA FOLYTECHNIC UNIVERSITY FAMU - PSU COLLEGE OF FLORIDA FLORIDA POLYTECHNIC UNIVERSITY FAMU - PSU COLLEGE OF FLORIDA FLORIDA POLYTECHNIC UNIVERSITY FAMU - PSU COLLEGE OF FLORIDA FLORIDA POLYTECHNIC UNIVERSITY FAMU - PSU COLLEGE OF FLORIDA FLORIDA POSTSECONDARY ACADEMIC LIBRARY NETWORK NWRDC-CLOUD MODERNIZATION INCENTIVES FOR PROGRAMS OF STRATECIC EMPHASIS COMMUNITY SCHOOL GRANT PROGRAM NURSING EDUCATION ALZHEIMERS RESEARCH USING NEURO EXABLATE JOHNSON SCHOLARSHIPS - BOARD FOUNDATION MOFFITI CANCER CENTER INSTITUTE FOR HUMAN AND MACHINE COGNITION FISU - NWRD - OKM TRUST FUND UF - INSTITUTE OF POOD AND AGRICULTURAL SCIENCES UF HEALTH SCIENCE CENTER ISU NWRDC - OKM TRUST FUND	POSITIONS 5,590.02 \$ 4,420.36 \$ 1,530.29 \$ 3,639.67 \$ 2,656.18 \$ 1,038.68 \$ 4,721.79 \$ 4,027.88 \$ 1,447.27 \$ 1,190.73 \$ 294.75 \$ 209.11 \$ 209.475 \$ 209.11 \$ 209.475 \$ 209.11 \$ 209.475 \$ 209.11 \$ 209.12 \$ 0,00 \$	DOLLARS 1,095,452,972 879,158,934 218,582,992 879,158,934 218,582,992 879,158,934 177,344,157 724,492,296 634,149,402 245,799,263 229,396,717 70,555,384 71,514,678 8,984,565 10,500,000 13,521,847,00 15,500,000 13,444,902 6,000,000 33,435,714 7,314,184 5,527,650 13,362,827,205 199,242,301 169,042,265 199,242,301 199,242,301 199,242,301 199,242,301 199,242,301 199,242,301 199,242,301 199,242,301 199,242,301 199,242,302 199,242,302 199,242,302 199,242,302 199,242,302 199,242,302 199,242,302 199	POSITIONS 	DOLLARS 1,941,057,897 354,946,950 84,972,838 526,515,910 96,441,666 27,658,924 238,611,108 226,180,239 10,089,637 26,491,666 4,644,079	POSITIONS 1,733.00 \$ 1,429.95 \$ 1,6561 \$ 959.11 \$ 697.49 \$ 1,614.78 \$ 1,212.03 \$ 1,212.03 \$ 3,53.47 \$ 150.01 \$ 19.13 \$	DOLLARS 465,957,033 456,525,416 60,163,058 300,075,353 167,304,676 39,568,141 292,912,064 282,699,041 70,029,551 31,722,856 6,514,615	POSITIONS 210.58 \$ 322.38 \$ 63.59 \$ 269.25 \$ 167.33 \$ 60.03 \$ 157.00 \$ 282.08 \$ 133.78 \$ 83.32 \$ 6.90 \$	DOLLARS 740,221,574 369,332,902 67,566,123 503,652,203 258,230,280 95,932,144 670,310,132 311,374,468 64,661,174 56,774,355 6,212,063	0.00 0.00	\$ 466,494,833 \$ 11,353,812	POSITIONS 113,766.56 \$ 7,221.19 \$ 2,307.25 \$ 7,019.16 \$ 1,371.08 \$ 7,146.77 \$ 6,892.57 \$ 1,987.21 \$ 1,496.93 \$ 344.41 \$ 294.91 \$ 58.74 \$ 0.00 \$	DOLLARS 4,242,689,476 2,059,964,202 431,285,011 2,021,196,507 907,544,781 340,503,786 1,926,325,600 1,454,403,150 390,579,625 344,385,594 87,926,141 97,024,176 21,277,966 8,894,565 10,500,000 13,521,847,00 15,500,487,00 33,3445,598,00 33,345,714 7,314,184 5,527,650 13,308,265 199,942,301 13,008,265 199,942,301 13,008,265 199,942,301
UNIVERSITY OF FLORIDA FLORIDA STATE UNIVERSITY FLORIDA A&M UNIVERSITY UNIVERSITY OF SOUTH FLORIDA FLORIDA A&M UNIVERSITY UNIVERSITY OF SOUTH FLORIDA UNIVERSITY OF CENTRAL FLORIDA FLORIDA INTERNATIONAL UNIVERSITY UNIVERSITY OF CENTRAL FLORIDA FLORIDA INTERNATIONAL UNIVERSITY UNIVERSITY OF CONTRAL FLORIDA FLORIDA FOLYTECHNIC UNIVERSITY FAMU - FSU COLLEGE OF FLORIDA FLORIDA FOLYTECHNIC UNIVERSITY FAMU - FSU COLLEGE OF ENGINEERING FL POSTSECONDARY COMPREHENSIVE TRANSITION PROG. USF-CYBERSECURITY RESILIENCY FLORIDA POSTSECONDARY CADEMIC LIBRARY NETWORK NWRDC-CLOUD MODERNIZATION INCENTIVES FOR PROGRAMS OF STRATEGIC EMPHASIS COMMUNITY SCHOOL GRANT PROGRAM NURSING EDUCATION ALZHEIMER'S RESEARCH USING NEURO EXABLATE JOHNSON SCHOLARSHIPS - BOARD FOUNDATION MOFFITI CANCER CENTER INSTITUTE FOR HUMAN AND MACHINE COGNITION FIXED CAPITAL OUTLAY-UF/IFAS FSU-NWRDC - O&M TRUST FUND UF - INSTITUTE OF FOOD AND ACGRICULTURAL SCIENCES UF HEALTH SCIENCE CENTER FSU MEDICAL SCHOOL USF MEDICAL SCHOOL	POSITIONS 5,590.02 \$ 4,420.36 \$ 1,530.29 \$ 3,639.67 \$ 2,656.18 \$ 1,038.68 \$ 4,027.88 \$ 4,027.88 \$ 4,027.88 \$ 2,4721.79 \$ 1,190.73 \$ 2,279.11 \$ 5,874 \$ 0,00 \$ 0,000 \$ 0,000 \$ 0,000 \$ 0,000 \$ 0,000	DOLLARS 1,095,452,972 879,158,934 218,582,992 690,953,041 385,548,159 177,344,157 724,492,296 634,149,402 245,799,263 229,396,717 70,555,384 21,277,966 8,984,565 10,500,000 13,521,847,00 15,600,000,00 33,435,298,00 13,444,902 6,000,000 343,500 3343,714 7,314,184 7,314,184 7,527,650 13,007,265 199,242,301 169,042,626 51,048,007 196,969,864	POSITIONS 	DOLLARS 1,941,057,897 354,946,950 84,972,838 526,515,910 96,441,666 27,658,924 238,611,108 226,180,239 10,089,637 26,491,666 4,644,079	POSITIONS 1,733.00 \$ 1,429.95 \$ 1,6561 \$ 959.11 \$ 697.49 \$ 1,614.78 \$ 1,212.03 \$ 1,212.03 \$ 3,53.47 \$ 150.01 \$ 19.13 \$	DOLLARS 465,957,033 456,525,416 60,163,058 300,075,353 167,304,676 39,568,141 292,912,064 282,699,041 70,029,551 31,722,856 6,514,615	POSITIONS 210.58 \$ 322.38 \$ 63.59 \$ 269.25 \$ 167.33 \$ 60.03 \$ 157.00 \$ 282.08 \$ 133.78 \$ 83.32 \$ 6.90 \$	DOLLARS 740,221,574 369,332,902 67,566,123 503,652,203 258,230,280 95,932,144 670,310,132 311,374,468 64,661,174 56,774,355 6,212,063	0.00 0.00 0.00	DOLLARS \$ 466,494,833 \$ 11,353,812 \$ 314,600,539	POSITIONS 113,766.56 \$ 7,221.19 \$ 2,307.25 \$ 3,918.18 \$ 1,371.08 \$ 7,146.77 \$ 6,892.57 \$ 1,987.21 \$ 1,969.32 \$ 344.41 \$ 294.91 \$ 58.74 \$ 0.00 \$	DOLLARS 4,242,689,476 2,059,964,202 431,225,011 2,021,196,507 907,544,781 340,503,366 1,926,325,600 1,454,403,150 390,579,625 344,385,594 87,925,141 87,926,141 87,926,141 87,926,141 19,7024,176 21,277,966 8,894,565 10,500,000 13,521,847,000 13,521,847,000 13,521,847,000 13,521,847,000 13,521,847,000 13,522,650 13,087,265 14,087,265 14,08
UNIVERSITY OF FLORIDA FLORIDA STATE UNIVERSITY FLORIDA A&M UNIVERSITY UNIVERSITY OF SOUTH FLORIDA FLORIDA ATLANTIC UNIVERSITY UNIVERSITY OF WEST FLORIDA UNIVERSITY OF WEST FLORIDA FLORIDA NITERNATIONAL UNIVERSITY UNIVERSITY OF NORTH FLORIDA FLORIDA GULF COAST UNIVERSITY NEW COLLEGE OF FLORIDA FLORIDA GULF COAST UNIVERSITY NEW COLLEGE OF FLORIDA FLORIDA POLYTECHNIC UNIVERSITY FAMU - PSU COLLEGE OF ENGINEERING FL. POSTSECONDARY COMPREHENSIVE TRANSITION PROG. USF-CYBERSECURITY RESILIENCY FLORIDA POSITSECONDARY ACADEMIC LIBRARY NETWORK NWRDC-CLOUD MODERNIZATION INCENTIVES FOR PROGRAMS OF STRATEGIC EMPHASIS COMMUNITY SCHOOL GRANT PROGRAM NURSING EDUCATION ALZHEIMERS RESEARCH USING NEURO EXABLATE JOHNSON SCHOLARSHIPS - BOARD FOUNDATION MOFFITL CANCER CENTER INSTITUTE FOR HUMAN AND MACHINE COGNITION FIXED CAPITAL OUTLAY-UF/IFAS FSU-NWRDC - O&M TRUST FUND UF - INSTITUTE OF FOOD AND AGRICULTURAL SCIENCES UF HEALTH SCIENCE CENTER FSU MEDICAL SCHOOL	POSITIONS 5,590.02 \$ 4,420.36 \$ 1,530.29 \$ 3,639.67 \$ 2,656.18 \$ 1,038.68 \$ 4,721.79 \$ 4,027.88 \$ 1,447.27 \$ 1,190.73 \$ 294.73 \$ 294.73 \$ 294.73 \$ 279.11 \$ 58.74 \$ 0.00	DOLLARS 1,095,452,972 879,158,934 218,582,992 879,158,934 218,582,992 879,158,934 1385,548,159 177,344,157 724,492,296 634,149,402 245,799,263 229,396,717 70,555,384 71,514,678 21,277,966 8,984,565 10,500,000 13,521,847,00 13,521,850 13,521,850 13,521,850 13,521,850 13,521,850 13,521,850 13,521,850 13,521,850 13,521,850 13,521,850 13,521,850 13,520,850 14,550 14,550 14,550 14,550 14,550 14,550 14,5	POSITIONS 	DOLLARS 1,941,057,897 354,946,950 84,972,838 526,515,910 96,441,666 27,658,924 238,611,108 226,180,239 10,089,637 26,491,666 4,644,079	POSITIONS 1,733.00 \$ 1,429.95 \$ 1,6561 \$ 959.11 \$ 697.49 \$ 1,614.78 \$ 1,212.03 \$ 1,212.03 \$ 3,53.47 \$ 150.01 \$ 19.13 \$	DOLLARS 465,957,033 456,525,416 60,163,058 300,075,353 167,304,676 39,568,141 292,912,064 282,699,041 70,029,551 31,722,856 6,514,615	POSITIONS 210.58 \$ 322.38 \$ 63.59 \$ 269.25 \$ 167.33 \$ 60.03 \$ 157.00 \$ 282.08 \$ 133.78 \$ 83.32 \$ 6.90 \$	DOLLARS 740,221,574 369,332,902 67,566,123 503,652,203 258,230,280 95,932,144 670,310,132 311,374,468 64,661,174 56,774,355 6,212,063	POSITIONS	DOLLARS \$ 466,494,833 \$ 11,453,812 \$ 314,600,539 \$ 10,324,172	POSITIONS	DOLLARS 4,242,689,476 2,059,964,202 431,285,011 2,021,196,507 307,544,781 340,503,366 1,926,325,600 1,454,403,150 330,579,625 344,385,594 87,926,141 97,024,176 21,277,966 8,984,565 10,500,000 13,521,847,00 15,500,000 38,485,298,00 344,850 345,000 33,343,714 7,314,184 5,527,650 13,367,265 19,9242,301 13,367,265 19,9242,301 13,367,265 19,9242,301 13,367,265
UNIVERSITY OF FLORIDA FLORIDA STATE UNIVERSITY FLORIDA A&M UNIVERSITY UNIVERSITY OF SOUTH FLORIDA FLORIDA A&M UNIVERSITY UNIVERSITY OF SOUTH FLORIDA UNIVERSITY OF CENTRAL FLORIDA FLORIDA INTERNATIONAL UNIVERSITY UNIVERSITY OF CENTRAL FLORIDA FLORIDA INTERNATIONAL UNIVERSITY UNIVERSITY OF CONTRAL FLORIDA FLORIDA FOLYTECHNIC UNIVERSITY FAMU - FSU COLLEGE OF FLORIDA FLORIDA FOLYTECHNIC UNIVERSITY FAMU - FSU COLLEGE OF ENGINEERING FL POSTSECONDARY COMPREHENSIVE TRANSITION PROG. USF-CYBERSECURITY RESILIENCY FLORIDA POSTSECONDARY CADEMIC LIBRARY NETWORK NWRDC-CLOUD MODERNIZATION INCENTIVES FOR PROGRAMS OF STRATEGIC EMPHASIS COMMUNITY SCHOOL GRANT PROGRAM NURSING EDUCATION ALZHEIMER'S RESEARCH USING NEURO EXABLATE JOHNSON SCHOLARSHIPS - BOARD FOUNDATION MOFFITI CANCER CENTER INSTITUTE FOR HUMAN AND MACHINE COGNITION FIXED CAPITAL OUTLAY-UF/IFAS FSU-NWRDC - O&M TRUST FUND UF - INSTITUTE OF FOOD AND ACGRICULTURAL SCIENCES UF HEALTH SCIENCE CENTER FSU MEDICAL SCHOOL USF MEDICAL SCHOOL	POSITIONS 5,590.02 \$ 4,420.36 \$ 1,530.29 \$ 3,639.67 \$ 2,656.18 \$ 1,038.68 \$ 4,027.88 \$ 4,027.88 \$ 4,027.88 \$ 2,4721.79 \$ 1,190.73 \$ 2,279.11 \$ 5,874 \$ 0,00 \$ 0,000 \$ 0,000 \$ 0,000 \$ 0,000 \$ 0,000	DOLLARS 1,095,452,972 879,158,934 218,582,992 690,953,041 385,548,159 177,344,157 724,492,296 634,149,402 245,799,263 229,396,717 70,555,384 21,277,966 8,984,565 10,500,000 13,521,847,00 15,600,000,00 33,435,298,00 13,444,902 6,000,000 343,500 3343,714 7,314,184 7,314,184 7,527,650 13,007,265 199,242,301 169,042,626 51,048,007 196,969,864	POSITIONS 	DOLLARS 1,941,057,897 354,946,950 84,972,838 526,515,910 96,441,666 27,658,924 238,611,108 226,180,239 10,089,637 26,491,666 4,644,079	POSITIONS 1,733.00 \$ 1,429.95 \$ 1,6561 \$ 959.11 \$ 697.49 \$ 1,614.78 \$ 1,212.03 \$ 1,212.03 \$ 3,53.47 \$ 150.01 \$ 19.13 \$	DOLLARS 465,957,033 456,525,416 60,163,058 300,075,353 167,304,676 39,568,141 292,912,064 282,699,041 70,029,551 31,722,856 6,514,615	POSITIONS 210.58 \$ 322.38 \$ 63.59 \$ 269.25 \$ 167.33 \$ 60.03 \$ 157.00 \$ 282.08 \$ 133.78 \$ 83.32 \$ 6.90 \$	DOLLARS 740,221,574 369,332,902 67,566,123 503,652,203 258,230,280 95,932,144 670,310,132 311,374,468 64,661,174 56,774,355 6,212,063	0.00 0.00 0.00	DOLLARS \$ 466,494,833 \$ 11,353,812 \$ 314,600,539 \$ 10,324,172 \$ 3,386,468	POSITIONS 113,766.56 \$ 7,221.19 \$ 2,307.25 \$ 3,918.18 \$ 1,371.08 \$ 7,146.77 \$ 6,892.57 \$ 1,987.21 \$ 1,969.32 \$ 344.41 \$ 294.91 \$ 58.74 \$ 0.00 \$	DOLLARS 4,242,689,776 2,059,964,202 431,225,011 2,021,196,507 907,544,781 340,303,366 1,926,325,600 1,454,403,150 390,579,625 344,385,594 87,926,141 87,926,141 87,926,141 87,926,141 87,926,141 10,500,000 13,521,847,000 13,521,847,000 13,521,847,000 13,544,55 10,500,000 3445,598,000 3445,528,000 3445,528,000 3445,527,650 13,087,265 14,087,265 14,087,265 14,087,265 14,087,265 14,087
UNIVERSITY OF FLORIDA FLORIDA STATE UNIVERSITY FLORIDA A&M UNIVERSITY UNIVERSITY OF SOUTH FLORIDA FLORIDA A&M UNIVERSITY UNIVERSITY OF SOUTH FLORIDA FLORIDA ATLANTIC UNIVERSITY UNIVERSITY OF CENTRAL FLORIDA FLORIDA INTERNATIONAL UNIVERSITY UNIVERSITY OF CONTRAL FLORIDA FLORIDA INTERNATIONAL UNIVERSITY UNIVERSITY OF FORITAL FLORIDA FLORIDA FLORIGE OF FLORIDA FLORIDA FOLYTECHNIC UNIVERSITY FAMU - FSU COLLEGE OF FLORIDA FLORIDA POLYTECHNIC UNIVERSITY FAMU - FSU COLLEGE OF FLORIDA FLORIDA POLYTECHNIC UNIVERSITY FAMU - FSU COLLEGE OF FLORIDA FLORIDA POSTSECONDARY ACADEMIC LIBRARY NETWORK WWRDC-CLOUD MODERNIZATION INCENTIVES FOR PROGRAMS OF STRATEGIC EMPHASIS COMMUNITY SCHOOL GRANT PROGRAM NURSING EDUCATION ALZFIEIMER'S RESEARCH USING NEURO EXABLATE JOHNSON SCHOLARSHIPS - BOARD FOUNDATION MOFFITI CANCER CENTER FSU NEDUCAL SCHOOL UF - INSTITUTE OF FOOD AND ACRICULTURAL SCIENCES UF HEALTH SCIENCE CENTER FSU MEDICAL CENTER ISU MEDICAL SCHOOL USF MEDICAL SCHOOL HU MEDICAL SCHOOL	POSITIONS 5,590.02 \$ 4,420.36 \$ 1,530.29 \$ 3,639.67 \$ 2,656.18 \$ 1,038.68 \$ 4,027.88 \$ 4,027.88 \$ 4,027.88 \$ 1,447.27 \$ 1,190.73 \$ 294.75 \$ 204.75 \$ 2079.11 \$ 58.74 \$ 0.00 \$	DOLLARS 1,095,452,972 879,158,934 218,582,992 690,953,041 385,548,159 177,344,157 724,492,296 634,149,402 245,799,263 229,396,717 70,555,384 21,277,966 8,984,565 10,500,000 13,521,847,00 15,600,0000 5,000,000 5,00	POSITIONS 	DOLLARS	POSITIONS 1,733.00 \$ 1,429.95 \$ 165.61 \$ 959.11 \$ 697.49 \$ 1,62.01 \$ 1,614.78 \$ 1,212.03 \$ 1,614.78 \$ 1,212.03 \$ 19.13 \$ 8.92 \$	DOLLARS 465,957,033 465,525,416 60,163,058 300,075,353 167,304,676 (39,568,141 292,912,064 282,699,041 70,029,551 31,722,856 6,514,615 10,942,268	POSITIONS	DOLLARS 740,221,574 369,332,902 67,566,123 503,652,203 258,230,280 95,932,144 670,310,132 311,374,468 64,661,174 56,774,355 6,212,063 12,487,068	0.00 0.00 0.00 0.00 0.00 0.00 0.00	DOLLARS \$ 466,494,833 \$ 11,353,812 \$ 314,600,539 \$ 10,324,172 \$ 3,386,468 \$ _ 6,460,517	POSITIONS 13,766.56 \$ 7,221.19 \$ 2,307.25 \$ 7,019.16 \$ 3,918.18 \$ 1,371.08 \$ 7,146.77 \$ 6,892.57 \$ 1,987.21 \$ 1,496.93 \$ 344.41 \$ 294.91 \$ 58.74 \$ 0.00	DOLLARS 4,242,689,776 2,059,964,202 431,285,011 2,021,196,507 907,544,781 2,021,196,507 907,544,781 340,303,366 1,926,325,600 390,579,625 344,385,594 87,926,141 97,024,176 21,277,966 8,984,565 10,580,000 13,521,847,00 13,521,847,00 13,521,847,00 13,521,847,00 13,521,847,00 13,343,714 5,527,650 13,087,265 13,984,987 25,152,204 38,924,987
UNIVERSITY OF FLORIDA FLORIDA STATE UNIVERSITY FLORIDA A&M UNIVERSITY UNIVERSITY OF SOUTH FLORIDA FLORIDA A&M UNIVERSITY UNIVERSITY OF SOUTH FLORIDA FLORIDA ATLANTIC UNIVERSITY UNIVERSITY OF CENTRAL FLORIDA FLORIDA INTERNATIONAL UNIVERSITY UNIVERSITY OF NORTH FLORIDA FLORIDA INTERNATIONAL UNIVERSITY UNIVERSITY OF OF CONTRAL FLORIDA FLORIDA FOLYTECHNIC UNIVERSITY FAMU - PSU COLLEGE OF FLORIDA FLORIDA FULTECHNIC UNIVERSITY FAMU - PSU COLLEGE OF FLORIDA FLORIDA FOLYTECHNIC UNIVERSITY FAMU - PSU COLLEGE OF FLORIDA FLORIDA POLYTECHNIC UNIVERSITY FAMU - PSOTSECONDARY ACADEMIC LIBRARY NETWORK NWRDC-CLOUD MODERNIZATION INCENTIVES FOR PROGRAMS OF STRATEGIC EMPHASIS COMMUNITY SCHOOL GRANT PROGRAM NURSING EDUCATION ALZHEIMERS RESEARCH USING NEURO EXABLATE JOHNSON SCHOLARSHIPS - BOARD FOUNDATION MOFFITI CANCER CENTER INSTITUTE FOR HUMAN AND MACHINE COGNITION FIVED CAPITAL OUTLAY-UF/IAS FSU-NWRDC - Q&M TRUST FUND UF - INSTITUTE OF FOOD AND AGRICULTURAL SCIENCES UF HEALTH SCIENCE CENTER FSU MEDICAL SCHOOL USF MEDICAL SCHOOL	POSITIONS 5,590.02 \$ 4,420.36 \$ 1,530.29 \$ 3,639.67 \$ 2,656.18 \$ 1,038.68 \$ 4,027.88 \$ 4,027.88 \$ 4,027.88 \$ 1,447.27 \$ 1,190.73 \$ 294.75 \$ 204.75 \$ 2079.11 \$ 58.74 \$ 0.00 \$	DOLLARS 1,095,452,972 870,158,934 218,582,992 690,953,041 385,548,159 772,4492,296 634,149,402 245,799,263 229,396,717 70,555,384 71,514,678 21,277,966 8,984,565 10,500,000 13,321,487,00 13,521,447,00 13,500,000 0,343,500 13,343,714 15,000,000 0,343,500 13,343,714 15,527,650 13,0087,265 199,242,301 169,042,625 51,048,007 196,969,864 48,630,720 15,765,826	POSITIONS 	DOLLARS 1,941,057,897 354,946,950 84,972,838 526,515,910 96,441,666 27,658,924 238,611,108 226,180,239 10,089,637 26,491,666 4,644,079	POSITIONS 1,733.00 \$ 1,429.95 \$ 165.61 \$ 959.11 \$ 697.49 \$ 1,62.01 \$ 1,614.78 \$ 1,212.03 \$ 1,614.78 \$ 1,212.03 \$ 19.13 \$ 8.92 \$	DOLLARS 465,957,033 456,525,416 60,163,058 300,075,353 167,304,676 39,568,141 292,912,064 282,699,041 70,029,551 31,722,856 6,514,615	POSITIONS	DOLLARS 740,221,574 369,332,902 67,566,123 503,652,203 258,230,280 95,932,144 670,310,132 311,374,468 64,661,174 56,774,355 6,212,063	0.00 0.00 0.00 0.00 0.00 0.00 0.00	DOLLARS \$ 466,494,833 \$ 11,353,812 \$ 314,600,539 \$ 10,324,172 \$ 3,386,468	POSITIONS 13,766.56 \$ 7,221.19 \$ 2,307.25 \$ 7,019.16 \$ 3,918.18 \$ 1,371.08 \$ 7,146.77 \$ 6,892.57 \$ 1,987.21 \$ 1,496.93 \$ 344.41 \$ 294.91 \$ 58.74 \$ 0.00	DOLLARS 4,242,689,476 2,059,964,202 431,285,011 2,021,196,507 907,544,781 340,503,366 1,926,325,600 1,454,403,150 390,579,625 344,385,594 87,926,141 97,024,176 21,277,966 8,984,565 10,500,000 33,435,714 7,314,184 5,527,650 13,907,265 14,907,265 14,9

Beginning with FY 2021-22 Operating Budget reporting for University of Florida (UF) federal trust funds associated with IFAS and UF-Health are no longer included in Education and General reports. The activities associated with these trust funds are now reported in the Contracts & Grants and Auxiliaries budge entities. Refer to the Operating Budget Summary Publication overview section for details

STATE UNIVERSITY SYSTEM OF FLORIDA 2023-2024 System Operating Budget University Summary Schedule I Reports

The state universities are required to submit a detailed plan for each budget entity for the 2023-2024 fiscal year. Universities have developed their budgets in accordance with Board of Governors Regulation 9.007 – State University Operating Budgets and Requests. Each university Board of Trustees has approved an operating budget for the current year.

The State University System (SUS) operating budget consists of five different budget entities: 1) Education and General, which includes both non-medical and medical entities, 2) Contracts and Grants, 3) Auxiliary Enterprises, 4) Local Funds, and 5) Faculty Practice Plans which are affiliated with the universities' medical programs. A description of these entities is provided below:

1. The **Education and General** budget funds the general instruction, research, and public service operations of the universities. A large portion of the system's 2023-2024 beginning fund balance reserves (\$427 million) is dedicated to meeting the 7% reserve requirement set forth in Section 1011.45(1) of the Florida Statutes. Additionally, millions of dollars have been reserved by the SUS to cover the costs associated with the hiring of faculty, maintenance of facilities and equipment, the maintenance of each university's financial software system, various research enhancement programs and initiatives, and the potential for budget reduction shortfalls.

NOTES:

- 1) For fiscal 2023-24, the Board of Governors will not be approving the non-operating expenditures line items for University E&G Carryforward or Fixed Capital Outlay at the September meeting. These items will be reviewed and approved at the November 2023 meeting.
- 2) The Florida Postsecondary Comprehensive Transition Program estimated activity, for which the University of Central Florida is the fiscal agent, is reflected in the Education and General budget column.

2. The **Contracts and Grants** budget contains activities in support of research, public service, and training. Large fund balances are due to the timing of receipt of federal contracts or grants.

3. **Auxiliaries** are ancillary support units on each university campus. Major activities include housing, food services, bookstores, student health centers, facilities management, and computer support. Ending fund balances includes financial activities such as debt service payments, reserves, repair and replacement reserves for future maintenance costs, construction and renovation of auxiliary facilities, and prior-year encumbrances.

4. Local Funds include the following university activities:

a) **Student Activities –** Supported primarily by the student activity and service fee revenues generated by the operations of student government, cultural events, organizations, and intramural/club sports.

b) **Financial Aid** – This activity represents the financial aid amounts for which the university is fiscally responsible. Examples include the student financial aid fee, bright futures, federal grants, college work study, and scholarships. The ending fund balance represents a timing difference between the receipt of the funds and disbursement to students.

c) **Concessions** – These resources are generated from various vending machines located on the university campuses.

d) **Athletics** – Revenues are primarily derived from the student athletic fee, ticket sales, and sales of other goods and services. Sufficient fund balances are maintained to provide the necessary support for ongoing athletic activities.

e) **Technology Fee** – Revenues generated from this fee are to be used to enhance instructional technology resources for students and faculty.

f) **Board Approved Local Fees** – Resources generated from these local fees are utilized to address student-based needs not currently being met through existing university services, operations, or another fee.

g) **Self-Insurance Programs** – These programs at UF, FSU, USF, UCF, FAU, and FIU are directed by the respective self-insurance councils and the captive insurance companies (these companies underwrite the risks of its owner and the owner's affiliates). These activities are supported by premiums charged to the insured individuals and entities (primarily medical faculty and institutions).

5. **Faculty Practice** – The Faculty Practice Plans collect and distribute income from faculty billings for patient services to the University of Florida, Florida State University, University of South Florida, Florida Atlantic University, University of Central Florida, and Florida International University Medical Schools and Health Science Centers.

Other notes referred to on the Summary Schedule I report are:

6. Other Receipts/Revenues includes items such as interest, penalties, refunds, admissions, fines, taxes, etc.

7. Other Non-Operating Expenditures include items such as refunds, payment of sales taxes, or indirect costs.

The following Summary Schedule I reports were provided to the Board of Governors' Office of Budget and Fiscal Policy as a component of each state university's annual operating budget for fiscal year 2023-2024.

STATE UNIVERSITY SYSTEM OF FLORIDA 2023-2024 System Operating Budget University Summary Schedule I Reports

The state universities are required to submit a detailed plan for each budget entity for the 2023-2024 fiscal year. Universities have developed their budgets in accordance with Board of Governors Regulation 9.007 – State University Operating Budgets and Requests. Each university Board of Trustees has approved an operating budget for the current year.

The State University System (SUS) operating budget consists of five different budget entities: 1) Education and General, which includes both non-medical and medical entities, 2) Contracts and Grants, 3) Auxiliary Enterprises, 4) Local Funds, and 5) Faculty Practice Plans which are affiliated with the universities' medical programs. A description of these entities is provided below:

1. The **Education and General** budget funds the general instruction, research, and public service operations of the universities. A large portion of the system's 2023-2024 beginning fund balance reserves (\$426 million) is dedicated to meeting the 7% reserve requirement set forth in Section 1011.45(1) of the Florida Statutes. Additionally, millions of dollars have been reserved by the SUS to cover the costs associated with the hiring of faculty, maintenance of facilities and equipment, the maintenance of each university's financial software system, various research enhancement programs and initiatives, and the potential for budget reduction shortfalls.

NOTES:

- 1) For fiscal 2023-24, the Board of Governors will not be approving the non-operating expenditures line items for University E&G Carryforward or Fixed Capital Outlay at the September meeting. These items will be reviewed and approved at the November 2023 meeting.
- 2) The Florida Postsecondary Comprehensive Transition Program estimated activity, for which the University of Central Florida is the fiscal agent, is reflected in the Education and General budget column.

2. The **Contracts and Grants** budget contains activities in support of research, public service, and training. Large fund balances are due to the timing of receipt of federal contracts or grants.

3. **Auxiliaries** are ancillary support units on each university campus. Major activities include housing, food services, bookstores, student health centers, facilities management, and computer support. Ending fund balances includes financial activities such as debt service payments, reserves, repair and replacement reserves for future maintenance costs, construction and renovation of auxiliary facilities, and prior-year encumbrances.

4. Local Funds include the following university activities:

a) **Student Activities –** Supported primarily by the student activity and service fee revenues generated by the operations of student government, cultural events, organizations, and intramural/club sports.

b) **Financial Aid** – This activity represents the financial aid amounts for which the university is fiscally responsible. Examples include the student financial aid fee, bright futures, federal grants, college work study, and scholarships. The ending fund balance represents a timing difference between the receipt of the funds and disbursement to students.

c) Concessions – These resources are generated from various vending machines located on the university campuses.

d) **Athletics** – Revenues are primarily derived from the student athletic fee, ticket sales, and sales of other goods and services. Sufficient fund balances are maintained to provide the necessary support for ongoing athletic activities.

e) **Technology Fee** – Revenues generated from this fee are to be used to enhance instructional technology resources for students and faculty.

f) **Board Approved Local Fees** – Resources generated from these local fees are utilized to address student-based needs not currently being met through existing university services, operations, or another fee.

g) **Self-Insurance Programs** – These programs at UF, FSU, USF, UCF, FAU, and FIU are directed by the respective self-insurance councils and the captive insurance companies (these companies underwrite the risks of its owner and the owner's affiliates). These activities are supported by premiums charged to the insured individuals and entities (primarily medical faculty and institutions).

5. **Faculty Practice** – The Faculty Practice Plans collect and distribute income from faculty billings for patient services to the University of Florida, Florida State University, University of South Florida, Florida Atlantic University, University of Central Florida, and Florida International University Medical Schools and Health Science Centers.

Other notes referred to on the Summary Schedule I report are:

6. Other Receipts/Revenues includes items such as interest, penalties, refunds, admissions, fines, taxes, etc.

7. Other Non-Operating Expenditures include items such as refunds, payment of sales taxes, or indirect costs.

The following Summary Schedule I reports were provided to the Board of Governors' Office of Budget and Fiscal Policy as a component of each state university's annual operating budget for fiscal year 2023-2024.

STATE UNIVERSITY SYSTEM OF FLORIDA 2023-2024 OPERATING BUDGETS

Summary Schedule I

				Education &	a General ¹							
	Total Education	.]	0	<u>USF</u> Cybersecurity		-	HSC/Medical	-	3	4	Faculty	
	<u>& General¹</u>	<u>Main Campus</u> o	f Engineering	<u>Resiliency</u>	Program	<u>IFAS</u>	<u>Schools</u>	<u>Grants²</u>	<u>Auxiliaries'</u>	Local Funds [*]	<u>Practice⁵</u>	<u>Summary</u>
1 Beginning Fund Balance	\$ 1.569.682.291	\$1,357,093,576 \$	8,703,253	\$16,216,835	\$ -	\$ 32,580,535	\$155,088,092	\$1,666,888,523	\$1.776.430.453	\$ 706.950.387	\$ 375.707.984	\$ 6,095,659,638
2	. , , - , -		-,,	, .,		,,	, ,	. , , ,	., ., .,			,,
3 Receipts/Revenues												
4 General Revenue	\$ 3,584,621,945	\$2,998,525,737 \$	21,277,966	\$ 10,500,000	\$ 11,000,000	\$182,162,730	\$361,155,512	\$ -	\$-	\$ -	\$-	\$ 3,584,621,945
5 Lottery	\$ 699,567,868	\$661,024,564		\$-	\$ -	\$ 17,079,571	\$ 21,463,733	\$ -	\$ -	\$-	\$-	\$ 699,567,868
6 Student Tuition	\$ 1,937,220,315	\$1,777,225,626	· -	\$-	\$-	\$-	\$159,994,689	\$ -	\$ 39,051,587		\$-	\$ 1,991,868,797
7 Phosphate Research	\$ 1,200,000	\$ 1,200,000 \$		\$-	\$-	\$-	\$-	\$-	\$-	\$-	\$-	\$ 1,200,000
8 Other U.S. Grants	\$-	\$ - \$		\$-	\$-	\$-	\$-	\$1,735,053,107	\$ 238,300	\$1,315,440,412	\$-	\$ 3,050,731,819
9 City or County Grants	\$-	\$ - \$		\$-	\$ -	\$ -	\$-	\$ 12,417,050	\$ -	\$-	\$ -	\$ 12,417,050
10 State Grants	\$ -	\$ - \$		\$-	\$ -	\$ -	\$-	\$ 164,337,425	\$ 600	\$ 672,402,342	\$ -	\$ 836,740,367
11 Other Grants and Donations	\$ -	\$ - \$		\$-	\$-	\$-	\$-	\$ 340,548,826	\$ 6,450,012	\$ 139,716,538	\$ 5,210,364	\$ 491,925,740
12 Donations / Contrib. Given to the State	\$ -	\$ - \$		\$-	\$-	\$-	\$-	\$1,031,045,668	\$ 2,000,000	\$ 6,909,823	\$-	\$ 1,039,955,491
13 Sales of Goods / Services	\$ -	\$ - \$		\$-	\$ -	\$-	\$ -	\$ 50,097,995	\$ 881,095,352	\$ 212,629,050	\$ 291,734,026	\$ 1,435,556,423
14 Sales of Data Processing Services	\$ -	\$ - \$		\$-	\$-	\$-	\$-	\$-	\$ 118,124,922	\$-	\$-	\$ 118,124,922
15 Fees	\$ 3,100,000	\$ 3,100,000 \$		\$-	\$-	\$-	\$-	\$ 19,101	\$ 549,397,112	\$ 412,933,717	\$1,098,628,727	\$ 2,064,078,657
16 Miscellaneous Receipts	\$ -	\$ - \$		\$-	\$-	\$-	\$-	\$ 43,202,171	\$ 356,712,377	\$ 179,171,698	\$ 386,114,420	\$ 965,200,666
17 Rent	\$ -	\$ - \$		\$-	\$-	\$-	\$-	\$ 683,368	\$ 136,817,376	\$ 210,500	\$ 98,031	\$ 137,809,275
18 Concessions	\$ -	\$ - \$		\$-	\$-	\$-	\$-	\$-	\$ 2,695,700	\$ 1,087,374	\$-	\$ 3,783,074
19 Assessments / Services	\$ -	\$ - \$		\$-	\$-	\$-	\$-	\$-	\$-	\$ 16,434,678	\$-	\$ 16,434,678
20 Other Receipts / Revenues ⁶	\$ 20,129,530	\$ 18,469,431 \$	180,000	\$ 26,493	\$-	\$-	\$ 1,453,607	\$ 12,766,981	\$ 95,015,061	\$ 41,407,376	\$ 4,127,628	\$ 173,446,576
21 Subtotal:	\$ 6,245,839,658	\$5,459,545,358 \$	21,457,966	\$ 10,526,493	\$ 11,000,000	\$199,242,301	\$544,067,541	\$3,390,171,691	\$2,187,598,399	\$3,013,940,402	\$1,785,913,196	\$16,623,463,346
22 Transfers In	\$-	\$-\$	-	\$-	\$-	\$-	\$-	\$1,076,911,189	\$ 443,756,166	\$ 263,288,456	\$ 3,159,754	\$ 1,787,115,565
23 Total - Receipts / Revenues:	\$ 6,245,839,658	\$5,459,545,358	21,457,966	\$ 10,526,493	\$ 11,000,000	\$199,242,301	\$544,067,541	\$4,467,082,880	\$2,631,354,565	\$3,277,228,858	\$1,789,072,950	\$18,410,578,911
24												
25 Operating Expenditures												
26 Salaries and Benefits	\$ 4,296,518,530	\$3,724,208,396	14,717,612	\$ 3,778,632	\$-	\$166,030,531	\$387,783,359	\$1,740,883,868	\$ 727,701,037	\$ 285,268,793	\$ 431,551,612	\$ 7,481,923,840
27 Other Personal Services	\$ 369,000,383	\$345,375,429 \$	2,639,000	\$ 221,939	\$-	\$ 835,468	\$ 19,928,547	\$ 515,217,553	\$ 177,079,044	\$ 38,579,434	\$ 1,432,695	\$ 1,101,309,109
28 Expenses	\$ 1,282,624,071	\$1,105,618,529 \$	2,924,863	\$ 6,499,429	\$ 11,000,000	\$ 29,181,875	\$127,399,375	\$1,201,892,244	\$1,165,370,163	\$1,445,560,487	\$ 352,538,843	\$ 5,447,985,808
29 Operating Capital Outlay	\$ 11,046,970	\$8,902,311 \$	975,000	\$-	\$-	\$-	\$ 1,169,659	\$ 74,814,485	\$ 46,032,211	\$ 8,903,137	\$ 21,379,707	\$ 162,176,510
30 Risk Management	\$ 23,869,854	\$17,536,254	\$ 21,491	\$-	\$-	\$ 3,194,427	\$ 3,117,682	\$ 5,346,688	\$ 2,149,741	\$ 573,427	\$-	\$ 31,939,710
31 Financial Aid	\$ 155,098,505	\$150,708,735	; -	\$-	\$-	\$-	\$ 4,389,770	\$ 3,353,582	\$ 1,739,938	\$ 837,425,736	\$ -	\$ 997,617,761
32 Scholarships	\$ 7,000,000	\$ 7,000,000 \$		\$-	\$-	\$-	\$-	\$ 142,000	\$ 2,252,749	\$ 544,646,722	\$-	\$ 554,041,471
33 Waivers	\$ 1,591,584	\$1,591,584		\$-	\$-	\$-	\$-	\$-	\$-	\$-	\$-	\$ 1,591,584

STATE UNIVERSITY SYSTEM OF FLORIDA 2023-2024 OPERATING BUDGETS Summary Schedule I

								Education &	G	eneral ¹														
		al Education z General ¹	<u>Ma</u>	in Campus	Joi	AMU-FSU int College Engineering		<u>USF</u> vbersecurity Resiliency	Sc	<u>UCF</u> ommunity hool Grant Program		<u>IFAS</u>	<u>н</u>	<u>SC/Medical</u> <u>Schools</u>	<u> </u>	<u>Contracts &</u> <u>Grants²</u>	<u>A</u>	uxiliaries ³	Lo	ocal Funds ⁴		<u>Faculty</u> Practice ⁵	<u>.</u>	<u>Summary</u>
34 Finance Expense	\$	-	\$	-	\$	-	\$	-	\$	-	\$	-	\$	-	\$	92,076	\$	778,920	\$	-	\$	-	\$	870,996
35 Debt Service	\$	1,514,846	\$	1,514,846	\$	-	\$	-	\$	-	\$	-	\$	-	\$	-	\$	59,802,106	\$	19,460,465	\$	5,717,484	\$	86,494,901
36 Salary Incentive Payments	\$	67,153	\$	67,153	\$	-	\$	-	\$	-	\$	-	\$	-	\$	-	\$	-	\$	-	\$	-	\$	67,153
37 Law Enforcement Incentive Payments	\$	119,799		\$119,799	\$	-	\$	-	\$	-	\$	-	\$	-	\$	-	\$	10,000	\$	-	\$	-	\$	129,799
38 Library Resources	\$	55,699,735	9	\$49,566,664	\$	-	\$	-	\$	-	\$	-	\$	6,133,071	\$	115,286	\$	272,319	\$	144,029	\$	-	\$	56,231,369
39 Institute of Government	\$	-	\$	-	\$	-	\$	-	\$	-	\$	-	\$	-	\$	-	\$	-	\$	-	\$	-	\$	-
40 Regional Data Centers - SUS	\$	-	\$	-	\$	-	\$	-	\$	-	\$	-	\$	-	\$	-	\$	-	\$	-	\$	-	\$	-
41 Black Male Explorers Program	\$	-	\$	-	\$	-	\$	-	\$	-	\$	-	\$	-	\$	-	\$	-	\$	-	\$	-	\$	-
42 Phosphate Research	\$	3,399,846	\$	3,399,846	\$	-	\$	-	\$	-	\$	-	\$	-	\$	-	\$	-	\$	-	\$	-	\$	3,399,846
43 Other Operating Category	\$	8,156,296	\$	8,156,296	\$	-	\$	-	\$	-	\$	-	\$	-	\$	-	\$	1,000,000	\$	-	\$	-	\$	9,156,296
44 Total Operating Expenditures :	\$ 6	,215,707,571	\$5 <i>,</i> 4	423,765,841	\$	21,277,966	\$	10,500,000	\$	11,000,000	\$1	99,242,301	\$	549,921,463	\$3,	,541,857,782	\$2	,184,188,229	\$3	,180,562,230	\$ 8	812,620,341	\$15	5,934,936,153
45																								
46 Non-Operating Expenditures																								
47 Transfers	\$	-	\$	-	\$	-	•	-	\$	-	\$	-	\$	-	\$	784,169,363	\$	485,916,616	\$	182,874,027	\$1,0	015,105,226	\$ 2	2,468,065,232
48 Fixed Capital Outlay	\$	13,223,456	\$	13,223,456	\$	-	\$			-		-	4		\$	-	\$	4,048,296	\$	437,000	\$	-	\$	17,708,752
49 Carryforward (From Prior Period Funds))\$1	,007,199,681	\$,,	\$	5,419,948	1	\$10,000,000				18,956,300	\$	77,887,794	\$	-	\$	-	\$	-	\$,007,199,681
50 Other ⁷	\$	-	\$		\$		\$	-	· ·	-	· ·	-	4		\$	-	•	-	τ.	-	-	-	· ·	-
51 Total Non-Operating Expenditures :	\$ 1	,020,423,137	\$ 9	908,159,095	\$	5,419,948	\$	10,000,000	\$	-	\$	18,956,300	\$	77,887,794	\$	784,169,363	\$	489,964,912	\$	183,311,027	\$1,0	015,105,226	\$ 3	3,492,973,665
52							¢	6 9 49 990	<i>•</i>		<i>ф</i>	40.004.005	<i>•</i>		6 4	005 044 050	64		<i>ф</i>	(22.202.000			• •	
53 Ending Fund Balance :	\$	579,391,241	\$ 4	484,713,997	5	3,463,305	\$	6,243,328	\$	-	\$	13,624,235	\$	71,346,376	\$1 ,	,807,944,258	\$1	,733,631,877	\$	620,305,988	\$ 3	337,055,367	\$ 5	0,078,328,731
54	¢	(000 001 050)	• (•	(= 000 0.40)	•		^		<i>.</i>		<i>•</i>		•	4 44 055 505			¢	(0.6.644.800)	.		¢ (1	
55 Fund Balance Increase / Decrease :	\$	(990,291,050)	5 (\$	(5,239,948)	\$	(, , ,	\$	-	\$ (\$	(83,741,717)	\$		\$	(42,798,576)	\$	(86,644,399)	Þ	(, , ,	\$ (1	1,017,330,907)
56 Fund Balance Percentage Change :		-63.09%		-64.28%		-60.21%		-61.50%		-		-58.18%		-54.00%		8.46%		-2.41%		-12.26%		-10.29%		-16.69%

UNIVERSITY OF FLORIDA 2023-2024 OPERATING BUDGET Summary Schedule I

	Education &	1	1	<u>Contracts &</u>	2		<u>Faculty</u>		
	<u>General¹</u>	IFAS E&G ¹	$\underline{HSC} \underline{E\&G}^1$	<u>Grants²</u>	<u>Auxiliaries³</u>	Local Funds ⁴	Practice ⁵		<u>Summary</u>
1 Beginning Fund Balance	\$317,638,388	\$32,580,535	\$22,619,078	\$1,155,266,200	\$303,824,430	\$ 371,022,711	\$289,352,257	\$	2,492,303,599
2									
3 <u>Receipts/Revenues</u>	фсол о п л осл	Ф100 1 (0 5 00	¢104.055.050			<u></u>		ሰ	020 502 245
4 General Revenue	\$624,374,264	\$182,162,730	\$124,055,353			\$ -		\$ ¢	930,592,347
5 Lottery	\$121,526,516	\$17,079,571	\$7,898,617			ጋ -)	146,504,704
6 Student Tuition 7 Phoenhate Research	\$363,800,000		\$37,350,000			ጋ - ድ		J) ¢	401,150,000
7 Phosphate Research				¢E71 200 772		ቅ ድጋቢና 702 770		J) ¢	- 969 103 E42
8 Other U.S. Grants				\$571,399,773		\$ 296,702,770		ጋ ሰ	868,102,543
9 City or County Grants 10 State Grants				¢27 020 000		ጋ - ¢ 100 004 624		J) ¢	-
10 State Grants 11 Other Grants and Donations				\$37,030,098		\$ 180,804,634	¢E 010 0(4	J) ¢	217,834,732
				\$187,199,008	¢ 2 000 000	\$ 41,122,207 \$ 6,000,822	\$5,210,364	J) ¢	233,531,579
12 Donations / Contrib. Given to the State				\$1,031,045,668	\$2,000,000	\$ 6,909,823 \$ 112,808,1(2)	¢000.400.454	\$ ¢	1,039,955,491
13 Sales of Goods / Services				\$44,285,725	\$316,213,134	\$ 113,898,162	\$280,102,451	\$ ¢	754,499,472
14 Sales of Data Processing Services	¢ 2 100 000						#000 001 000)	-
15 Fees	\$3,100,000			¢1 000 000	\$145,142,794	\$ 50,279,624 \$ 2,168,270	\$888,281,382)	1,086,803,800
16 Miscellaneous Receipts				\$1,299,838	\$18,299,858	\$ 3,168,370	\$184,321,044	J) C	207,089,110
17 Rent				\$683,368	\$8,392,050	\$ -)	9,075,418
18 Concessions						\$ 856,000 \$ 12,800,460)	856,000
19 Assessments / Services				** *** ***		\$ 13,802,462		>	13,802,462
20 Other Receipts / Revenues [®]	<u> </u>	¢ 400 040 004	¢ 4 60 000 0 0 0	\$2,812,038	\$3,405,248	\$ 21,708,507	\$3,549,356	\$	31,475,149
21 Subtotal:	\$ 1,112,800,780	\$ 199,242,301	\$ 169,303,970	\$1,875,755,516	\$ 493,453,084	\$ 729,252,558	\$1,361,464,597	\$	5,941,272,806
22 Transfers In	<u> </u>	¢ 400 040 004	# 4 (0 000 0 0 0	\$760,320,035	\$120,971,989	\$ 59,076,932		\$	940,368,956
23 Total - Receipts / Revenues:	\$ 1,112,800,780	\$ 199,242,301	\$ 169,303,970	\$2,636,075,551	\$ 614,425,073	\$ 788,329,490	\$1,361,464,597	\$	6,881,641,762
24									
25 Operating Expenditures									
26 Salaries and Benefits	\$886,114,262	\$166,030,531	\$130,597,357	\$1,071,443,999	\$166,016,801	\$ 90,503,581	\$157,253,000	\$	2,667,959,531
27 Other Personal Services	\$76,932,002	\$835,468	\$6,410,841	\$283,170,940	\$23,026,404	\$ 6,740,893		\$	397,116,548
28 Expenses	\$106,420,329	\$29,181,875	\$28,200,431	\$562,312,999	\$263,792,300	\$ 103,145,255	\$282,144,642		1,375,197,831
29 Operating Capital Outlay	\$1,109,426		\$205,594	\$24,037,883	\$3,074,208	\$ 670,100	\$21,379,707	\$	50,476,918
30 Risk Management	\$3,868,763	\$3,194,427	\$1,759,191			\$ -		\$	8,822,381
31 Financial Aid	\$1,737,381					\$ -		\$	1,737,381
32 Scholarships	\$6,600,000					\$ 544,008,522		\$	550,608,522
33 Waivers	\$1,415,510					\$-		\$	1,415,510
34 Finance Expense				\$92,076	\$778,920	\$ -		\$	870,996
35 Debt Service					\$9,268,400	\$ 12,302,958	\$5,717,484	\$	27,288,842
36 Salary Incentive Payments						\$ -		\$	-
37 Law Enforcement Incentive Payments						\$ -		\$	-
38 Library Resources	\$11,255,299		\$1,869,212			\$ -		\$	13,124,511
39 Institute of Government						\$ -		\$	-
40 Regional Data Centers - SUS						\$-		\$	-

UNIVERSITY OF FLORIDA 2023-2024 OPERATING BUDGET Summary Schedule I

	Education &			Contracts &			Faculty	
	<u>General¹</u>	IFAS E&G ¹	HSC E&G ¹	<u>Grants²</u>	<u>Auxiliaries³</u>	<u>Local Funds⁴</u>	Practice ⁵	<u>Summary</u>
41 Black Male Explorers Program						s -		\$ -
42 Phosphate Research						\$ -		\$ -
43 Other Operating Category						\$-		\$ -
44 Total Operating Expenditures :	\$ 1,095,452,972	\$ 199,242,301	\$ 169,042,626	\$1,941,057,897	\$ 465,957,033	\$ 757,371,309	\$ 466,494,833	\$ 5,094,618,971
45								
46 Non-Operating Expenditures								
47 Transfers				\$569,613,980	\$109,453,016	\$ 29,217,631	\$925,869,999	\$ 1,634,154,626
48 Fixed Capital Outlay						\$ 325,000		\$ 325,000
49 Carryforward (From Prior Period Funds)	\$212,504,859	\$18,956,300	\$6,086,095			\$-		\$ 237,547,254
50 Other ⁷						\$ -		\$ -
51 Total Non-Operating Expenditures :	\$ 212,504,859	\$ 18,956,300	\$ 6,086,095	\$ 569,613,980	\$ 109,453,016	\$ 29,542,631	\$ 925,869,999	\$ 1,872,026,880
52								
53 Ending Fund Balance :	\$ 122,481,337	\$ 13,624,235	\$ 16,794,327	\$1,280,669,874	\$ 342,839,454	\$ 372,438,261	\$ 258,452,022	\$ 2,407,299,510
54								
55 Fund Balance Increase / Decrease :	\$ (195,157,051)	· · · · ·	· · · · /		\$ 39,015,024	, -,	\$ (30,900,235)	
56 Fund Balance Percentage Change :	-61.44%	-58.18%	-25.75%	10.85%	12.84 %	0.38%	-10.68%	-3.41%

FLORIDA STATE UNIVERSITY 2023-2024 OPERATING BUDGET Summary Schedule I

	<u>General¹</u>	<u>Medical</u> School - E&G ¹	<u>College of</u> Engineering	<u>Contracts &</u> <u>Grants²</u>	<u>Auxiliaries³</u>	Local Funds ⁴	<u>Faculty</u> Practice ⁵	<u>Summary</u>
1 Beginning Fund Balance	\$260,925,855	\$9,466,753	\$8,703,253	\$251,964,149	\$369,384,702	\$ 81,786,330	\$17,674	\$982,248,716
2								
3 <u>Receipts/Revenues</u>								
4 General Revenue	\$557,076,693	\$35,563,080	\$21,277,966			\$ -		\$ 613,917,739
5 Lottery	\$101,466,571	\$824,574				\$ -		\$ 102,291,145
6 Student Tuition	\$220,615,670	\$14,660,353				\$ -		\$ 235,276,023
7 Phosphate Research						\$ -		\$ -
8 Other U.S. Grants				\$212,207,923		\$ 56,103,816		\$ 268,311,739
9 City or County Grants				\$1,870,045		\$-		\$ 1,870,045
10 State Grants				\$62,053,343	\$600	\$ 146,503,525		\$ 208,557,468
11 Other Grants and Donations				\$74,871,436		\$ 27,246,500		\$ 102,117,936
12 Donations / Contrib. Given to the State						\$ -		\$ -
13 Sales of Goods / Services				\$1,816,430	\$175,575,208	\$ 84,539,871	\$11,427,545	\$ 273,359,054
14 Sales of Data Processing Services					\$118,124,922	\$ -		\$ 118,124,922
15 Fees					\$82,685,460	\$ 43,229,516		\$ 125,914,976
16 Miscellaneous Receipts						\$ 1,000,000		\$ 1,000,000
17 Rent					\$57,555,163	\$ -		\$ 57,555,163
18 Concessions						\$ -		\$ -
19 Assessments / Services						\$-		\$-
20 Other Receipts / Revenues ⁶	\$12,000,000	\$470,000	\$180,000	\$6,581,560	\$15,449,765	\$ 2,525,000		\$ 37,206,325
21 Subtotal:	\$ 891,158,934	\$ 51,518,007	\$ 21,457,966	\$ 359,400,737	\$ 449,391,118	\$ 361,148,228	\$ 11,427,545	\$ 2,145,502,535
22 Transfers In		\$ -	\$ -			\$-		\$ -
23 Total - Receipts / Revenues:	\$ 891,158,934	\$ 51,518,007	\$ 21,457,966	\$ 359,400,737	\$ 449,391,118	\$ 361,148,228	\$ 11,427,545	\$ 2,145,502,535
24								
25 Operating Expenditures								
26 Salaries and Benefits	\$559,198,857	\$38,796,005	\$14,717,612	\$136,759,994	\$140,513,492	\$ 52,931,178	\$10,889,962	\$ 953,807,100
27 Other Personal Services	\$63,000,766	\$3,546,900	\$2,639,000	\$43,630,818	\$25,617,081	\$ 6,973,927	\$442,367	\$ 145,850,859
28 Expenses	\$210,863,026	\$7,091,105	\$2,924,863	\$137,386,465	\$256,572,737	\$ 305,003,793	\$21,483	\$ 919,863,472
29 Operating Capital Outlay	\$2,215,693		\$975,000	\$37,054,387	\$9,092,696	\$ 2,792,691		\$ 52,130,467
30 Risk Management	\$2,704,642	\$203 <i>,</i> 997	\$21,491		\$24,193	\$ -		\$ 2,954,323
31 Financial Aid	\$31,912,769					\$ -		\$ 31,912,769
32 Scholarships						\$ -		\$ -
33 Waivers	\$45,236					\$-		\$ 45,236
34 Finance Expense						\$ -		\$ -
35 Debt Service					\$24,695,217	\$ 1,487,284		\$ 26,182,501
36 Salary Incentive Payments					. ,	\$ -		\$ -
37 Law Enforcement Incentive Payments	\$105,000				\$10,000	\$-		\$ 115,000
38 Library Resources	\$9,112,945	\$1,410,000		\$115,286	,	\$ 144,029		\$ 10,782,260
39 Institute of Government	<i>,</i> ,, 10	<i>,_,</i> , <i></i> , <i>,</i> ,,,,,,,,,,,,,,,,,,,,,,,		+= 10 , 1 00		\$ -		\$ 10,70 <u>-</u> ,200
40 Regional Data Centers - SUS						\$ -		\$ -

FLORIDA STATE UNIVERSITY 2023-2024 OPERATING BUDGET Summary Schedule I

	Education & <u>General¹</u>	<u>Medical</u> School - E&G ¹	FAMU-FSU College of Engineering	<u>Contracts &</u> <u>Grants²</u>	<u>Auxiliaries³</u>	Local Funds ⁴	<u>Faculty</u> Practice ⁵	<u>Summary</u>
41 Black Male Explorers Program						\$-		\$ -
42 Phosphate Research						\$ -		\$-
43 Other Operating Category						\$ -		\$ -
44 Total Operating Expenditures :	\$ 879,158,934	\$ 51,048,007	\$ 21,277,966	\$ 354,946,950	\$ 456,525,416	\$ 369,332,902	\$ 11,353,812	\$ 2,143,643,987
45								
46 Non-Operating Expenditures								
47 Transfers				\$5,029,909	\$32,275,561	\$ 4,913,993	\$73,734	\$ 42,293,197
48 Fixed Capital Outlay						\$-		\$ -
49 Carryforward (From Prior Period Funds)	\$185,437,543	\$6,250,991	\$5,419,948			\$-		\$ 197,108,482
50 Other ⁷						\$ -		\$ -
51 Total Non-Operating Expenditures :	\$ 185,437,543	\$ 6,250,991	\$ 5,419,948	\$ 5,029,909	\$ 32,275,561	\$ 4,913,993	\$ 73,734	\$ 239,401,679
52	· · · · · ·		· · ·	· ·				
53 Ending Fund Balance :	\$ 87,488,312	\$ 3,685,762	\$ 3,463,305	\$ 251,388,027	\$ 329,974,843	\$ 68,687,663	\$ 17,673	\$ 744,705,585
54								
55 Fund Balance Increase / Decrease :	\$ (173,437,543)	\$ (5,780,991)	\$ (5,239,948)	\$ (576,122)	\$ (39,409,859)	\$ (13,098,667)	\$ (1)	\$ (237,543,131)
56 Fund Balance Percentage Change :	-66.47%	,	· · · · /	· · · /			-0.01%	, ,

FLORIDA AGRICULTURAL & MECHANICAL UNIVERSITY 2023-2024 OPERATING BUDGET Summary Schedule I

	Education &	Contracts &			Faculty	
	<u>General¹</u>	<u>Grants²</u>	<u>Auxiliaries³</u>	Local Funds ⁴	Practice ⁵	<u>Summary</u>
1 Beginning Fund Balance	\$ 38,389,116	\$ 6,761,646	\$ 55,342,160	\$ 12,098,311	\$	112,591,233
2				\$ -		
3 <u>Receipts/Revenues</u>				\$ -		
4 General Revenue	\$ 112,489,445			\$ -	\$	112,489,445
5 Lottery	\$ 38,291,933			\$ -	\$	38,291,933
6 Student Tuition	\$ 67,801,614			\$ -	\$	67,801,614
7 Phosphate Research				\$ -	\$	-
8 Other U.S. Grants		\$ 86,441,554		\$-	\$	86,441,554
9 City or County Grants				\$ -	\$	-
10 State Grants		\$ 5,680,853		\$ 306,037	\$	5,986,890
11 Other Grants and Donations		\$ 2,322,759		\$ 40,609,746	\$	42,932,505
12 Donations / Contrib. Given to the State				\$ -	\$	-
13 Sales of Goods / Services			\$ 51,916,020	\$ 4,555,000	\$	56,471,020
14 Sales of Data Processing Services				\$-	\$	-
15 Fees			\$ 5,345,402	\$ 11,670,436	\$	17,015,838
16 Miscellaneous Receipts		\$ 1,469,519	\$ 3,136,464	\$ 10,754,881	\$	15,360,864
17 Rent				\$ -	\$	-
18 Concessions				\$ -	\$	-
19 Assessments / Services				\$-	\$	-
20 Other Reciepts / Revenues ⁶			\$ 4,685,000	\$ 1,012,000	\$	5,697,000
21 Subtotal:	\$ 218,582,992	\$ 95,914,685	\$ 65,082,886	\$ 68,908,100	\$-\$	448,488,663
22 Transfers In		\$ 47,000	\$ 2,526,124	\$ 228,368	\$	2,801,492
23 Total - Receipts / Revenues:	\$ 218,582,992	\$ 95,961,685	\$ 67,609,010	\$ 69,136,468	\$ - \$	451,290,155
24						
25 Operating Expenditures				\$ -		
26 Salaries and Benefits	\$ 148,718,965	\$ 25,570,411	\$ 13,016,256	\$ 4,813,833	\$	192,119,465
27 Other Personal Services	\$ 7,792,955	\$ 10,968,494	\$ 3,687,263	\$ 883,404	\$	23,332,116
28 Expenses	\$ 56,867,601	\$ 48,433,933	\$ 43,110,223	\$ 61,843,885	\$	210,255,642
29 Operating Capital Outlay	\$ 411,804		\$ 349,316	\$ 25,000	\$	786,120
30 Risk Management	\$ 1,731,378			\$ -	\$	1,731,378
31 Financial Aid	\$ 624,417			\$-	\$	624,417
32 Scholarships				\$-	\$	-
33 Waivers	\$ 130,838			\$ -	\$	130,838
34 Finance Expense	. ,			\$ -	\$	-
35 Debt Service	\$ 1,514,846			\$ -	\$	1,514,846
36 Salary Incentive Payments	. ,- ,			\$ -	\$	-
37 Law Enforcement Incentive Payments	\$ 14,799			\$ -	\$	14,799
38 Library Resources	\$ 775,389			\$ -	\$	775,389
39 Institute of Government				\$ -	\$	-,

FLORIDA AGRICULTURAL & MECHANICAL UNIVERSITY 2023-2024 OPERATING BUDGET Summary Schedule I

	Education &	C	Contracts &						Faculty		
	<u>General¹</u>		Grants ²	A	uxiliaries ³	L	ocal Funds ⁴		Practice ⁵		<u>Summary</u>
40 Regional Data Centers - SUS						¢	_			¢	_
41 Black Male Explorers Program						φ \$				\$	_
42 Phosphate Research						\$	_			\$	-
43 Other Operating Category						\$	-			\$	-
44 Total Operating Expenditures :	\$ 218,582,992	\$	84,972,838	\$	60,163,058	\$	67,566,122	\$	_	\$	431,285,010
45	+/ =/ =/ =/	7	,,	-	,,	7		7		7	
46 Non-Operating Expenditures											
47 Transfers		\$	6,770,222	\$	14,468,576	\$	1,563,151			\$	22,801,949
48 Fixed Capital Outlay						\$	-			\$	-
49 Carryforward (From Prior Period Funds)	\$ 23,088,307					\$	-			\$	23,088,307
50 Other ⁷						\$	-			\$	-
51 Total Non-Operating Expenditures :	\$ 23,088,307	\$	6,770,222	\$	14,468,576	\$	1,563,151	\$	-	\$	45,890,256
52											<u>·</u>
53 Ending Fund Balance :	\$ 15,300,809	\$	10,980,271	\$	48,319,536	\$	12,105,506	\$	-	\$	86,706,122
54											
55 Fund Balance Increase / Decrease :	\$ (23,088,307)	\$	4,218,625	\$	(7,022,624)	\$	7,195	\$	-	\$	(25,885,111)
56 Fund Balance Percentage Change :	-60.14%		62.39%		-12.69%		0.06%		-		-22.99%

UNIVERSITY OF SOUTH FLORIDA 2023-2024 OPERATING BUDGET Summary Schedule I

	Education & General ¹	HSC E&G ¹	<u>Cyber</u> Security E&G	<u>Contracts &</u> Grants ²	Auxiliaries ³	Local Funds ⁴	<u>Faculty</u> Practice ⁵	Carrow ourse
	General	<u>HSC E&G</u>	Security E&G	Grants	Auxiliaries	Local Funds	<u>rractice</u>	<u>Summary</u>
1 Beginning Fund Balance	\$210,216,833	\$76,880,816	\$16,216,835	\$146,722,347	\$247,631,290	\$ 51,844,568	\$79,442,537	\$ 828,955,226
2								
3 <u>Receipts/Revenues</u>								
4 General Revenue	\$370,202,180	\$114,229,322	\$10,500,000			\$ -		\$ 494,931,502
5 Lottery	\$97,858,716	\$12,740,542				\$ -		\$ 110,599,258
6 Student Tuition	\$216,887,550	\$62,431,127			\$3,487,086	\$ -		\$ 282,805,763
7 Phosphate Research						\$ -		\$ -
8 Other U.S. Grants				\$401,637,000		\$ 285,950,000		\$ 687,587,000
9 City or County Grants						\$ -		\$ -
10 State Grants				\$1,000		\$ 91,586,800		\$ 91,587,800
11 Other Grants and Donations						\$ -		\$ -
12 Donations / Contrib. Given to the State						\$ -		\$ -
13 Sales of Goods / Services				\$562,021	\$105,562,733	\$ 7,571,500		\$ 113,696,254
14 Sales of Data Processing Services						\$-		\$-
15 Fees					\$73,912,348	\$ 67,314,352	\$203,886,828	\$ 345,113,528
16 Miscellaneous Receipts				\$724,000	\$53,186,429	\$ 11,731,389	\$189,466,478	\$ 255,108,296
17 Rent						\$-		\$-
18 Concessions						\$ -		\$-
19 Assessments / Services						\$ -		\$ -
20 Other Receipts / Revenues ⁶	\$1,030,305	\$328,403	\$26,493	\$2,674,000	\$41,402,148	\$ 493,105		\$ 45,954,454
21 Subtotal:	\$ 685,978,751	\$ 189,729,394	\$ 10,526,493	\$ 405,598,021	\$ 277,550,744	\$ 464,647,146	\$ 393,353,306	\$ 2,427,383,855
22 Transfers In				\$188,092,946	\$80,588,772	\$ 53,717,338		\$ 322,399,056
23 Total - Receipts / Revenues:	\$ 685,978,751	\$ 189,729,394	\$ 10,526,493	\$ 593,690,967	\$ 358,139,516	\$ 518,364,484	\$ 393,353,306	\$ 2,749,782,911
24								
25 Operating Expenditures						\$ -		
26 Salaries and Benefits	\$486,225,955	\$117,864,838	\$3,778,632	\$251,333,344	\$87,873,024	\$ 30,095,394	\$256,808,439	\$ 1,233,979,626
27 Other Personal Services	\$41,501,375	\$5,415,997	\$221,939	\$81,722,922	\$14,982,250	\$ 5,101,309	\$551,588	\$ 149,497,380
28 Expenses	\$140,195,498	\$68,867,018	\$6,499,429	\$185,467,822	\$179,061,269	\$ 473,714,764	\$57,240,512	
29 Operating Capital Outlay	\$833,830	\$964,065		\$2,878,000	\$12,857,434	\$ 372,689		\$ 17,906,018
30 Risk Management	\$368,466	\$1,062,041		\$5,113,822	\$1,599,048	\$ 573,427		\$ 8,716,804
31 Financial Aid	\$13,408,782	\$1,600,000				\$-		\$ 15,008,782
32 Scholarships						\$-		\$-
33 Waivers						\$-		\$-
34 Finance Expense						\$-		\$-
35 Debt Service					\$3,438,650	\$ 100		\$ 3,438,750
36 Salary Incentive Payments						\$ -		\$ -
37 Law Enforcement Incentive Payments						\$-		\$ -
38 Library Resources	\$8,419,135	\$1,195,905			\$263,678	\$ -		\$
39 Institute of Government						\$ -		\$ -
40 Regional Data Centers - SUS						\$ -		\$-

UNIVERSITY OF SOUTH FLORIDA 2023-2024 OPERATING BUDGET Summary Schedule I

	Education &		<u>Cyber</u>	Contracts &			Faculty	
	<u>General¹</u>	HSC E&G ¹	Security E&G	Grants ²	<u>Auxiliaries³</u>	Local Funds ⁴	Practice ⁵	<u>Summary</u>
41 Black Male Explorers Program						¢ _		¢ _
41 black Wate Explorers Hogram 42 Phosphate Research						5 - 5 -		ş - \$ -
43 Other Operating Category						\$-		\$-
44 Total Operating Expenditures :	\$ 690,953,041	\$ 196,969,864	\$ 10,500,000	\$ 526,515,910	\$ 300,075,353	\$ 509,857,683	\$ 314,600,539	\$ 2,549,472,390
45								<u> </u>
46 Non-Operating Expenditures								
47 Transfers				\$70,152,000	\$66,505,278	\$ 31,258,254	\$86,001,739	\$ 253,917,271
48 Fixed Capital Outlay						\$ -		\$ -
49 Carryforward (From Prior Period Funds)	\$124,005,989	\$40,349,484	\$10,000,000			\$ -		\$ 174,355,473
50 Other ⁷						\$ -		\$ -
51 Total Non-Operating Expenditures :	\$ 124,005,989	\$ 40,349,484	\$ 10,000,000	\$ 70,152,000	\$ 66,505,278	\$ 31,258,254	\$ 86,001,739	\$ 428,272,744
52								
53 Ending Fund Balance :	\$ 81,236,554	\$ 29,290,862	\$ 6,243,328	\$ 143,745,404	\$ 239,190,175	\$ 29,093,115	\$ 72,193,565	\$ 600,993,003
54								
55 Fund Balance Increase / Decrease :	\$ (128,980,279)	(, , ,		, ,	• • •	• • •	· ,	(, , , ,
56 Fund Balance Percentage Change :	-61.36%	-61.90%	-61.50%	-2.03%	-3.41%	-43.88%	-9.12%	-27.50%

FLORIDA ATLANTIC UNIVERSITY 2023-2024 OPERATING BUDGET Summary Schedule I

	Education &	Medical	Contracts &			Ī	Faculty_		
	<u>General¹</u>	School E&G ¹	<u>Grants²</u>	<u>Auxiliaries³</u>	Local Funds ⁴	<u>P</u>	ractice ⁵		<u>Summary</u>
1 Beginning Fund Balance	\$ 101,994,982	\$ 12,229,901	\$ 36,480,270	\$ 148,805,222	\$ 24,906,214	\$	66,500	\$	324,483,089
2					\$-				
3 <u>Receipts/Revenues</u>					\$-				
4 General Revenue	\$ 186,865,175	\$ 21,747,039			\$ -			\$	208,612,214
5 Lottery	\$ 53,920,836				\$-			\$	53,920,836
6 Student Tuition	\$ 144,762,148	\$ 10,717,381			\$-			\$	155,479,529
7 Phosphate Research					\$-			\$	-
8 Other U.S. Grants			\$49,453,758		\$ 159,565,815			\$	209,019,573
9 City or County Grants					\$-			\$	-
10 State Grants			\$37,629,598		\$ 35,132,500			\$	72,762,098
11 Other Grants and Donations			\$10,438,368		\$ -			\$	10,438,368
12 Donations / Contrib. Given to the State					\$-			\$	-
13 Sales of Goods / Services				\$ 108,274,750	\$-			\$	108,274,750
14 Sales of Data Processing Services					\$-			\$	-
15 Fees				\$ 63,160,271	\$ 56,269,086	\$	6,460,517	\$	125,889,874
16 Miscellaneous Receipts				\$ 9,022,896	\$ -			\$	9,022,896
17 Rent					\$ -			\$	-
18 Concessions					\$ -			\$	-
19 Assessments / Services					\$ -			\$	-
20 Other Reciepts / Revenues ⁶					\$ 9,299,181			\$	9,299,181
21 Subtotal:	\$ 385,548,159	\$ 32,464,420	\$ 97,521,724	\$ 180,457,917	\$ 260,266,582	\$	6,460,517	\$	962,719,319
22 Transfers In	\$ 000,010,109	\$ 5 -	\$ 18,015,217	\$ 30,494,622	\$ 6,857,681	Ψ	0,100,017	\$	55,367,520
23 Total - Receipts / Revenues:	\$ 385,548,159	\$ 32,464,420	\$ 115,536,941	\$ 210,952,539	\$ 267,124,263	\$	6,460,517		1,018,086,839
24	<i><i><i>ϕ 𝔅𝔅𝔅𝔅 𝔅𝔅𝔅 𝔅𝔅𝔅</i></i></i>	¢ 0 = /101/1=0	¢ 110,000,011	¢ 0,00 _ ,000	¢ =07,1=1,=00	<u> </u>	0,100,011	Ψ.	
25 Operating Expenditures					\$ -				
26 Salaries and Benefits	\$ 233,963,858	\$ 21,497,363	\$ 40,706,112	\$ 54,539,490	\$ 17,165,520	\$	5,634,702	\$	373,507,045
27 Other Personal Services	\$ 20,237,715	\$ 1,008,711	\$ 11,601,765	\$ 31,437,385	\$ 3,465,464		438,740	\$	68,189,780
28 Expenses	\$ 125,796,837	\$ 9,958,346	\$ 44,153,789	\$ 81,327,801	\$ 237,599,296	\$	387,075	\$	499,223,144
29 Operating Capital Outlay	¢ 11 0,7,90,007	\$ \$7500,010	¢ 11,100,709	¢ 01,0 2 7,001	\$ <u>_0,,0,0,0</u>	Ψ	001,010	\$	
30 Risk Management	\$ 1,524,212				\$ -			\$	1,524,212
31 Financial Aid	\$ 4,025,537				\$ -			\$	4,025,537
32 Scholarships	¢ 1,0_0,007				\$ -			\$	
33 Waivers					\$ -			\$	_
34 Finance Expense					\$ -			\$	_
35 Debt Service					\$ -			\$	-
36 Salary Incentive Payments					\$ -			\$	-
37 Law Enforcement Incentive Payments					\$ -			\$	-
38 Library Resources					\$ -			\$	-
39 Institute of Government					÷			\$	-
40 Regional Data Centers - SUS					φ - \$ -			Տ	-
10 Ingional Data Centers - 000					Ψ -			Ψ	2

FLORIDA ATLANTIC UNIVERSITY 2023-2024 OPERATING BUDGET Summary Schedule I

	Education &		Medical	0	Contracts &			Faculty					
	<u>General¹</u>	Sc	hool E&G ¹		Grants ²	A	uxiliaries ³	L	ocal Funds ⁴	-	Practice ⁵		<u>Summary</u>
41 Black Male Explorers Program								\$	-			\$	-
42 Phosphate Research								\$	-			\$	-
43 Other Operating Category								\$	-			\$	-
44 Total Operating Expenditures :	\$ 385,548,159	\$	32,464,420	\$	96,461,666	\$ 1	167,304,676	\$	258,230,280	\$	6,460,517	\$	946,469,718
45													
46 Non-Operating Expenditures													
47 Transfers				\$	18,015,217	\$	26,157,902	\$	11,194,416			\$	55,367,535
48 Fixed Capital Outlay	\$ 12,848,456							\$	-			\$	12,848,456
49 Carryforward (From Prior Period Funds)	\$ 75,006,611	\$	9,957,391					\$	-			\$	84,964,002
50 Other ⁷								\$	-			\$	-
51 Total Non-Operating Expenditures :	\$ 87,855,067	\$	9,957,391	\$	18,015,217	\$	26,157,902	\$	11,194,416	\$	-	\$	153,179,993
52													
53 Ending Fund Balance :	\$ 14,139,915	\$	2,272,510	\$	37,540,328	\$ 1	166,295,183	\$	22,605,781	\$	66,500	\$	242,920,217
54													
55 Fund Balance Increase / Decrease :	\$ (87,855,067)	\$	(9,957,391)	\$	1,060,058	\$	17,489,961	\$	(2,300,433)	\$	-	\$	(81,562,872)
56 Fund Balance Percentage Change :	-86.14%		-81.42%		2.91%		11.75%		-9.24%		0.00%		-25.14%

UNIVERSITY OF WEST FLORIDA 2023-2024 OPERATING BUDGET Summary Schedule I

	Education &	Contracts &			Faculty		
	<u>General¹</u>	<u>Grants²</u>	<u>Auxiliaries³</u>	Local Funds ⁴	Practice ⁵		<u>Summary</u>
1 Beginning Fund Balance	\$30,580,372	\$8,028,801	\$49,965,251	\$ 9,946,070		\$	98,520,494
2				\$ -			
3 <u>Receipts/Revenues</u>				\$-			
4 General Revenue	\$113,926,416			\$ -		\$	113,926,416
5 Lottery	\$20,368,966			\$ -		\$	20,368,966
6 Student Tuition	\$43,048,775			\$ -		\$	43,048,775
7 Phosphate Research				\$ -		\$	-
8 Other U.S. Grants		\$19,995,127		\$ 42,932,962		\$	62,928,089
9 City or County Grants		\$846,405		\$ -		\$	846,405
10 State Grants				\$ -		\$	-
11 Other Grants and Donations		\$7,062,799	\$70,000	\$ -		\$	7,132,799
12 Donations / Contrib. Given to the State				\$ -		\$	-
13 Sales of Goods / Services			\$1,645,817	\$ 280,000		\$	1,925,817
14 Sales of Data Processing Services				\$-		\$	-
15 Fees		\$19,101	\$28,675,888	\$ 11,522,877		\$	40,217,866
16 Miscellaneous Receipts		\$1,067,108	\$4,511,749	\$ 37,975,330		\$	43,554,187
17 Rent			\$414,677	\$ 8,000		\$	422,677
18 Concessions				\$-		\$	-
19 Assessments / Services				\$-		\$	-
20 Other Reciepts / Revenues ⁶	\$375,000	\$128,094	\$2,170,342	\$ 182,532		\$	2,855,968
21 Subtotal:	\$ 177,719,157	\$ 29,118,634	\$ 37,488,473	\$ 92,901,701	\$-	\$	337,227,965
22 Transfers In						\$	-
23 Total - Receipts / Revenues:	\$ 177,719,157	\$ 29,118,634	\$ 37,488,473	\$ 92,901,701	\$-	\$	337,227,965
24							
25 Operating Expenditures				\$ -			
26 Salaries and Benefits	\$105,648,718	\$8,791,464	\$12,032,160	\$ 4,504,257		\$	130,976,599.00
27 Other Personal Services	\$6,071,808	\$1,932,154	\$3,952,755	\$ 1,744,205		\$	13,700,922.00
28 Expenses	\$54,332,870	\$15,980,107	\$22,778,266	\$ 89,385,342		\$	182,476,585.00
29 Operating Capital Outlay	\$537,885	\$955,199	\$804,960	\$ 298,340		\$	2,596,384.00
30 Risk Management	\$592,483	,,	, ,	\$ -		\$	592,483.00
31 Financial Aid	\$719,949			\$ -		\$	719,949.00
32 Scholarships				\$ -		\$	-
33 Waivers				\$		\$	-
34 Finance Expense				\$ -		Ŝ	_
35 Debt Service				\$ -		\$	-
36 Salary Incentive Payments				\$ -		ŝ	-
37 Law Enforcement Incentive Payments				\$ -		ŝ	-
38 Library Resources	\$1,284,148			\$ -		ŝ	1,284,148.00
39 Institute of Government	ψ ι,401,110			\$ -		\$	
40 Regional Data Centers - SUS				⊊ - \$ -		\$	_
To regional Data Centers - 000				Ψ -		Ψ	-

UNIVERSITY OF WEST FLORIDA 2023-2024 OPERATING BUDGET Summary Schedule I

	Education &	C	Contracts &					Facu	<u>ilty</u>	
	<u>General¹</u>		Grants ²	A	uxiliaries ³	<u>Lo</u>	ocal Funds ⁴	<u>Pract</u>	tice ⁵	<u>Summary</u>
41 Black Male Explorers Program						\$	-			\$ -
42 Phosphate Research						\$	-			\$ -
43 Other Operating Category	\$8,156,296					\$	-			\$ 8,156,296
44 Total Operating Expenditures :	\$ 177,344,157	\$	27,658,924	\$	39,568,141	\$	95,932,144	\$	-	\$ 340,503,366
45										
46 Non-Operating Expenditures										
47 Transfers		\$	(305,401)		\$821,132	\$	(627,731)			\$ (112,000)
48 Fixed Capital Outlay	\$375,000		. ,		\$4,048,296	\$	112,000			\$ 4,535,296
49 Carryforward (From Prior Period Funds)	\$18,166,281					\$	-			\$ 18,166,281
50 Other ⁷						\$	-			\$ -
51 Total Non-Operating Expenditures :	\$ 18,541,281	\$	(305,401)	\$	4,869,428	\$	(515,731)	\$	-	\$ 22,589,577
52										
53 Ending Fund Balance :	\$ 12,414,091	\$	9,793,912	\$	43,016,155	\$	7,431,358	\$	-	\$ 72,655,516
54										
55 Fund Balance Increase / Decrease :	\$ (18,166,281)	\$	1,765,111	\$	(6,949,096)	\$	(2,514,712)	\$	-	\$ (25,864,978)
56 Fund Balance Percentage Change :	-59.41%		21.98%		-13.91%		-25.28%		-	-26.25%

UNIVERSITY OF CENTRAL FLORIDA 2023-2024 OPERATING BUDGET Summary Schedule I

	Education & <u>General¹</u>	<u>Medical</u> <u>School E&G¹</u>	<u>FCSWUA</u>	<u>Community</u> <u>School Grant</u> <u>Program</u>	<u>Contracts &</u> <u>Grants²</u>	<u>Auxiliaries³</u>	Local Funds ⁴	<u>Faculty</u> <u>Practice⁵</u>	<u>Summary</u>
1 Beginning Fund Balance	\$ 171,093,931	\$ 9,803,207	\$ 18,479,605		\$ 11,455,926	\$ 212,382,231	\$ 89,866,225	\$ 1,400,130	\$ 514,481,255
 ² <u>Receipts/Revenues</u> General Revenue Lottery Student Tuition Phosphate Research Other U.S. Grants City or County Grants State Grants Other Grants and Donations Donations / Contrib. Given to the State Sales of Goods / Services Sales of Data Processing Services Fees Miscellaneous Receipts 	\$ 324,770,663 \$ 93,009,270 \$ 306,712,363		\$ 8,984,565	\$ 11,000,000	\$ 189,570,581 \$ 910,713 \$ 19,013,415 \$ 17,117,695 \$ 3,385,938	\$ 78,434,677 \$ 177,684,241	\$ - \$ - \$ - \$ 308,516,470 \$ - \$ 152,447,614 \$ 5,968,709 \$ - \$ - \$ - \$ 60,980,905 \$ 88,719,597	\$ 9,648,363	<pre>\$ 377,069,899 \$ 93,009,270 \$ 323,028,412 \$ - \$ 498,087,051 \$ 910,713 \$ 171,461,029 \$ 23,086,404 \$ - \$ - \$ - \$ 139,415,582 \$ 279,438,139</pre>
 16 Miscellaneous Receipts 17 Rent 18 Concessions 19 Assessments / Services 20 Other Reciepts / Revenues⁶ 21 Subtotal: 22 Transfers In 23 Total - Receipts / Revenues: 24 	\$ 3,000,000 \$ 727,492,296 \$ 727,492,296	\$ 48,630,720 \$ - \$ 48,630,720	\$ 8,984,565 \$ - \$ 8,984,565	\$ 11,000,000 \$ - \$ 11,000,000	\$ 3,385,938 \$ 229,998,342 \$ 28,952,071 \$ 258,950,413	\$ 3,165,000	\$ 88,719,597 \$ - \$ 2,632,216 \$ 670,000 \$ 619,935,511 \$ 37,874,394 \$ 657,809,905	 \$ 9,648,363 \$ 9,648,363 \$ 2,591,814 \$ 12,240,177 	\$ - \$ 2,632,216 \$ 6,835,000 \$ 1,914,973,715
 25 <u>Operating Expenditures</u> 26 Salaries and Benefits 27 Other Personal Services 28 Expenses 29 Operating Capital Outlay 30 Risk Management 31 Financial Aid 32 Scholarships 33 Waivers 34 Finance Expense 35 Debt Service 36 Salary Incentive Payments 37 Law Enforcement Incentive Payments 38 Library Resources 39 Institute of Government 40 Regional Data Centers - SUS 	 \$ 474,623,266 \$ 39,385,948 \$ 163,665,296 \$ 118,747 \$ 2,534,981 \$ 40,871,767 \$ 6,292,291 	\$ 2,789,770		\$ 11,000,000	\$ 80,439,179 \$ 46,225,391 \$ 111,432,805 \$ 513,733	\$ 88,934,297 \$ 48,872,521 \$ 128,011,409 \$ 18,552,574 \$ 8,541,263	\$ 39,543,101 \$ 4,104,346 \$ 80,775,954 \$ 4,012,500 \$ - \$ 537,019,864 \$ - \$ - \$ - \$ - \$ - \$ - \$ - \$ - \$ - \$ -		 723,324,275 140,293,901 514,111,349 23,197,554 2,534,981 584,191,751 584,191,751 14,025,813 7,215,616

UNIVERSITY OF CENTRAL FLORIDA 2023-2024 OPERATING BUDGET Summary Schedule I

	Education & <u>General¹</u>	<u>Medical</u> School E&G ¹	<u>FCSWUA</u>	<u>Community</u> <u>School Grant</u> <u>Program</u>	<u>Contracts &</u> <u>Grants²</u>	<u>Auxiliaries³</u>	Local Funds ⁴	<u>Faculty</u> Practice ⁵	<u>Summary</u>
41 Black Male Explorers Program							\$-		\$-
42 Phosphate Research							\$ -		\$ -
43 Other Operating Category							\$ -		\$ <u>-</u>
44 Total Operating Expenditures :	\$ 727,492,296	\$ 48,630,720	\$ 8,984,565	\$ 11,000,000	\$ 238,611,108	\$ 292,912,064	\$ 670,940,315	\$ 10,324,172	\$ 2,008,895,240
45									
46 Non-Operating Expenditures									
47 Transfers					\$ 28,952,071	\$ 55,961,973	\$ 21,343,818	\$ 2,591,814	\$ 108,849,676
48 Fixed Capital Outlay							\$-		\$ -
49 Carryforward (From Prior Period Funds)	\$ 128,110,575	\$ 7,243,833	\$ 13,642,300				\$-		\$ 148,996,708
50 Other ⁷							\$-		\$ -
51 Total Non-Operating Expenditures :	\$ 128,110,575	\$ 7,243,833	\$ 13,642,300	\$-	\$ 28,952,071	\$ 55,961,973	\$ 21,343,818	\$ 2,591,814	\$ 257,846,384
52									
53 Ending Fund Balance :	\$ 42,983,356	\$ 2,559,374	\$ 4,837,305	\$-	\$ 2,843,160	\$ 214,486,010	\$ 55,391,997	\$ 724,321	\$ 323,825,523
54									
55 Fund Balance Increase / Decrease :	\$ (128,110,575)	\$ (7,243,833)	\$ (13,642,300)	\$-	\$ (8,612,766)	\$ 2,103,779	\$ (34,474,228)	\$ (675,809)	\$ (190,655,732)
56 Fund Balance Percentage Change :	-74.88%	-73.89%	-73.82%	-	-75.18%	0.99 %	-38.36%	-48.27%	-37.06%

FLORIDA INTERNATIONAL UNIVERSITY 2023-2024 OPERATING BUDGET Summary Schedule I

	Education &	<u>Medical</u>	Contracts &			Faculty	
	<u>General¹</u>	School E&G ¹	<u>Grants²</u>	<u>Auxiliaries³</u>	Local Funds ⁴	Practice ⁵	<u>Summary</u>
1 Beginning Fund Balance	\$84,025,209	\$24,088,337	\$38,599,748	\$277,098,651	\$37,258,564	\$5,428,886	\$466,499,395
2					\$0		
3 <u>Receipts/Revenues</u>					\$0		
4 General Revenue	\$302,850,742	\$33,246,047			\$0		\$336,096,789
5 Lottery	\$79,599,664				\$0		\$79,599,664
6 Student Tuition	\$251,698,996	\$18,519,779		\$35,564,501	\$15,596,895		\$321,380,171
7 Phosphate Research					\$0		\$0
8 Other U.S. Grants			\$178,892,385		\$119,615,329		\$298,507,714
9 City or County Grants			\$8,489,887		\$0		\$8,489,887
10 State Grants			\$275,526		\$62,398,292		\$62,673,818
11 Other Grants and Donations			\$25,769,948	\$6,380,012	\$0		\$32,149,960
12 Donations / Contrib. Given to the State					\$0		\$0
13 Sales of Goods / Services			\$3,433,819	\$105,118,577	\$1,770,517	\$204,030	\$110,526,943
14 Sales of Data Processing Services					\$0	-	\$0
15 Fees				\$49,429,462	\$70,611,737		\$120,041,199
16 Miscellaneous Receipts			\$32,186,344	\$34,016,082	\$20,769,200	\$2,678,535	\$89,650,161
17 Rent				\$42,024,453	\$0	\$98,031	\$42,122,484
18 Concessions					\$0	. ,	\$0
19 Assessments / Services					\$0		\$0
20 Other Reciepts / Revenues ⁶	\$2,064,126	\$655,204	\$568,904	\$22,224,158	\$1,685,379	\$578,272	\$27,776,042
21 Subtotal:	\$636,213,528	\$52,421,030	\$249,616,813	\$294,757,245	\$292,447,349	\$3,558,868	\$1,529,014,832
22 Transfers In	. , ,		\$79,415,636	\$105,375,776	\$94,578,188	\$567,940	\$279,937,540
23 Total - Receipts / Revenues:	\$636,213,528	\$52,421,030	\$329,032,449	\$400,133,021	\$387,025,537	\$4,126,808	\$1,808,952,372
24							
25 Operating Expenditures					\$0		
26 Salaries and Benefits	\$435,170,592	\$41,022,041	\$108,130,488	\$125,314,713	\$24,200,964		\$733,838,798
27 Other Personal Services	\$64,812,357	\$1,840,403	\$32,179,357	\$18,131,865	\$4,874,050		\$121,838,032
28 Expenses	\$81,994,136	\$8,076,300	\$75,785,847	\$120,034,677	\$34,521,852	\$3,386,468	\$323,799,280
29 Operating Capital Outlay	\$2,767,137		\$9,302,281	\$840,023	\$718,817		\$13,628,258
30 Risk Management	\$2,204,305	\$92,453	\$232,866	\$526,500	\$0		\$3,056,124
31 Financial Aid	\$38,589,294	, ,	\$549,400	\$1,739,938	\$247,073,212		\$287,951,844
32 Scholarships	· / / -			\$2,252,749	\$0		\$2,252,749
33 Waivers				,,,,,,,,,,,,,,,,,,,,,,,,,,,,,,,,,,,,,,,	\$0		\$0
34 Finance Expense					\$0		\$0
35 Debt Service				\$13,858,576	\$185,573		\$14,044,149
36 Salary Incentive Payments	\$67,153			+==,000,000	\$0		\$67,153
37 Law Enforcement Incentive Payments	<i>+•••,</i> 200				\$0		\$07,100 \$0
38 Library Resources	\$8,544,428	\$734,629			\$0		\$9,279,057
39 Institute of Government	<i><i><i><i>x</i> y y y y y y y y y </i></i></i>	<i>4,01,01,01,01,01,01,01,01,01,01,01,01,01,</i>			\$0 \$0		\$0
40 Regional Data Centers - SUS					\$0 \$0		\$0 \$0
					40		40

FLORIDA INTERNATIONAL UNIVERSITY 2023-2024 OPERATING BUDGET Summary Schedule I

	Education &	<u>Medical</u>	Contracts &			Faculty	
	<u>General¹</u>	School E&G ¹	<u>Grants²</u>	<u>Auxiliaries³</u>	Local Funds ⁴	Practice ⁵	<u>Summary</u>
41 Black Male Explorers Program					\$0		\$0
42 Phosphate Research					\$0		\$0
43 Other Operating Category					\$0		\$0
44 Total Operating Expenditures :	\$634,149,402	\$51,765,826	\$226,180,239	\$282,699,041	\$311,574,468	\$3,386,468	\$1,509,755,444
45							
46 Non-Operating Expenditures							
47 Transfers			\$85,841,365	\$146,162,357	\$83,475,235	\$567,940	\$316,046,897
48 Fixed Capital Outlay					\$0		\$0
49 Carryforward (From Prior Period Funds)	\$24,800,000	\$8,000,000			\$ 0		\$32,800,000
50 Other ⁷					\$0		\$0
51 Total Non-Operating Expenditures :	\$24,800,000	\$8,000,000	\$85,841,365	\$146,162,357	\$83,475,235	\$567,940	\$348,846,897
52							
53 Ending Fund Balance :	\$61,289,335	\$16,743,541	\$55,610,593	\$248,370,274	\$29,234,398	\$5,601,286	\$416,849,426
54							
55 Fund Balance Increase / Decrease :	(\$22,735,874)	(\$7,344,797)	\$17,010,845	(\$28,728,377)	(\$8,024,166)	\$172,400	(\$49,649,969)
56 Fund Balance Percentage Change :	-27.06%	-30.49%	44.07%	-10.37%	-21.54%	3.18%	-10.64%

UNIVERSITY OF NORTH FLORIDA 2023-2024 OPERATING BUDGET Summary Schedule I

	Education &	Contracts &				Faculty	
	<u>General¹</u>	<u>Grants²</u>	<u>Auxiliaries³</u>	Lo	ocal Funds ⁴	Practice ⁵	<u>Summary</u>
1 Beginning Fund Balance	\$46,614,433	\$2,645,712	\$64,400,220	\$	15,261,022		\$128,921,387
2				\$	-		
3 <u>Receipts/Revenues</u>				\$	-		
4 General Revenue	\$135,366,538			\$	-		\$ 135,366,538
5 Lottery	\$33,099,195			\$	-		\$ 33,099,195
6 Student Tuition	\$77,333,530			\$	-		\$ 77,333,530
7 Phosphate Research				\$	-		\$-
8 Other U.S. Grants		\$7,546,795		\$	23,000,000		\$ 30,546,795
9 City or County Grants				\$	-		\$-
10 State Grants				\$	-		\$-
11 Other Grants and Donations		\$2,270,233		\$	14,025,000		\$ 16,295,233
12 Donations / Contrib. Given to the State				\$	-		\$-
13 Sales of Goods / Services			\$7,441,771	\$	14,000		\$ 7,455,771
14 Sales of Data Processing Services				\$	-		\$-
15 Fees			\$17,044,365	\$	21,813,585		\$ 38,857,950
16 Miscellaneous Receipts		\$1,946,864	\$8,251,385	\$	2,407,691		\$ 12,605,940
17 Rent			\$28,389,533	\$	202,500		\$ 28,592,033
18 Concessions			\$2,695,700	\$	212,374		\$ 2,908,074
19 Assessments / Services				\$	-		\$-
20 Other Reciepts / Revenues ⁶		\$2,385	\$2,448,400	\$	231,267		\$ 2,682,052
21 Subtotal:	\$ 245,799,263	\$ 11,766,277	\$ 66,271,154	\$	61,906,417	\$-	\$ 385,743,111
22 Transfers In		\$100,000	\$7,295,174	\$	1,032,663		\$ 8,427,837
23 Total - Receipts / Revenues:	\$ 245,799,263	\$ 11,866,277	\$ 73,566,328	\$	62,939,080	\$ -	\$ 394,170,948
- 24							
25 Operating Expenditures							
26 Salaries and Benefits	\$175,391,520	\$6,156,136	\$23,872,734	\$	10,590,596		\$ 216,010,986
27 Other Personal Services	\$4,400,185	(\$428,787)	\$4,694,153	\$	2,471,114		\$ 11,136,665
28 Expenses	\$54,220,082	\$4,503,824	\$40,995,523	\$	51,139,773		\$ 150,859,202
29 Operating Capital Outlay	\$55,849	(\$141,536)	\$461,000	\$	13,000		\$ 388,313
30 Risk Management	\$646,987			\$	-		\$ 646,987
31 Financial Aid	\$9,149,378			\$	446,691		\$ 9,596,069
32 Scholarships				\$	-		\$-
33 Waivers				\$	-		\$-
34 Finance Expense				\$	-		\$-
35 Debt Service				\$	-		\$-
36 Salary Incentive Payments				\$	-		\$-
37 Law Enforcement Incentive Payments				\$	-		\$ -
38 Library Resources	\$1,935,262		\$6,141	\$	-		\$ 1,941,403
39 Institute of Government				\$	-		\$ -
40 Regional Data Centers - SUS				\$	-		\$ -

UNIVERSITY OF NORTH FLORIDA 2023-2024 OPERATING BUDGET Summary Schedule I

	E	ducation &	<u>C</u>	ontracts &					<u>Faculty</u>			
		<u>General¹</u>		<u>Grants²</u>	A	uxiliaries ³	<u>Lo</u>	cal Funds ⁴	Practice ⁵			<u>Summary</u>
41 Black Male Explorers Program							\$	-			\$	-
42 Phosphate Research							\$	-			\$	-
43 Other Operating Category							\$	-			\$	-
44 Total Operating Expenditures :	\$	245,799,263	\$	10,089,637	\$	70,029,551	\$	64,661,174	\$	-	\$	390,579,625
45												
46 Non-Operating Expenditures												
47 Transfers				\$100,000		\$11,734,647	\$	288,783			\$	12,123,430
48 Fixed Capital Outlay							\$	-			\$	-
49 Carryforward (From Prior Period Fund		\$29,408,485					\$	-			\$	29,408,485
50 Other ⁷							\$	-			\$	-
51 Total Non-Operating Expenditures :	\$	29,408,485	\$	100,000	\$	11,734,647	\$	288,783	\$	-	\$	41,531,915
52		· ·				· · ·		-				
53 Ending Fund Balance :	\$	17,205,948	\$	4,322,352	\$	56,202,350	\$	13,250,145	\$	-	\$	90,980,795
54												
55 Fund Balance Increase / Decrease :	\$	(29,408,485)	\$	1,676,640	\$	(8,197,870)	\$	(2,010,877)	\$	-	\$	(37,940,592)
56 Fund Balance Percentage Change :	-	-63.09%	·	63.37%		-12.73%	-	-13.18%		-	-	-29.43%

FLORIDA GULF COAST UNIVERSITY 2023-2024 OPERATING BUDGET Summary Schedule I

		$\frac{1}{1}$	<u> </u>	Contracts &	•		T	1 F 4- ⁴	Faculty		C
		<u>General¹</u>		<u>Grants²</u>	<u>A</u>	uxiliaries ³	<u>L(</u>	ocal Funds ⁴	<u>Practice⁵</u>		<u>Summary</u>
1 Beginning Fund Balance		\$50,595,641	\$	7,707,811		\$34,941,753	\$	11,815,156		\$	105,060,361.00
2							\$ \$	-			
3 <u>Receipts/Revenues</u>	<u>_</u>						\$	-		.	
4 General Revenue	\$	133,103,938					\$	-		\$	133,103,938
5 Lottery		\$18,448,629					\$	-		\$	18,448,629
6 Student Tuition		\$77,844,150					\$	-		\$	77,844,150
7 Phosphate Research							\$	-		\$	-
8 Other U.S. Grants			\$	17,500,000		\$238,300	\$	21,500,000		\$	39,238,300
9 City or County Grants			\$	300,000			\$	-		\$	300,000
10 State Grants			\$	2,500,000			\$	898,073		\$	3,398,073
11 Other Grants and Donations			\$	6,126,203			\$	10,231,376		\$	16,357,579
12 Donations / Contrib. Given to the State							\$	-		\$	-
13 Sales of Goods / Services							\$	-		\$	-
14 Sales of Data Processing Services							\$	-		\$	-
15 Fees						\$4,591,987	\$	17,578,091		\$	22,170,078
16 Miscellaneous Receipts				\$1,122,560		\$41,937,273	\$	2,287,090		\$	45,346,923
17 Rent							\$	-		\$	-
18 Concessions							\$	-		\$	-
19 Assessments / Services							\$	-		\$	-
20 Other Reciepts / Revenues ⁶							\$	3,475,205		\$	3,475,205
21 Subtotal:	\$	229,396,717	\$	27,548,763	\$	46,767,560	\$	55,969,835	\$-	\$	359,682,875
22 Transfers In				\$1,968,284		\$4,769,811	\$	1,133,706		\$	7,871,801
23 Total - Receipts / Revenues:	\$	229,396,717	\$	29,517,047	\$	51,537,371	\$	57,103,541	\$ -	\$	367,554,676
24											
25 Operating Expenditures							\$	-			
26 Salaries and Benefits		\$150,419,163		\$8,395,649		\$13,077,619	\$	10,248,759		\$	182,141,190.00
27 Other Personal Services		\$18,265,651		\$1,693,926		\$2,470,430	\$	1,891,138		\$	24,321,145.00
28 Expenses		\$51,509,993		\$13,383,371		\$16,172,307	\$	6,979,986		\$	88,045,657.00
29 Operating Capital Outlay		\$831,180		\$214,538			\$	-		\$	1,045,718.00
30 Risk Management		\$1,360,037					\$	-		\$	1,360,037.00
31 Financial Aid		\$5,275,426		\$2,804,182			\$	37,654,472		\$	45,734,080.00
32 Scholarships							\$	-		\$	-
33 Waivers							\$	-		\$	-
34 Finance Expense							\$	-		\$	-
35 Debt Service							\$	-		\$	-
36 Salary Incentive Payments							\$	-		\$	-
37 Law Enforcement Incentive Payments							\$	-		\$	-
38 Library Resources		\$1,735,267				\$2,500	\$	-		\$	1,737,767.00
39 Institute of Government							\$	-		\$	-
40 Regional Data Centers - SUS							\$	-		\$	-
0											

FLORIDA GULF COAST UNIVERSITY 2023-2024 OPERATING BUDGET Summary Schedule I

	<u></u>	ducation & <u>General¹</u>	<u> </u>	<u>Contracts &</u> <u>Grants²</u>	<u>A</u>	uxiliaries ³	Lo	ocal Funds ⁴	<u>Faculty</u> Practice ⁵		<u>Summary</u>
41 Black Male Explorers Program							\$	-		\$	-
42 Phosphate Research							\$	-		\$	-
43 Other Operating Category							\$	-		\$	-
44 Total Operating Expenditures :	\$	229,396,717	\$	26,491,666	\$	31,722,856	\$	56,774,355	\$ -	\$	344,385,594
45											
46 Non-Operating Expenditures											
47 Transfers						\$21,001,581	\$	240,247		\$	21,241,828
48 Fixed Capital Outlay							\$	-		\$	-
49 Carryforward (From Prior Period Fund		\$48,932,461					\$	-		\$	48,932,461
50 Other ⁷							\$	-		\$	-
51 Total Non-Operating Expenditures :	\$	48,932,461	\$	-	\$	21,001,581	\$	240,247	\$ -	\$	70,174,289
52		, ,				, ,		,			, ,
53 Ending Fund Balance :	\$	1,663,180	\$	10,733,192	\$	33,754,687	\$	11,904,095	\$ -	\$	58,055,154
54				· · · ·		· · ·		· · · · ·			<u> </u>
55 Fund Balance Increase / Decrease :	\$	(48,932,461)	\$	3,025,381	\$	(1,187,066)	\$	88,939	\$ -	\$	(47,005,207)
56 Fund Balance Percentage Change :	т	-96.71%	т	39.25 %	т	-3.40%	т	0.75%	-	т	-44.74%

NEW COLLEGE OF FLORIDA 2023-2024 OPERATING BUDGET Summary Schedule I

	Education &		Contracts &						Faculty		
		<u>General¹</u>		<u>Grants²</u>		<u>Auxiliaries³</u>		cal Funds ⁴	Practice ⁵	<u>Summary</u>	
1 Beginning Fund Balance		\$17,554,541	\$	588,324	\$	3,743,968	\$	168,535		\$	22,055,367
2				· · ·							<u> </u>
3 <u>Receipts/Revenues</u>											
4 General Revenue	\$	63,858,440								\$	63,858,440
5 Lottery	\$	2,696,944								\$	2,696,944
6 Student Tuition	\$	4,000,000								\$	4,000,000
7 Phosphate Research										\$	-
8 Other U.S. Grants			\$	408,211			\$	1,553,250		\$	1,961,461
9 City or County Grants										\$	-
10 State Grants			\$	153,592			\$	2,324,867		\$	2,478,459
11 Other Grants and Donations			\$	5,412,783			\$	513,000		\$	5,925,783
12 Donations / Contrib. Given to the State										\$	-
13 Sales of Goods / Services										\$	-
14 Sales of Data Processing Services										\$	-
15 Fees					\$	555,535	\$	942,200		\$	1,497,735
16 Miscellaneous Receipts					\$	6,666,000	\$	358,150		\$	7,024,150
17 Rent					\$	41,500				\$	41,500
18 Concessions										\$	-
19 Assessments / Services										\$	-
20 Other Reciepts / Revenues ⁶					\$	65,000	\$	125,200		\$	190,200
21 Subtotal:		\$70,555,384	\$	5,974,585	\$	7,328,035	\$	5,816,667	\$-		89,674,671
22 Transfers In					\$	40,000				\$	40,000
23 Total - Receipts / Revenues:		\$70,555,384	\$	5,974,585	\$	7,368,035	\$	5,816,667	\$-	+	89,714,671
24											
25 Operating Expenditures							\$	-			
26 Salaries and Benefits		\$35,676,008	\$	3,157,092	\$	1,302,222	\$	529,150		\$	40,664,472
27 Other Personal Services		\$777,815	\$	2,520,573	\$	25,225	\$	98,134		\$	3,421,747
28 Expenses		\$21,467,898	\$	971,120	\$	4,700,994	\$	718,429		\$	27,858,441
29 Operating Capital Outlay		\$20,760								\$	20,760
30 Risk Management										\$	-
31 Financial Aid		\$833,685					\$	3,850,497		\$	4,684,182
32 Scholarships		\$400,000	\$	142,000			\$	638,200		\$	1,180,200
33 Waivers										\$	-
34 Finance Expense										\$	-
35 Debt Service										\$	-
36 Salary Incentive Payments										\$	-
37 Law Enforcement Incentive Payments										\$	-
38 Library Resources		\$212,500								\$	212,500
39 Institute of Government										\$	-
40 Regional Data Centers - SUS										\$	-
J											

NEW COLLEGE OF FLORIDA 2023-2024 OPERATING BUDGET Summary Schedule I

	Education &	C	ontracts &					<u>Faculty</u>		
	<u>General¹</u>		<u>Grants²</u>	<u>A</u>	uxiliaries ³	Lo	<u>cal Funds⁴</u>	Practice ⁵		<u>Summary</u>
41 Black Male Explorers Program									\$	-
42 Phosphate Research									\$	-
43 Other Operating Category									\$	-
44 Total Operating Expenditures :	\$59,388,665	\$	6,790,785	\$	6,028,442	\$	5,834,410	\$ -	\$	78,042,302
45										
46 Non-Operating Expenditures										
47 Transfers				\$	1,374,593	\$	6,230		\$	1,380,823
48 Fixed Capital Outlay									\$	-
49 Carryforward (From Prior Period Funds)	\$11,832,228					\$	-		\$	11,832,228
50 Other ⁷						\$	-		\$	-
51 Total Non-Operating Expenditures :	\$11,832,228	\$	-	\$	1,374,593	\$	6,230	\$ -	\$	13,213,051
52										
53 Ending Fund Balance :	\$16,889,032	\$	(227,876)	\$	3,708,968	\$	144,562	\$ -	\$	20,514,685
54										
55 Fund Balance Increase / Decrease :	(\$665,509)	\$	(816,200)	\$	(35,000)	\$	(23,973)	\$ -	\$	(1,540,682)
56 Fund Balance Percentage Change :	(\$0)		-138.73%		-0.93%		-14.22%		-	-6.99%

FLORIDA POLYTECHNIC UNIVERSITY 2023-2024 OPERATING BUDGET Summary Schedule I

	E	ducation &	C	ontracts &					Faculty		
		<u>General¹</u>		<u>Grants²</u>	A	uxiliaries ³	<u>L</u>	ocal Funds ⁴	Practice ⁵	-	<u>Summary</u>
1 Beginning Fund Balance	\$	8,984,670	\$	667,589	\$	8,910,576	\$	976,681		\$	19,539,516
2				,			\$	-			, , _
3 Receipts/Revenues							\$	-			
4 General Revenue	\$	64,656,678					\$	-		\$	64,656,678
5 Lottery	\$	737,324					\$	-		\$	737,324
6 Student Tuition	\$	2,720,830					\$	-		\$	2,720,830
7 Phosphate Research	\$	1,200,000					\$	-		\$	1,200,000
8 Other U.S. Grants							\$	-		\$	-
9 City or County Grants							\$	-		\$	-
10 State Grants							\$	-		\$	-
11 Other Grants and Donations			\$	1,957,594			\$	-		\$	1,957,594
12 Donations / Contrib. Given to the State)						\$	-		\$	-
13 Sales of Goods / Services					\$	9,347,342	\$	-		\$	9,347,342
14 Sales of Data Processing Services							\$	-		\$	-
15 Fees					\$	418,923	\$	721,308		\$	1,140,231
16 Miscellaneous Receipts							\$	-		\$	-
17 Rent							\$	-		\$	-
18 Concessions							\$	19,000		\$	19,000
19 Assessments / Services							\$	-		\$	-
20 Other Receipts / Revenues ⁶							\$	-		\$	-
21 Subtotal:	\$	69,314,832	\$	1,957,594	\$	9,766,265	\$	740,308	\$-	\$	81,778,999
22 Transfers In			\$	-			\$	11,381,000		\$	11,381,000
23 Total - Receipts / Revenues:	\$	69,314,832	\$	1,957,594	\$	9,766,265	\$	12,121,308	\$-	\$	93,159,999
24											
25 Operating Expenditures							\$	-			
26 Salaries and Benefits	\$	32,244,064			\$	1,208,229	\$	142,460		\$	33,594,753
27 Other Personal Services	\$	2,196,852			\$	181,712	\$	231,450		\$	2,610,014
28 Expenses	\$	33,623,916	\$	2,080,162	\$	8,812,657	\$	732,158		\$	45,248,893
29 Operating Capital Outlay							\$	-		\$	-
30 Risk Management							\$	-		\$	-
31 Financial Aid	\$	50,000					\$	11,381,000		\$	11,431,000
32 Scholarships							\$	-		\$	-
33 Waivers							\$	-		\$	-
34 Finance Expense							\$	-		\$	-
35 Debt Service							\$	-		\$	-
36 Salary Incentive Payments							\$	-		\$	-
37 Law Enforcement Incentive Payments							\$	-		\$	-
38 Library Resources							\$	-		\$	-
39 Institute of Government							\$	-		\$	-
40 Regional Data Centers - SUS							\$	-		\$	-

FLORIDA POLYTECHNIC UNIVERSITY 2023-2024 OPERATING BUDGET Summary Schedule I

	E	ducation &	C	Contracts &					<u>Faculty</u>		
		General ¹		Grants ²	A	uxiliaries ³	Lo	cal Funds ⁴	Practice ⁵		<u>Summary</u>
41 Black Male Explorers Program							\$	-		9	\$ -
42 Phosphate Research	\$	3,399,846					\$	-		9	\$ 3,399,846
43 Other Operating Category					\$	1,000,000	\$	-		9	\$ 1,000,000
44 Total Operating Expenditures :	\$	71,514,678	\$	2,080,162	\$	11,202,598	\$	12,487,068	\$ -	9	\$ 97,284,506
45											
46 Non-Operating Expenditures											
47 Transfers							\$	-			
48 Fixed Capital Outlay							\$	-			
49 Carryforward (From Prior Period Fund	s)						\$	-			
50 Other ⁷							\$	-			
51 Total Non-Operating Expenditures :	\$	-	\$	-	\$	-	\$	-	\$ -	9	\$ -
52											
53 Ending Fund Balance :	\$	6,784,824	\$	545,021	\$	7,474,243	\$	610,921	\$ -	9	\$ 15,415,009
54											
55 Fund Balance Increase / Decrease :	\$	(2,199,846)	\$	(122,568)	\$	(1,436,333)	\$	(365,760)	\$ -	9	\$ (4,124,507)
56 Fund Balance Percentage Change :		-24.48%		-18.36%		-16.12%		-37.45%	-		-21.11 %

STATE UNIVERSITY SYSTEM OF FLORIDA 2023-2024 OPERATING BUDGETS EDUCATION AND GENERAL DETAIL BY FUND

	FX	2022-2023 ACTUAL PENDITURES		2023-2024 ESTIMATED PENDITURES
UNIVERSITIES	<u> 174</u>	<u>I ENDITORES</u>	LA	LIVENICILES
GENERAL REVENUE	\$	2,066,624,697	\$	2,989,541,172
EDUCATIONAL ENHANCEMENT	\$	573,159,288	\$	661,024,564
STUDENT FEES TF	\$	1,642,871,186	\$	1,768,982,413
OTHER TRUST FUNDS	\$	1,166,324	\$	3,399,846
*UNIVERSITY CARRYFORWARD	\$	405,481,948	\$	-
SUB-TOTAL	\$	4,689,303,443	\$	5,422,947,995
UF-IFAS				
GENERAL REVENUE	\$	155,184,847	\$	182,162,730
EDUCATIONAL ENHANCEMENT	\$	17,079,571	\$	17,079,571
OTHER TRUST FUNDS				
*UNIVERSITY CARRYFORWARD	\$	16,361,265		
SUB-TOTAL	\$	188,625,683	\$	199,242,301
UF-HEALTH CENTER GENERAL REVENUE	\$	107,014,753	\$	124,055,353
EDUCATIONAL ENHANCEMENT	ъ \$	7,898,617	э \$	7,898,617
STUDENT FEES TF	\$	36,215,220	\$	37,088,656
*UNIVERSITY CARRYFORWARD	\$	7,194,968	Ŷ	0,,000,000
SUB-TOTAL	\$	158,323,558	\$	169,042,626
FSU-MEDICAL SCHOOL				
GENERAL REVENUE	\$	33,391,651		\$35,563,080
EDUCATIONAL ENHANCEMENT	\$	824,574	\$	824,574
STUDENT FEES TF	\$	14,274,578	\$	14,660,353
*UNIVERSITY CARRYFORWARD	\$	2,980,286		
SUB-TOTAL	\$	51,471,089	\$	51,048,007
USF-MEDICAL CENTER				
GENERAL REVENUE	\$	69,305,990	\$	114,229,322
EDUCATIONAL ENHANCEMENT	\$	14,218,097	\$	12,740,542
STUDENT FEES TF	\$	59,033,409	\$	70,000,000
*UNIVERSITY CARRYFORWARD	\$	27,189,156		
SUB-TOTAL	\$	169,746,652	\$	196,969,864
UCF-HEALTH SCIENCE CENTER				
GENERAL REVENUE	\$	31,283,648	\$	32,314,671
STUDENT FEES TF	\$	16,298,888	\$	16,316,049
*CARRYFORWARD	\$	3,643,839	\$	-
SUB-TOTAL	\$	51,226,375	\$	48,630,720
FIU-HEALTH SCIENCE CENTER				
GENERAL REVENUE	\$	24,950,557	\$	33,246,047
STUDENT FEES TF *UNIVERSITY CARRYFORWARD	\$ \$	18,714,042	\$	18,519,779
	\$	5,701,840	\$	51 5/5 00/
SUB-TOTAL	<u></u>	49,366,439	Þ	51,765,826
FAU-HEALTH SCIENCE CENTER	<i>p</i> te	10 177 //5	<i>.</i>	21 747 020
GENERAL REVENUE STUDENT FEES TF	\$ \$	13,177,665 10,025,984	\$ \$	21,747,039 10,717,381
*UNIVERSITY CARRYFORWARD	» \$	2,829,382	¢	10,717,361
SUB-TOTAL	\$	26,033,031	\$	32,464,420
	<u></u>		<u>+</u>	
FAMU - FSU COLLEGE OF ENGINEERING	~	15 11 (050	<u>^</u>	01.055.044
GENERAL REVENUE	\$	15,116,270	\$	21,277,966
*UNIVERSITY CARRYFORWARD	\$	773,595	\$	-
SUB-TOTAL	\$	15,889,865	\$	21,277,966
FLORIDA POSTSECONDARY COMP. TRANS. PROGRAM				
GENERAL REVENUE	\$	3,905,187	\$	8,984,565
*CARRYFORWARD	\$	-	\$	-
SUB-TOTAL	\$	3,905,187	\$	8,984,565

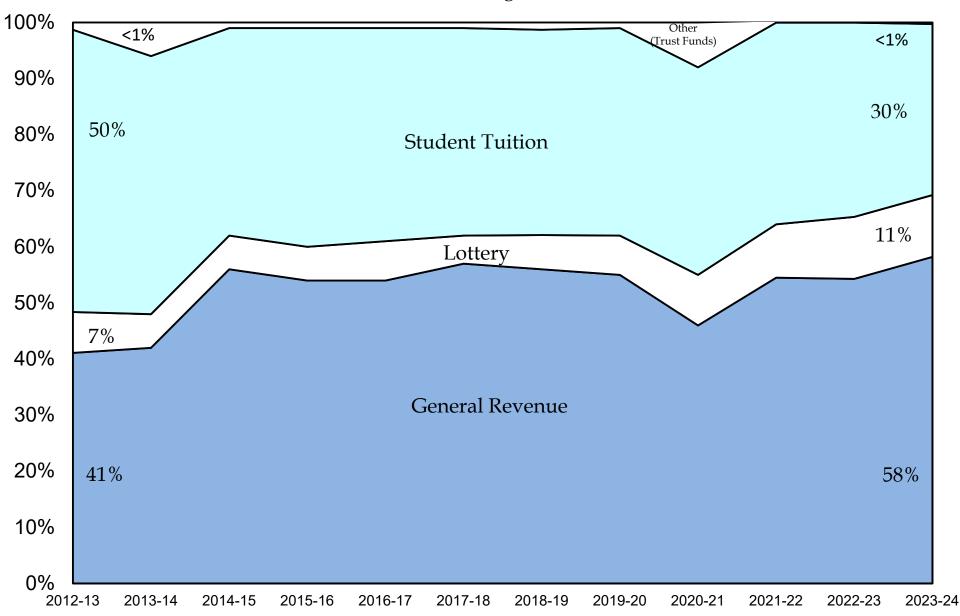
STATE UNIVERSITY SYSTEM OF FLORIDA 2023-2024 OPERATING BUDGETS EDUCATION AND GENERAL DETAIL BY FUND

	2022-2023 ACTUAL <u>EXPENDITURES</u>	2023-2024 ESTIMATED <u>EXPENDITURES</u>
USF-CYBERSECURITY RESILIENCY		
GENERAL REVENUE	\$ 4,283,162	\$ 10,500,000
*CARRYFORWARD	\$ -	\$ -
SUB-TOTAL	\$ 4,283,162	\$ 10,500,000
FLORIDA POSTSECONDARY ACADIMIC LIBRARY NETWORK		
GENERAL REVENUE	\$ 11,836,500	\$ 13,521,847
SUB-TOTAL	\$ 11,836,500	\$ 13,521,847
FSU-LEAVE LIABILITY STATE DATA CENTER TO NWRDC		
GENERAL REVENUE	\$ 1,539,245	\$ -
SUB-TOTAL	\$ 1,539,245	\$ -
FSU-NWRDC/CLOUD MIGRATION GENERAL REVENUE		\$ 15,000,000
SUB-TOTAL	\$ -	\$ 15,000,000
	φ	\$ 15,000,000
INCENTIVES FOR PROGRAMS OF STRATEGIC EMPHASIS-UNALLOCATED		
GENERAL REVENUE	\$ -	\$ 38,485,298
SUB-TOTAL	\$ -	\$ 38,485,298
COMMUNITY SCHOOL GRANT PROGRAM		
GENERAL REVENUE	\$ -	\$ 13,444,902
SUB-TOTAL	\$ -	\$ 13,444,902
NURSING EDUCATION		
GENERAL REVENUE	\$ -	\$ 6,000,000
SUB-TOTAL	\$ -	\$ 6,000,000
ALZHEIMER'S RESEARCH USING NEURO EXABLATE	\$ -	
GENERAL REVENUE	\$ -	\$ 5,000,000
SUB-TOTAL	\$ -	\$ 5,000,000
IOHNSON SCHOLARSHIPS		
GENERAL REVENUE	\$ 277,500	\$ 345,000
SUB-TOTAL	\$ 277,500	\$ 345,000
MOFFITT CANCER CENTER		
GENERAL REVENUE	\$ 7,810,146	\$ 33,343,714
SUB-TOTAL	\$ 7,810,146	\$ 33,343,714 \$ 33,343,714
	\$ 7,010,140	φ 33,543,714
INSTITUTE FOR HUMAN AND MACHINE COGNITION		
GENERAL REVENUE	\$ 4,039,184	\$ 7,314,184
SUB-TOTAL	\$ 4,039,184	\$ 7,314,184
FIXED CAPITAL OUTLAY-UF/IFAS		
GENERAL REVENUE	\$ -	\$ 5,527,650
SUB-TOTAL	\$ -	\$ 5,527,650
TOTAL		
GENERAL REVENUE	\$ 2,549,741,002	\$ 3,696,604,540
EDUCATIONAL ENHANCEMENT	\$ 613,180,147	\$ 699,567,868
STUDENT FEES	\$ 1,797,433,307	\$ 1,936,284,631
OTHER TRUST FUNDS	\$ 1,166,324	\$ 18,399,846
*UNIVERSITY CARRYFORWARD	\$ 472,156,279	\$ -
GRAND TOTAL	\$ 5,433,677,059	\$ 6,350,856,885

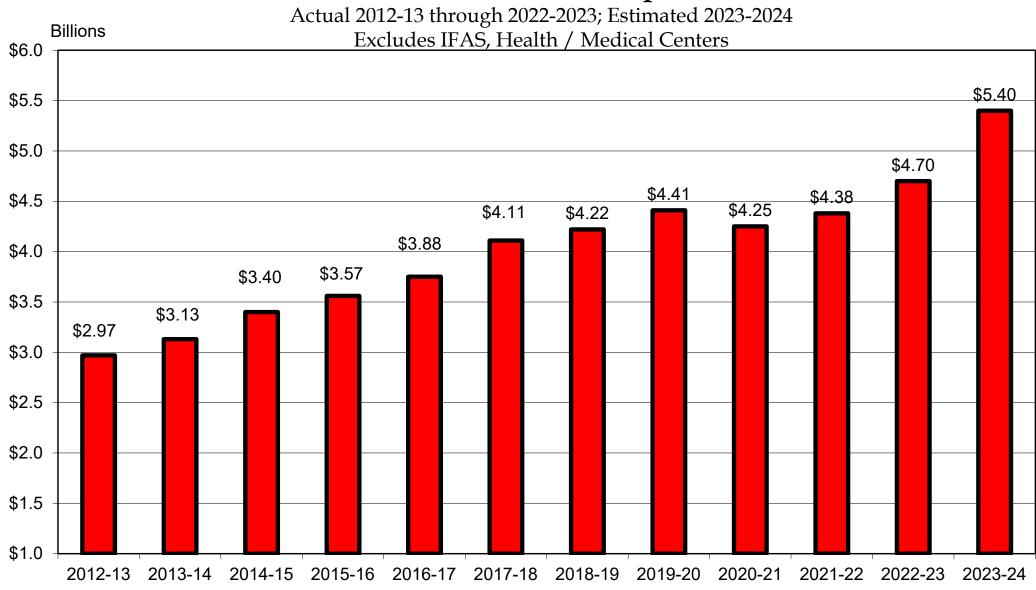
*University carryforward consists of unexpended E&G appropriations from previous fiscal years.

Annual Education & General Funds

Percentage of Total Funding by Source 2012-2013 through 2023-2024



State University System of Florida Education and General Expenditures



STATE UNIVERSITY SYSTEM OF FLORIDA 2023-2024 OPERATING BUDGETS UNALLOCATED/SYSTEMWIDE ISSUES EDUCATION AND GENERAL

2023-2024 Estimated Expenditures:

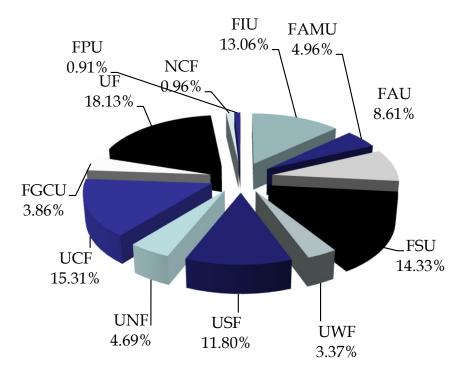
Fla. Postsecondary Academic Library Network	\$ 13,521,847
FSU-NWRDC - Cloud Migration	\$ 15,000,000
Incentives/Program of Strategic Emphasis	\$ 38,485,298
Nursing Education	\$ 6,000,000
Alzheimer's Research	\$ 5,000,000
Community School Grant Program	\$ 2,444,902
Moffitt Cancer Center	\$ 33,343,714
Institute for Human and Machine Cognition	\$ 7,314,184
Johnson Scholarships Matching	\$ 345,000
Fixed Capital Outlay - UF/IFAS	\$ 5,527,650
FSU-NWRDC - O&M Trust Fund	\$ 13,087,265
Total:	\$ 140,069,860

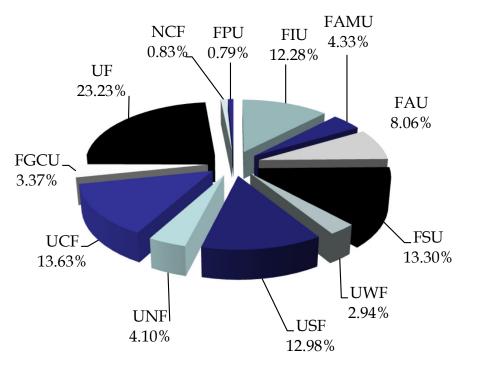
2022-2023 Actual Expenditures:

Fla. Postsecondary Academic Library Network	\$ 11,836,500
FSU-Leave Liability State Data Center to NWRDC	\$ 1,539,245
Moffitt Cancer Center	\$ 7,810,146
Institute for Human and Machine Cognition	\$ 4,039,184
Johnson Scholarships Matching	\$ 277,500
Total:	\$ 25,502,575

Education & General Positions

Percentage by University 2023-2024





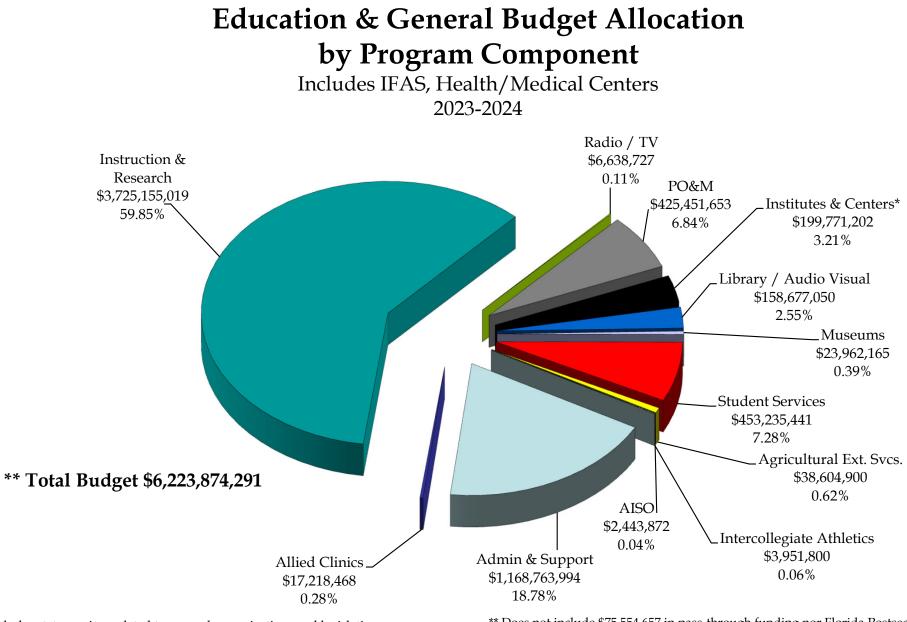
Total Positions: 30,836.73

Excludes IFAS, UF-HSC, USF-HSC, FSU-MS, UCF-MS, FIU-MS, FAU-MS, FAMU-FSU COE, UCF-FPCTP, USF-CYBERSECURITY

Beginning with FY 2021-22 Operating Budget reporting for University of Florida (UF) federal trust funds associated with IFAS and UF-Health are no longer included in Education and General reports. The activities associated with these trust funds are now reported in the Contracts & Grants and Auxiliaries budget entities. Refer to the Operating Budget Summary Publication overview section for details.

Total Positions: 35,339.10

Includes IFAS, UF-HSC, USF-HSC, FSU-MS, UCF-MS, FIU-MS, FAU-MS, FAMU-FSU COE, UCF-FPCTP, USF-CYBERSECURITY



*Includes state services related to research organizations and legislative approved institutes.

** Does not include \$75,554,657 in pass-through funding nor Florida Postsecondary Library Network, Programs of Strategic Emphasis, Nursing Education-LINE, Alzheimer's Research, and Community School Grant Program.

Beginning with FY 2021-22 Operating Budget reporting for University of Florida (UF) federal trust funds associated with IFAS and UF-Health are no longer included in Education and General reports. The activities associated with these trust funds are now reported in the Contracts & Grants and Auxiliaries budget entities. Refer to the Operating Budget Summary Publication overview section for details.

State University System Education and General 2022-2023 Actual Expenditures By Program Activity

	UF	FSU	FAMU	USF	FAU	UWF	UCF	FIU	UNF	FGCU	NCF	FPU	SUS
Instruction & Research													
Positions	3,987.04	2,450.47	879.00	2,221.44	1,597.63	551.31	2,700.71	2,642.15	840.77	665.60	101.63	122.24	18,759.99
General Academic Instruction	\$460,556,920	315,007,562.00	77,744,667.00	254,430,754.00	133,334,639.00	55,872,684.00	302,109,219.00	236,759,527.00	97,167,737.00	85,997,206.00	13,716,656.00	10,093,593.00	\$2,042,791,164
Individual or Project Research	\$47,539,713	48,171,408.00	242,998.00	13,947,308.00	7,305,749.00	500,633.00	38,546,636.00	25,248,339.00	4,363,459.00	912,496.00	0.00	586,872.00	\$187,365,611
Public Service	\$1,448,322	410,489.00	424,405.00	227,469.00	854,962.00	347,242.00	2,119,546.00	404,406.00	143,397.00	517,283.00	0.00	0.00	\$6,897,521
Academic Advising	\$1,618,594	12,312,756.00	2,112,892.00	12,133,689.00	5,566,062.00	619,391.00	16,534,938.00	10,544,439.00	3,489,502.00	3,530,422.00	0.00	141,704.00	\$68,604,389
Computing Support	\$43,197,398 \$105 105 24(28,783,387.00	40,581.00	40,754,484.00	13,411,794.00	4,422,886.00	51,330,386.00	16,658,364.00	14,008,528.00	1,110,557.00	848,090.00	5,498,212.00	\$220,064,667
Academic Administration Total	\$105,195,346 \$659,556,293	44,055,225.00 \$448,740,827	21,392,037.00 \$101,957,580	65,824,978.00 \$387,318,682	40,685,554.00 \$201,158,760	15,257,259.00 \$77,020,095	35,496,784.00 \$446,137,509	60,841,789.00 \$350,456,864	12,660,722.00 \$131,833,345	15,701,501.00 \$107,769,465	1,170,365.00 \$15,735,111	3,806,732.00 \$20,127,113	\$422,088,292 \$2,947,811,64 4
Total	ψ 0 59,550 ,2 95	ψ110,710,027	ψ101,937,900	<i>\$307,310,002</i>	\$ 201,130,700	<i>\$77,</i> 020, 093	φ 11 0,107,509	\$330 ,1 30,001	ψ131,033,343	\$107,709, 1 03	φ 1 3,733,111	ψ20,127,113	ψ2,947,011,044
Academic Infrastructure Support Orgs.													
Positions Cost	0.00 655,986.00	0.00 0.00	0.00 0.00	13.24 2,779,694.00	9.52 703,187.00	0.00 0.00	0.00 0.00	0.00 0.00	0.00 0.00	0.00 0.00	0.00 0.00	0.00 0.00	22.76 \$4,138,867
Institutes & Research Centers													
Positions	116.86	31.00	11.00	43.88	110.37	79.21	75.18	117.69	11.08	17.06	0.00	6.07	619.40
Cost	\$9,823,812	\$11,502,489	\$859,680	\$7,200,272	\$13,489,617	\$13,259,104	\$13,220,209	\$13,841,287	\$1,367,843	\$3,413,306	\$0	1,166,324.00	\$89,143,943
Plant Operations & Maintenance													
Positions	471.52	444.96	189.82	340.15	119.55	98.95	335.61	372.47	190.54	43.50	31.40	11.00	2,649.47
Plant Administration	4,585,204.00	15,686,922.00	4,260,925.00	4,909,743.00	3,431,699.00	1,543,408.00	6,928,904.00	5,014,298.00	1,661,303.00	4,135,419.00	634,905.00	3,386,820.00	\$56,179,550
Utilities	34,347,974.00	27,004,433.00	8,640,093.00	25,288,748.00	10,526,877.00	5,380,958.00	20,233,383.00	19,219,064.00	6,934,337.00	5,464,469.00	1,347,825.00	0.00	\$164,388,161
Building Maintenance	18,163,359.00	15,707,975.00	3,218,442.00	17,576,392.00	5,261,101.00	2,780,840.00	14,672,545.00	25,590,290.00	10,755,376.00	7,111,828.00	5,008,047.00	195,653.00	\$126,041,848
Custodial Services	19,084,329.00	19,266,757.00	3,778,929.00	12,713,537.00	9,605,788.00	3,178,561.00	13,236,051.00	13,736,244.00	4,234,558.00	2,101,348.00	1,616,008.00	0.00	\$102,552,110
Total	\$76,180,866	\$77,666,087	\$19,898,389	\$60,488,420	\$28,825,465	\$12,883,767	\$55,070,883	\$63,559,896	\$23,585,574	\$18,813,064	\$8,606,785	\$3,582,473	\$449,161,669
Admin. Direction & Support Services													
Positions	664.32	457.46	265.17	490.52	378.33	129.80	735.23	451.21	213.43	256.78	62.83	83.39	4,188.47
General Administration	82,870,708.00	64,523,017.00	36,969,987.00	81,020,190.00	46,443,934.00	17,493,754.00	100,417,643.00	59,180,152.00	25,014,843.00	43,136,267.00	9,625,678.00	9,802,325.00	\$576,498,498
Radio/TV													
Positions	11.82	16.13	0.00	10.50	0.00	6.52	37.00	0.00	0.00	7.65	0.00	0.00	89.62
Public Broadcasting Services	\$723,696	\$2,033,064	\$0	\$1,249,176	\$0	\$696,388	\$1,347,239	\$0	\$0	\$905,195	\$0	\$0	\$6,954,758
Library/Audio Visual													
Positions	233.27	115.92	66.90	110.55	105.24	36.35	152.82	130.32	43.89	34.00	13.40	2.00	1,044.66
Libraries	\$31,762,434	\$20,476,333	\$5,647,410	\$19,658,464	\$11,013,985	\$4,218,347	\$16,476,527	\$17,604,508	\$4,681,562	\$5,139,052	\$1,282,925	597,141.00	\$138,558,688
Audio Visual Services	\$3,485	\$0	\$0	\$0	\$339,114	\$0	\$1,339,353	\$2,441,399	\$0	\$0	\$116,724	0.00	\$4,240,075
Total	\$31,765,919	\$20,476,333	\$5,647,410	\$19,658,464	\$11,353,099	\$4,218,347	\$17,815,880	\$20,045,907	\$4,681,562	\$5,139,052	\$1,399,649	\$597,141	\$142,798,763
Museums & Galleries													
Positions	123.18	36.28	3.90	0.00	3.00	0.00	0.00	49.32	0.00	0.00	0.00	0.00	215.68
Cost	15,624,134.00	3,337,331.00	411,498.00	198,375.00	216,520.00	0.00	0.00	4,152,113.00	461,553.00	0.00	0.00	0.00	\$24,401,524
Student Services													
Positions	286.80	269.98	99.34	298.88	258.32	80.61	224.59	282.00	147.55	147.00	52.85	40.61	2,188.53
EEO/Minority Students	\$0	\$0	\$0	\$0	\$0	\$0	\$0	\$0	\$0	\$0	\$0	\$0	\$0
Financial Aid	\$28,257,006	\$34,954,627	\$5,280,314	\$35,588,171	\$15,666,936	\$0	\$50,302,264	\$44,119,029	\$5,239,887	\$3,505,905	\$2,907,168	\$241	\$225,821,548
Career Placement	\$0	\$0	\$0	\$0	\$0	\$0	\$0	\$0	\$0	\$0	\$0	\$0	\$0
Other Student Services	\$31,414,640	\$30,454,375	\$9,576,244	\$31,486,051	\$17,845,096	\$9,544,147	\$19,696,143	\$22,781,692	\$17,934,810	\$15,999,614	\$6,182,863	\$5,649,533	\$218,565,208
Total	\$59,671,646	\$65,409,002	\$14,856,558	\$67,074,222	\$33,512,032	\$9,544,147	\$69,998,407	\$66,900,721	\$23,174,697	\$19,505,519	\$9,090,031	\$5,649,774	\$444,386,756
Intercollegiate Athletics													
Positions	0.00	0.00	6.55	2.54	0.00	9.98	0.00	0.00	0.00	0.00	0.00	0.00	19.07
E&G - Title IX	\$0 \$27(772)	\$0 \$0	\$1,839,549	\$404,998	\$56,156	\$729,967 \$100.016	\$0 \$0	\$0 \$0	\$144,581	\$0	\$0 \$0	0.00	\$3,175,251
E&G - Other	\$376,773	\$0	\$0	\$175,000	\$170,081	\$109,916	\$0	\$0	\$0	\$0	\$0	0.00	\$831,770
Total Education & General	\$937,249,833	\$693,688,150	\$182,440,651	\$627,567,493	\$335,928,851	\$135,955,485	\$704,007,770	\$578,136,940	\$210,263,998	\$198,681,868	\$44,457,254	\$40,925,150	\$4,689,303,443
		3,822.20	1,521.68	3,531.70	2,581.96	992.73	4,261.14	4,045.16	1,447.26	1,171.59	262.11	265.31	29,797.65

State University System Education and General 2022-23 Percent of Budget Allocated by Activity

	UF	FSU	FAMU	USF	FAU	UWF	UCF	FIU	UNF	FGCU	NCF	FPU
Instruction & Research												
General Academic Instruction	49.14%	45.41%	42.61%	40.54%	39.69%	41.10%	42.91%	40.95%	46.21%	43.28%	30.85%	24.66%
Individual or Project Research	5.07%	6.94%	0.13%	2.22%	2.17%	0.37%	5.48%	4.37%	2.08%	0.46%	0.00%	1.43%
Public Service	0.15%	0.06%	0.23%	0.04%	0.25%	0.26%	0.30%	0.07%	0.07%	0.26%	0.00%	0.00%
Academic Advising	0.17%	1.77%	1.16%	1.93%	1.66%	0.46%	2.35%	1.82%	1.66%	1.78%	0.00%	0.35%
Computing Support	4.61%	4.15%	0.02%	6.49%	3.99%	3.25%	7.29%	2.88%	6.66%	0.56%	1.91%	13.43%
Academic Administration	11.22%	6.35%	11.73%	10.49%	12.11%	11.22%	5.04%	10.52%	6.02%	7.90%	2.63%	9.30%
Total	70.37%	64.69%	55.89%	61.72%	59.88%	56.65%	63.37%	60.62%	62.70%	54.24%	35.39%	49.18%
Acad. Infrastructure Support Orgs.												
Total	0.07%	0.00%	0.00%	0.44%	0.21%	0.00%	0.00%	0.00%	0.00%	0.00%	0.00%	0.00%
Institutes & Research Centers												
Total	1.05%	1.66%	0.47%	1.15%	4.02%	9.75%	1.88%	2.39%	0.65%	1.72%	0.00%	2.85%
Plant Operations & Maintenance												
Plant Administration	0.49%	2.26%	2.34%	0.78%	1.02%	1.14%	0.98%	0.87%	0.79%	2.08%	1.43%	8.28%
Utilities	3.66%	3.89%	4.74%	4.03%	3.13%	3.96%	2.87%	3.32%	3.30%	2.75%	3.03%	0.00%
Building Maintenance	1.94%	2.26%	1.76%	2.80%	1.57%	2.05%	2.08%	4.43%	5.12%	3.58%	11.26%	0.48%
Custodial Services	2.04%	2.78%	2.07%	2.03%	2.86%	2.34%	1.88%	2.38%	2.01%	1.06%	3.63%	0.00%
Total	8.13%	11.20%	10.91%	9.64%	8.58%	9.48%	7.82%	10.99%	11.22%	9.47%	19.36%	8.75%
Admin. Dir. & Support Services												
General Administration	8.84%	9.30%	20.26%	12.91%	13.83%	12.87%	14.26%	10.24%	11.90%	21.71%	21.65%	23.95%
Radio/TV												
Public Broadcasting Services	0.08%	0.29%	0.00%	0.20%	0.00%	0.51%	0.19%	0.00%	0.00%	0.46%	0.00%	0.00%
Library/Audio Visual												
Libraries	3.39%	2.95%	3.10%	3.13%	3.28%	3.10%	2.34%	3.05%	2.23%	2.59%	2.89%	1.46%
Audio Visual Services	0.00%	0.00%	0.00%	0.00%	0.10%	0.00%	0.19%	0.42%	0.00%	0.00%	0.26%	0.00%
Total	3.39%	2.95%	3.10%	3.13%	3.38%	3.10%	2.53%	3.47%	2.23%	2.59%	3.15%	1.46%
Museums & Galleries												
Total	1.67%	0.48%	0.23%	0.03%	0.06%	0.00%	0.00%	0.72%	0.22%	0.00%	0.00%	0.00%
Student Services												
EEO/Minority Students	0.00%	0.00%	0.00%	0.00%	0.00%	0.00%	0.00%	0.00%	0.00%	0.00%	0.00%	0.00%
Financial Aid	3.01%	5.04%	2.89%	5.67%	4.66%	0.00%	7.15%	7.63%	2.49%	1.76%	6.54%	0.00%
Career Placement	0.00%	0.00%	0.00%	0.00%	0.00%	0.00%	0.00%	0.00%	0.00%	0.00%	0.00%	0.00%
Other Student Services	3.35%	4.39%	5.25%	5.02%	5.31%	7.02%	2.80%	3.94%	8.53%	8.05%	13.91%	13.80%
Total	6.37%	9.43%	8.14%	10.69%	9.98%	7.02%	9.94%	11.57%	11.02%	9.82%	20.45%	13.81%
Intercollegiate Athletics												
E&G - Title IX	0.00%	0.00%	1.01%	0.06%	0.02%	0.54%	0.00%	0.00%	0.07%	0.00%	0.00%	0.00%
E&G - Other	0.04%	0.00%	0.00%	0.03%	0.05%	0.08%	0.00%	0.00%	0.00%	0.00%	0.00%	0.00%
Total Educational & General	100.00%	100.00%	100.00%	100.00%	100.00%	100.00%	100.00%	100.00%	100.00%	100.00%	100.00%	100.00%

Beginning with FY 2021-22 Operating Budget reporting for University of Florida (UF) federal trust funds associated with IFAS and UF-Health are no longer included in education and general reports. The activities associated with these trust funds are now reported in the Contracts & Grants and Auxiliaries budget entities. Refer to the Operating Budget Summary Publication overview section for details.

State University System **Education and General** 2023-2024 Estimated Expenditures By Program Activity

	UF	FSU	FAMU	USF	FAU	UWF	UCF	FIU	UNF	FGCU	NCF	FPU	SUS
Instruction & Research													~
Positions	3,799.45	2,805.66	883.63	2,261.66	1,618.22	592.08	2,937.75	2,610.70	840.77	701.36	112.40	143.18	19,306.8
General Academic Instruction	\$432,127,496	\$359,695,949	\$94,147,349	\$293,518,009	\$136,650,296	\$63,123,483	\$331,696,077	\$313,388,569	\$111,873,059	\$92,352,945	\$14,274,681	\$13,616,437	2,256,464,35
Individual or Project Research	\$39,524,190	\$57,748,897	\$356,891	\$7,775,755	\$5,617,913	\$458,938	\$23,187,316	\$19,909,885	\$3,839,138	\$618,050	\$0	\$82,500	159,119,47
Public Service	\$1,355,270	\$383,704	\$405,820	\$0	\$522,677	\$169,905	\$2,339,668	\$58,678	\$148,768	\$401,429	\$0	\$0	5,785,91
Academic Advising	\$3,094,404	\$13,792,466	\$3,837,886	\$12,976,067	\$5,462,176	\$626,519	\$41,520,983	\$15,509,149	\$4,835,282	\$2,751,237	\$0	\$0	104,406,16
Computing Support	\$42,523,122	\$25,780,005	\$65,000	\$40,771,834	\$12,269,616	\$4,506,530	\$43,351,033	\$13,693,679	\$11,507,422	\$808,741	\$971,285	\$9,112,473	205,360,74
Academic Administration	\$154,247,305	\$41,621,073	\$24,575,023	\$80,644,202	\$45,613,524	\$16,680,315	\$43,309,768	\$66,381,554	\$19,725,366	\$11,638,079	\$1,396,982	\$7,105,113	512,938,30
Total	\$672,871,787	\$499,022,094	\$123,387,969	\$435,685,867	\$206,136,202	\$85,565,690	\$485,404,845	\$428,941,514	\$151,929,035	\$108,570,481	\$16,642,948	\$29,916,523	\$3,244,074,95
Academic Infrastructure Support (Orgs.												
Positions	0.00	0.00	0.00	10.09	7.64	0.00	0.00	0.00	0.00	0.00	0.00	0.00	17.7
Cost	\$655,935	\$0	\$0	\$1,272,197	\$515,740	\$0	\$0	\$0	\$0	\$0	\$0	\$0	\$2,443,87
Institutes & Research Centers													
Positions	53.77	44.88	11.00	53.39	115.36	79.45	64.02	116.50	11.08	16.31	0.00	9.10	574.8
Cost	\$8,824,653	\$26,247,633	\$1,032,410	\$9,480,792	\$9,778,375	\$15,973,440	\$12,361,582	\$12,837,982	\$1,459,746	\$2,405,120	\$0	\$3,399,846	\$103,801,57
Plant Operations & Maintenance													
Positions	467.34	550.96	189.82	353.55	119.55	97.95	353.43	372.47	190.54	44.40	32.40	11.00	2,783.4
Plant Administration	\$5,429,995	\$11,041,175	\$4,920,423	\$7,088,274	\$4,653,656	\$1,657,706	\$748,158	\$4,693,830	\$11,134,821	\$2,429,660	\$809,667	\$2,897,877	\$57,505,24
Utilities	\$35,287,433	\$30,497,546	\$9,038,537	\$24,616,416	\$8,987,347	\$5,293,762	\$5,097,419	\$16,991,688	\$5,143,383	\$6,266,551	\$2,773,804	\$1,294,220	\$151,288,10
Building Maintenance	\$15,513,123	\$14,416,752	\$2,323,286	\$7,771,398	\$6,488,788	\$2,194,063	\$0	\$11,223,886	\$1,565,770	\$2,207,542	\$1,025,056	\$328,200	\$65,057,86
Custodial Services	\$19,378,297	\$21,690,601	\$4,589,759	\$13,475,934	\$8,317,407	\$3,387,291	\$46,771	\$13,566,515	\$958,527	\$2,440,917	\$1,697,883	\$0	\$89,549,90
Total	\$75,608,848	\$77,646,074	\$20,872,005	\$52,952,022	\$28,447,198	\$12,532,822	\$5,892,348	\$46,475,919	\$18,802,501	\$13,344,670	\$6,306,410	\$4,520,297	\$363,401,11
Admin. Direction & Support Serv	ices												
Positions	593.41	533.73	268.15	519.82	441.27	134.28	970.92	464.98	213.43	256.67	74.42	72.15	4,543.2
General Administration	\$237,655,332	\$189,966,239	\$48,763,011	\$103,934,456	\$81,804,010	\$47,530,874	\$136,113,518	\$56,641,033	\$40,128,474	\$83,436,411	\$32,477,067	27,446,822.00	\$1,085,897,24
Radio/TV													
Positions	5.24	19.76	0.00	7.82	0.00	6.80	39.00	0.00	0.00	7.65	0.00	0.00	86.2
Public Broadcasting Services	\$688,839	\$2,218,542	\$0	\$907,610	\$0	\$701,104	\$1,605,435	\$0	\$0	\$517,197	\$0	\$0	\$6,638,72
Library/Audio Visual													
Positions	232.10	126.13	67.90	117.68	104.24	36.35	122.29	130.32	43.89	35.00	14.40	1.00	1,031.3
Libraries	\$33,146,785	\$21,117,279	\$5,754,925	\$19,336,533	\$10,473,790	\$4,401,048	\$16,846,494	\$17,444,264	\$5,478,627	\$4,617,155	\$1,351,977	\$329,486	\$140,298,36
Audio Visual Services	\$0	\$0	\$0	\$0	\$353,557	\$0	\$1,410,032	\$2,579,576	\$0	\$0	\$131,731	\$0	\$4,474,89
Total	\$33,146,785	\$21,117,279	\$5,754,925	\$19,336,533	\$10,827,347	\$4,401,048	\$18,256,526	\$20,023,840	\$5,478,627	\$4,617,155	\$1,483,708	\$329,486	\$144,773,25
Museums & Galleries													
Positions	134.71	43.16	3.90	0.00	3.00	0.00	0.00	50.67	0.00	0.00	0.00	0.00	235.4
Cost	\$14,995,872	\$3,712,905	\$431,902	\$0	\$218,141	\$0	\$0	\$4,588,845	\$14,500.00	\$0.00	\$0.00	\$0.00	\$23,962,16
Student Services													
Positions	303.99	296.04	99.34	313.10	246.90	81.82	234.37	282.21	147.55	129.33	61.12	42.68	2,238.4
EEO/Minority Students	\$0	\$0	\$0 \$0	\$0	\$0	\$0 \$0	\$0	\$0	\$0	\$0	\$0	\$0	#220 0 5 1 00
Financial Aid	\$23,055,135	\$29,112,770	\$6,465,964	\$31,494,211	\$30,142,088	\$0 \$0	\$43,303,590	\$40,689,464	\$6,929,791	\$3,475,205	\$6,233,685	\$50,000	\$220,951,90
Career Placement Other Student Services	\$0 \$27,573,013	\$0 \$30,115,398	\$0 \$10,064,413	\$0 \$35,314,637	\$0 \$17,452,822	\$0 \$9,820,079	\$0 \$21,554,452	\$0 \$23,950,805	\$0 \$20,912,008	\$0 \$13,030,478	\$0 \$7,411,566	\$0 \$5,851,704	9 \$223,051,35
Total	\$50,628,148	\$50,115,598 \$59,228,168	\$10,004,413 \$16,530,377	\$66,808,848	\$47,594,910	\$9,820,079 \$9,820,079	\$64,858,042	\$64,640,269	\$20,912,008 \$27,841,799	\$15,050,478 \$16,505,683	\$13,645,251	\$5,901,704	\$444,003,27
								, , , , , ,		,			, , , , , , , , , , , , , , , , , , , ,
Intercollegiate Athletics	1	0.00	6.55	2.54	0.00	9.95	0.00	0.00	0.00	0.00	0.00	0.00	19.0
Positions	0.00	0.00											
Positions E&G - Title IX	\$0	\$0	\$1,810,393	\$399,716	\$56,156	\$740,376	\$0	\$0	\$144,581	\$ 0	\$0	\$0	
Positions				\$399,716 \$175,000	\$56,156 \$170,081	\$740,376 \$78,724	\$0 \$0	\$0 \$0	\$144,581 \$0	\$0 \$0	\$0 \$0	\$0 \$0	\$3,151,22 \$800,57
Positions E&G - Title IX	\$0	\$0	\$1,810,393								\$0 \$0 \$70,555,384		

Beginning with FY 2021-22 Operating Budget reporting for University of Florida (UF) federal trust funds associated with IFAS and UF-Health are no longer included in education and general reports. The activities associated with these trust funds are now reported in the Contracts & Grants and Auxiliaries budget entities. Refer to the Operating Budget Summary Publication overview section for details.

State University System Education and General 2023-2024 Percent of Budget

	UF	FSU	FAMU	USF	FAU	UWF	UCF	FIU	UNF	FGCU	NCF	FPU
Instruction & Research												
General Academic Instruction	39.45%	40.91%	43.07%	42.48%	35.44%	35.59%	45.78%	49.42%	45.51%	40.26%	20.23%	19.04%
Individual or Project Research	3.61%	6.57%	0.16%	1.13%	1.46%	0.26%	3.20%	3.14%	1.56%	0.27%	0.00%	0.12%
Public Service	0.12%	0.04%	0.19%	0.00%	0.14%	0.10%	0.32%	0.01%	0.06%	0.17%	0.00%	0.00%
Academic Advising	0.28%	1.57%	1.76%	1.88%	1.42%	0.35%	5.73%	2.45%	1.97%	1.20%	0.00%	0.00%
Computing Support	3.88%	2.93%	0.03%	5.90%	3.18%	2.54%	5.98%	2.16%	4.68%	0.35%	1.38%	12.74%
Academic Administration	14.08%	4.73%	11.24%	11.67%	11.83%	9.41%	5.98%	10.47%	8.02%	5.07%	1.98%	9.94%
Total	61.42 %	56.76%	56.45%	63.06%	53.47%	48.25%	67.00%	67.64 %	61.81 %	47.33%	23.59%	41.83%
			001070	00.0070		10.20 / 0	07.0070	0710170	01.0170	17.0070		11.00 / 0
Acad. Infrastructure Support Organizations												
Total	0.06%	0.00%	0.00%	0.18%	0.13%	0.00%	0.00%	0.00%	0.00%	0.00%	0.00%	0.00%
Institutes & Research Centers												
Total	0.81%	2.99 %	0.47%	1.37%	2.54%	9.01%	1.71%	2.02%	0.59%	1.05%	0.00%	4.75%
Plant Operations & Maintenance												
Plant Administration	0.50%	1.26%	2.25%	1.03%	1.21%	0.93%	0.10%	0.74%	4.53%	1.06%	1.15%	4.05%
Utilities	3.22%	3.47%	4.14%	3.56%	2.33%	2.99%	0.70%	2.68%	2.09%	2.73%	3.93%	1.81%
Building Maintenance	1.42%	1.64%	1.06%	1.12%	1.68%	1.24%	0.00%	1.77%	0.64%	0.96%	1.45%	0.46%
Custodial Services	1.77%	2.47%	2.10%	1.95%	2.16%	1.91%	0.01%	2.14%	0.39%	1.06%	2.41%	0.00%
Total	6.90%	8.83%	9.55%	7.66%	7.38%	7.07%	0.81%	7.33%	7.65%	5.82%	8.94%	6.32%
Admin. Dir. & Support Services												
General Administration	21.69%	21.61%	22.31%	15.04%	21.22%	26.80%	18.79%	8.93%	16.33 %	36.37%	46.03%	38.38%
Radio/TV Public Proodcosting Comvises	0.06%	0.25%	0.00%	0.13%	0.00%	0.40%	0.22%	0.00%	0.00%	0.23%	0.00%	0.00%
Public Broadcasting Services	0.06%	0.25%	0.00%	0.15%	0.00%	0.40%	0.22%	0.00%	0.00%	0.23%	0.00%	0.00%
Library/Audio Visual												
Libraries	3.03%	2.40%	2.63%	2.80%	2.72%	2.48%	2.33%	2.75%	2.23%	2.01%	1.92%	0.46%
Audio Visual Services	0.00%	0.00%	0.00%	0.00%	0.09%	0.00%	0.19%	0.41%	0.00%	0.00%	0.19%	0.40%
Total	3.03%	2.40 %	2.63%	2.80 %	2.81 %	2.48%	2.52%	3.16%	2.23%	2.01 %	2.10 %	0.00%
10(a)	3.0370	2.40 /0	2.0370	2.0070	2.01 /0	2.4070	2.3270	5.1070	2.2370	2.0170	2.1070	0.40 / (
Museums & Galleries												
Total	1.37%	0.42%	0.20%	0.00%	0.06%	0.00%	0.00%	0.72%	0.01%	0.00%	0.00%	0.00%
	1.07 /0	0.12 /0	0.2070	0.0070	0.0070	0.0070	0.0070	0.7270	0.0170	0.0070	0.0070	0.0070
Student Services												
EEO/Minority Students	0.00%	0.00%	0.00%	0.00%	0.00%	0.00%	0.00%	0.00%	0.00%	0.00%	0.00%	0.00%
Financial Aid	2.10%	3.31%	2.96%	4.56%	7.82%	0.00%	5.98%	6.42%	2.82%	1.51%	8.84%	0.07%
Career Placement	0.00%	0.00%	0.00%	4.50% 0.00%	0.00%	0.00%	0.00%	0.00%	0.00%	0.00%	0.00%	0.00%
Other Student Services	2.52%	3.43%	4.60%	5.11%	4.53%	5.54%	2.98%	3.78%	8.51%	5.68%	10.50%	8.18%
Total	4.62%	6.74 %	7.56%	9.67%	12.34%	5.54%	8.95%	10.19%	11.33%	7.20 %	10.30 %	<u>8.25%</u>
				2.07 /0		0.01/0	0.0070	20.2970	11.00 /0		1,1,2,1,7,0	3.2 0 / (
Intercollegiate Athletics												
E&G - Title IX	0.00%	0.00%	0.83%	0.06%	0.01%	0.42%	0.00%	0.00%	0.06%	0.00%	0.00%	0.00%
E&G - Other	0.03%	0.00%	0.00%	0.03%	0.04%	0.04%	0.00%	0.00%	0.00%	0.00%	0.00%	0.00%
Total Education & General	100.00%	100.00%	100.00%	100.00%	100.00%	100.00%	100.00%	100.00%	100.00%	100.00%	100.00%	100.00%

Beginning with FY 2021-22 Operating Budget reporting for University of Florida (UF) federal trust funds associated with IFAS and UF-Health are no longer included in education and general reports. The activities associated with these trust funds are now reported in the Contracts & Grants and Auxiliaries budget entities. Refer to the Operating Budget Summary Publication overview section for details.

University of Florida	2018-19		2019-20		2020-21		2021-22		Actual 2022		Estimated 20	
eniversity of Florida	Expenditures	% of total	Expenditures	% of total	Expenditures	% of total	Expenditures	% of total	Expenditures	% of total	Expenditures	% of total
Instruction & Research												
Positions	3,635.14		3,626.69		3,640.81		4,010.97		3,987.04		3,799.45	
General Academic Instruction	\$421,987,885	51.97%	\$440,903,860	46.74%	\$434,936,034	50.85%	\$445,393,057	50.80%	\$460,556,920		\$432,127,496	39.45%
Individual or Project Research	\$36,173,131	4.45%	\$43,507,608	4.61%	\$37,165,790	4.35%	\$41,282,218		\$47,539,713	5.07%	\$39,524,190	3.61%
Public Service	\$1,321,576	0.16%	\$7,856,072	0.83%	\$1,448,758	0.17%	\$1,370,084	0.16%	\$1,448,322		\$1,355,270	0.12%
Academic Advising	\$545,923	0.07%	\$1,090,875	0.12%	\$1,416,021	0.17%	\$770,699		\$1,618,594		\$3,094,404	0.28%
Computing Support	\$33,826,386	4.17%	\$49,419,139	5.24%	\$35,762,741	4.18%	\$39,578,891	4.51%	\$43,197,398		\$42,523,122	3.889
Academic Administration Total	\$93,751,496 \$587,606,397	11.55% 72.36 %	\$86,512,732 \$629,290,286	9.17% 66.70%	\$92,379,724 \$603,109,068	10.80% 70.51%	\$97,157,947 \$625,552,896	11.08% 71.34%	\$105,195,346 \$659,556,293		\$154,247,305 \$672,871,787	14.089 61.429
	+		+,,		+,	/ *	+,	/ •	+,,		+	
Academic Infrastructure Support Orgs.	0.00		0.00		0.00		0.00					
Positions	0.00	0.000/	0.00		0.00	0.000/	0.00					0.060
Cost	\$721,914	0.09%	\$669,628	0.07%	\$655,775	0.08%	\$656,095	0.07%	\$655,986	0.07%	\$655,935	0.06%
Institutes & Research Centers												
Positions	41.40		46.53		43.21		59.62		116.86		53.77	
Cost	\$6,894,229	0.85%	\$8,437,669	0.89%	\$7,889,678	0.92%	\$9,891,799	1.13%	\$9,823,812	1.05%	\$8,824,653	0.81%
Plant Operations & Maintenance												
Positions	493.51		498.50		484.92		481.03		471.52		467.34	
Plant Administration	\$3,640,581	0.45%	\$13,973,132	1.48%	\$3,297,990	0.39%	\$3,300,974	0.38%	\$4,585,204	0.49%	\$5,429,995	0.50%
Utilities	\$27,545,270	3.39%	\$31,097,949	3.30%	\$24,228,887	2.83%	\$26,054,178		\$34,347,974		\$35,287,433	3.22%
Building Maintenance	\$14,259,217	1.76%	\$41,106,537	4.36%	\$37,758,301	4.41%	\$26,534,345		\$18,163,359		\$15,513,123	1.42%
Custodial Services	\$16,325,768	2.01%	\$16,865,207	1.79%	\$17,328,703	2.03%	\$17,225,548		\$19,084,329		\$19,378,297	1.77%
Total	\$61,770,836	7.61%	\$103,042,825	10.92%	\$82,613,881	9.66%	\$73,115,045		\$76,180,866		\$75,608,848	6.90%
Administrative Dir. & Support Services												
Positions	544.34		549.8		576.84		561.99		664.32		593.41	
General Administration	\$59,798,745	7.36%	\$87,540,808	9.28%	\$69,138,785	8.08%	\$68,299,351	7.79%	\$82,870,708	8.84%	\$237,655,332	21.69%
Radio/TV												
Positions	12.37		14.48		10.80		9.32		11.82		5.24	
Public Broadcasting Services	\$1,237,811	0.15%	\$631,895	0.07%	\$1,161,010	0.14%	\$1,486,450	0.17%	\$723,696	0.08%	\$688,839	0.06%
Library/Audio Visual												
Positions	247.64		243.49		239.84		229.80		233.27		232.10	
Libraries	\$31,100,048	3.83%	\$33,795,283	3.58%	\$29,678,252		\$33,435,891	3.81%	\$31,762,434		\$33,146,785	3.03%
Audio Visual Services	\$4,373	0.00%	\$1,649	0.00%	\$0		\$1,258		\$3,485		\$0	0.00%
Total	\$31,104,421	3.83%	\$33,796,932		\$29,678,252		\$33,437,149		\$31,765,919		\$33,146,785	3.03%
Museume & Callering												
Museums & Galleries Positions	112.60		119.37		122.55		122.22		123.18		134.71	
Cost	\$13,736,771	1.69%	\$14,538,326	1.54%	\$14,246,752		\$14,880,127		\$15,624,134		\$14,995,872	1.37%
Stradaut Coursian												
Student Services EEO/Minority Students												
Positions	0.00		0.00		0.00							
Cost	\$0	0.00%	\$0	0.00%	\$0	0.00%		0.00%		0.00%		0.00%
Financial Aid	ΨŪ	0.0070	40	0.0070	ΨŪ	0.0070		0.0070		0.0070		5.007
Positions	55.34		47.68		49.62		3.83		3.95		2.91	
Cost	\$16,985,212	2.09%	\$19,123,411	2.03%	\$18,424,419	2.15%	\$20,782,609	2.37%	\$28,257,006	3.01%	\$23,055,135	2.10%
Career Placement	<i><i><i><i></i></i></i></i>	0770	<i><i><i><i><i><i><i><i>ϕ</i></i></i></i> = <i><i><i>ϕ</i> / 111</i></i></i></i></i></i>		÷ 10, 12 1, 117		<i><i><i><i><i></i></i></i></i></i>		<i><i><i><i></i></i></i></i>	0.01/0	<i><i><i>q</i>_0,000,100</i></i>	/
Positions	19.68		20.22		20.68							

University of Florida	2018-19		2019-20		2020-21		2021-22		Actual 2022	2-23	Estimated 202	23-24
University of Florida	Expenditures	% of total	Expenditures	% of total								
Cost	\$1,855,136	0.23%	\$1,828,815	0.19%	\$1,945,732	0.23%		0.00%		0.00%		0.00%
Other Student Services	ψ1,000,100	0.2070	ψ1,020,010	0.1770	ψ1,740,702	0.2070		0.0070		0.0070		0.007
Positions	211.05		222.98		230.01		305.28		282.85		301.08	
Cost	\$29,907,735	3.68%	\$44,114,394	4.68%	\$26,092,535	3.05%	\$28,360,034	3.23%	\$31,414,640	3.35%	\$27,573,013	2.52%
Summary Student Services												
Total Positions	286.07		290.88		300.31		309.11		286.80		303.99	
Total	\$48,748,083	6.00%	\$65,066,620	6.90%	\$46,462,686	5.43%	\$49,142,643	5.60%	\$59,671,646	6.37%	\$50,628,148	4.62%
Intercollegiate Athletics												
Positions	0.00		0.00		0.00		0.00		0.00		0.00	
E&G Cost - Title IX	\$0	0.00%	\$0	0.00%	\$0	0.00%	\$0	0.00%	\$0	0.00%	\$0	0.00%
E&G Cost - Other	\$384,462	0.05%	\$384,462	0.04%	\$384,462	0.04%	\$376,773	0.04%	\$376,773	0.04%	\$376,773	0.03%
Total Educational & General	\$812,003,669	100.00%	\$943,399,451	100.00%	\$855,340,349	100.00%	\$876,838,328	100.00%	\$937,249,833	100.00%	\$1,095,452,972	100.00%
Total Positions	5,373.07		5,389.74		5,419.28		5,784.06		5,894.81		5,590.01	

Elonido Stato University	2018-19		2019-20)	2020-21		2021-22		Actual 202	2-23	Estimated 20	23-24
Florida State University	Expenditures	% of total	Expenditures	% of total	Expenditures	% of total	Expenditures	% of total	Expenditures	% of total	Expenditures	% of tota
Instantion & Descent												
Instruction & Research	0 (5(54		0 (00 10		2 70((0		0 501 55		2 450 45			
Positions	2,676.74	46 40%	2,630.13		2,706.68	40 70 %	2,701.75	47 000/	2,450.47	45 41.0/	2,805.66	40.01
General Academic Instruction	\$291,609,504	46.42%	\$304,806,221		\$297,980,809	49.73%	305,919,922.00	47.88%	\$315,007,562		\$359,695,949	
Individual or Project Research	\$44,717,191	7.12%	\$25,063,335		\$23,601,007	3.94%	\$28,558,282	4.47%	\$48,171,408		\$57,748,897	
Public Service	\$2,162,738	0.34%	\$964,421		\$394,127 \$0,174,220	0.07%	\$430,481	0.07%	\$410,489 \$12,212,756		\$383,704	
Academic Advising	\$7,363,671	1.17%	\$9,230,230		\$9,174,220	1.53%	\$9,796,748	1.53%	\$12,312,756		\$13,792,466	
Computing Support	\$23,217,471	3.70%	\$26,568,748		\$24,958,928	4.17%	\$31,963,076	5.00%	\$28,783,387		\$25,780,005	
Academic Administration Total	\$38,197,387 \$407,267,962	6.08% 64.83%	\$36,861,989 \$403,494,944		\$39,182,717 \$395,291,808	6.54% 65.97%	\$40,054,850 \$416,723,359	6.27% 65.22%	\$44,055,225 \$448,740,827		\$41,621,073 \$499,022,094	
	¢107,207,502	01.0070	¢100/151/511	0011070	\$030 ,_ 3 _, 000	00131 /0	¢110// = 0/007	00.2270	¢110)/ 10/0 _ /	01.0970	\$ 199 70-1 709 1	
Academic Infrastructure Support Orgs. Positions	0.00		0.00				0.00		0.00		0.00	
Cost	\$0	0.00%	\$0	0.00%	\$0	0.00%	\$0	0.00%	\$0	0.00%	\$0	0.00
Institutes & Research Centers Positions	12.03		11.97		14.00		27.78		31		44.88	
Cost	\$2,130,083	0.34%	\$2,164,284	0.36%	\$2,439,824	0.41%	\$5,900,041	0.92%	\$11,502,489	1.66%	\$26,247,633	2.99
Plant Organizana & Maintanana												
Plant Operations & Maintenance Positions	588.79		574.09		578.27		569.18		444.96		550.96	
Plant Administration	\$10,341,848	1.65%	\$10,118,309	1.67%	\$9,218,693	1.54%	\$11,400,238	1.78%	\$15,686,922	2.26%	\$11,041,175	1.26
Utilities	\$22,246,980	3.54%	\$25,314,913		\$25,779,907	4.30%	\$25,696,905	4.02%	\$27,004,433		\$30,497,546	
Building Maintenance	\$15,459,723	2.46%	\$14,120,194		\$14,329,239	4.30 % 2.39%	\$15,628,812	4.02 % 2.45%	\$15,707,975		\$14,416,752	
Custodial Services	\$16,635,577	2.40%	\$16,875,054		\$15,192,646	2.54%	\$15,643,711	2.45%	\$19,266,757		\$21,690,601	
Total	\$16,635,577	10.30%	\$66,428,470		\$15,192,646 \$64,520,485	10.77%	\$15,645,711	10.70%	\$19,200,737 \$77,666,087		\$77,646,074	
Admin. Dir. & Support Services												
Positions	520.8		527.72		532.42		528.04		457.46		533.73	
General Administration	\$70,513,763	11.22%	\$50,774,022		\$54,023,927	9.02%	\$60,436,549	9.46%	\$64,523,017	9.30%	\$189,966,239	
Radio/TV												
Positions	22.29		20.92		25.59		21.08		16.13		19.76	
Public Broadcasting Services	\$2,519,450	0.40%	\$2,665,828	0.44%	\$2,313,942	0.39%	\$2,189,637	0.34%	\$2,033,064	0.29%	\$2,218,542	
Library/Audio Visual												
Positions	151.03		147.22		147.47		145.61		115.92		126.13	
Libraries	\$20,917,106		\$20,809,449		\$20,039,719	3.34%	\$20,416,585	3.20%	\$20,476,333		\$21,117,279	
Audio Visual Services	\$0			0.00%	\$0	0.00%	\$0	0.00%	\$0		\$0	
Total	\$20,917,106		\$20,809,449		\$20,039,719		\$20,416,585	3.20%	\$20,476,333		\$21,117,279	
Museums & Galleries												
Positions	40.00		40.05		41.00		39.83		36.28		43.16	
1 00110110												

Elevide State University	2018-19		2019-20		2020-21		2021-22		Actual 2022	2-23	Estimated 20	23-24
Florida State University	Expenditures	% of total										
Student Services												
EEO/Minority Students												
Positions	0.00		0.00									
Cost	\$0	0.00%	\$0	0.00%	\$0	0.00%	\$0	0.00%	\$0	0.00%	\$0	0.00%
Financial Aid												
Positions	26.00		22.50		22.50		0.00		0.00		0.00	
Cost	\$33,291,744	5.30%	\$27,902,977	4.62%	\$31,784,526	5.30%	\$34,056,296	5.33%	\$34,954,627	5.04%	\$29,112,770	3.31%
Career Placement												
Positions	31.73		31.72		31.64							
Cost	\$2,424,195	0.39%	\$2,591,458	0.43%	\$2,547,755	0.43%	\$0	0.00%		0.00%		0.00%
Other Student Services												
Positions	225.82		235.64		244.55		298.60		269.98		296.04	
Cost	\$21,327,343	3.39%	\$24,028,570	3.98%	\$22,596,670	3.77%	\$27,608,115	4.32%	\$30,454,375	4.39%	\$30,115,398	3.43%
Summary Student Services												
Total Positions	283.55		289.86		298.69		298.60		269.98		296.04	
Total	\$57,043,282	9.08%	\$54,523,005	9.02%	\$56,928,951	9.50%	\$61,664,411	9.65%	\$65,409,002	9.43%	\$59,228,168	6.74%
Intercollegiate Athletics												
Positions	0.00		0.00		0.00		0.00		0.00		0.00	
E&G Cost - Title IX	\$0	0.00%	\$0	0.00%	\$0	0.00%	\$0	0.00%	\$0	0.00%	\$0	0.00%
E&G Cost - Other	\$0	0.00%	\$0	0.00%	\$0	0.00%	\$0	0.00%	\$0	0.00%	\$0	0.00%
Total Educational & General Total Positions	\$628,209,781 4,295.23	100.00%	\$604,205,102 4,241.96	100.00%	\$599,198,090 4,344.12	100.00%	\$638,906,669 4,331.87	100.00%	\$693,688,150 3,822.20	100.00%	\$879,158,934 4,420.32	100.00%

Florida A&M University	2018-19)	2019-20)	2020-21	l	2021-22		Actual 202		Estimated 20)23-24
	Expenditures	% of total	Expenditures	% of total	Expenditures	% of total	Expenditures	% of total	Expenditures	% of total	Expenditures	% of total
Instruction & Research												
	770.07		810.83		796.66		819.14		879.00		883.63	
Positions General Academic Instruction	\$70,494,160	43.36%	\$10.85 \$78,019,245	41.60%	796.66 \$71,587,849	40.43%	\$19.14 \$72,537,463	40.65%	879.00 \$77,744,667	42.61%	883.83 \$94,147,349	43.07%
Individual or Project Research	\$70,494,100 \$271,344		\$259,739		\$71,307,849 \$271,308		\$72,557,463 \$257,560		\$242,998		\$356,891	
Public Service	\$308,862		\$483,039		\$554,192		\$382,420		\$424,405		\$405,820	
Academic Advising	\$1,553,536		\$1,938,665		\$2,116,423		\$1,944,842	1.09%	\$2,112,892		\$3,837,886	
Computing Support	\$229,242		\$101,714		\$83,752		\$70,653		\$40,581		\$65,000	
Academic Administration	\$15,626,254		\$19,115,253		\$19,461,888		\$19,609,002	10.99%	\$21,392,037		\$24,575,023	11.24%
Total	\$88,483,398		\$99,917,655		\$94,075,412		\$94,801,940		\$101,957,580		\$123,387,969	
Academic Infrastructure Support Orgs.												
Positions	0.00		0.00		0.00		0.00		0.00		0.00	
Cost	\$0	0.00%	\$0	0.00%	\$0	0.00%	\$0	0.00%	\$0	0.00%	\$0	0.00%
Institutes & Research Centers												
Positions	11.00		11.00		11.00		10.93		11.00)	11.00	
Cost	\$1,152,109	0.71%	\$1,074,881	0.57%	\$882,807	0.50%	\$872,117	0.49%	\$859,680	0.47%	\$1,032,410	0.47%
Plant Operations & Maintenance												
Positions	190.08		188.50		183.08		183.31		189.82		189.82	
Plant Administration	\$4,635,126	2.85%	\$5,127,504	2.73%	\$4,609,638	2.60%	\$4,706,288	2.64%	\$4,260,925	2.34%	\$4,920,423	2.25%
Utilities	\$8,113,427	4.99%	\$11,238,510	5.99%	\$8,413,062	4.75%	\$8,875,450	4.97%	\$8,640,093	4.74%	\$9,038,537	4.14%
Building Maintenance	\$3,758,867	2.31%	\$4,064,863	2.17%	\$4,322,946	2.44%	\$3,094,289	1.73%	\$3,218,442	1.76%	\$2,323,286	1.06%
Custodial Services	\$2,968,048	1.83%	\$3,222,274	1.72%	\$3,132,230	1.77%	\$3,555,526	1.99%	\$3,778,929	2.07%	\$4,589,759	2.10%
Total	\$19,475,468	11.98%	\$23,653,151	12.61%	\$20,477,876	11.57%	\$20,231,553	11.34%	\$19,898,389	10.91%	\$20,872,005	9.55%
Admin. Dir. & Support Services												
Positions	241.42		244.68		245.26		265.91		265.17	7	268.15	
General Administration	\$31,190,121	19.18%	\$36,121,303	19.26%	\$33,458,201	18.90%	\$35,147,623	19.70%	\$36,969,987	20.26%	\$48,763,011	22.31%
Radio/TV												
Positions	0.00		0.00		0.00		0.00		0.00		0.00	
Public Broadcasting Services	\$0	0.00%	\$0	0.00%	\$0	0.00%	\$0	0.00%	\$0	0.00%	\$0	0.00%
Library/Audio Visual												
Positions	67.80		66.90		66.90		67.90		66.90		67.90	
Libraries	\$6,360,765		\$7,283,150		\$6,797,435		\$6,031,152		\$5,647,410		\$5,754,925	
Audio Visual Services Total	\$0 \$6,360,765		\$0 \$7,283,150		\$6,797,435	0.00% 3.84 %	\$0 \$6,031,152		\$0 \$5,647,410		\$5,754,925	0.00%
			, ,,00				,				,	
Museums & Galleries Positions	4.00		4.00	1	4.19		4.19		3.90)	3.90	
Cost	\$353,370		\$380,333		\$377,398		\$212,183		\$411,498		\$431,902	
2031	<i>4000,010</i>	0.22/0	<i>4000,000</i>	0.2070	4011,090	U.#1/U	<i><i><i>q</i>=1=</i></i> <i>,</i> 100	0.14 /0	<i><i><i>qiiiiiiiiiiiii</i></i></i>	0.2070	\$101/70 2	0.20

Elorido A ? M Lloimoreita	2018-19	1	2019-20		2020-21		2021-22		Actual 2022	2-23	Estimated 202	23-24
Florida A&M University	Expenditures	% of total										
Student Services												
EEO/Minority Students												
Positions					0.00				0.00		0.00	
Cost		0.00%		0.00%	\$0	0.00%		0.00%	\$0	0.00%	\$0	0.00%
Financial Aid												
Positions	16.64		15.64		15.31		0.00		0.00		0.00	
Cost	\$9,813,097	6.04%	\$9,310,721	4.96%	\$10,815,308	6.11%	\$9,584,783	5.37%	\$5,280,314	2.89%	\$6,465,964	2.96%
Career Placement												
Positions	5.00		10.00		10.00				0.00		0.00	
Cost	\$349,577	0.21%	\$492,896	0.26%	\$642,190	0.36%		0.00%	\$0	0.00%	\$0	0.00%
Other Student Services												
Positions	72.59		93.28		96.28		125.43		99.34		99.34	
Cost	\$4,693,954	2.89%	\$7,850,031	4.19%	\$8,219,359	4.64%	\$9,763,595	5.47%	\$9,576,244	5.25%	\$10,064,413	4.60%
Summary Student Services												
Total Positions	94.23		118.92		121.59		125.43		99.34		99.34	
Total	\$14,856,628	9.14%	\$17,653,648	9.41%	\$19,676,857	11.11%	\$19,348,378	10.84%	\$14,856,558	8.14%	\$16,530,377	7.56%
Intercollegiate Athletics												
Positions	5.80		5.84		5.84		7.65		6.55		6.55	
E&G Cost - Title IX	\$723,625	0.45%	\$1,466,815	0.78%	\$1,315,239	0.74%	\$1,780,938	1.00%	\$1,839,549	1.01%	\$1,810,393	0.83%
E&G Cost - Other	\$0	0.00%	\$0	0.00%	\$0	0.00%	\$0	0.00%		0.00%		0.00%
Total Educational & General	\$162,595,484	100.00%	\$187,550,936	100.00%	\$177,061,225	100.00%	\$178,425,884	100.00%	\$182,440,651	100.00%	\$218,582,992	100.00%
Total Positions	1,384.40		1,450.67		1,434.52		1,484.46		1,521.68		1,530.29	

University of South Florida	2018-19)	2019-20)	2020-21		2021-22		Actual 2022	2-23	Estimated 20	23-24
Oniversity of South Florida	Expenditures	% of total	Expenditures	% of total	Expenditures	% of total	Expenditures	% of total	Expenditures	% of total	Expenditures	% of tota
Instruction & Research			0 010 00		0.057.05		0.11/ (0		0.001.44		0.0(1.((
Positions	2,325.71	41 11 0/	2,319.03	10.00%	2,257.35	45 (00)	2,116.62	44.000/	2,221.44		2,261.66	10 10
General Academic Instruction	233,655,860.00	41.11%	241,000,419.00	43.32%	\$245,059,855	45.62%	\$243,814,846	44.88%	\$254,430,754	40.54%	\$293,518,009	42.48
Individual or Project Research	17,350,947.00	3.05%	15,460,697.00	2.78%	\$15,544,734	2.89%	\$13,747,047	2.53%	\$13,947,308		\$7,775,755	1.13
Public Service	1,161,907.00	0.20%	100,041.00	0.02%	\$145,870 \$10,077,422	0.03%	\$529,908 \$11,215,(12	0.10%	\$227,469		¢12 076 067	0.00
Academic Advising	10,812,284.00	1.90%	10,764,725.00	1.94%	\$10,077,432	1.88%	\$11,315,612	2.08%	\$12,133,689	1.93%	\$12,976,067	1.88
Computing Support	33,039,030.00	5.81%	32,329,636.00	5.81%	\$37,266,215	6.94%	\$32,910,656		\$40,754,484	6.49%	\$40,771,834	5.90
Academic Administration	91,823,018.00	16.16%	88,764,478.00	15.96%	\$51,660,052	9.62%	\$55,939,004	10.30%	\$65,824,978	10.49%	\$80,644,202	11.67
Total	\$387,843,046	68.24 %	\$388,419,996	69.82 %	\$359,754,158	66.97%	\$358,257,073	65.95%	\$387,318,682 387381952	61.72%	\$435,685,867	63.06
Academic Infrastructure Support Orgs.												
Positions	23.95		24.33		23.52		11.78		13.24		10.09	
Cost	\$3,204,581	0.56%	\$2,309,082	0.42%	\$1,229,369	0.23%	\$1,137,285	0.21%	\$2,779,694	0.44%	\$1,272,197	0.18
Institutes & Research Centers												
Positions	15.84		17.12		17.22		43.03		43.88		53.39	
Cost	\$3,425,874	0.60%	\$3,267,759	0.59%	\$6,289,370	1.17%	\$6,776,998	1.25%	\$7,200,272	1.15%	\$9,480,792	1.37
Plant Operations & Maintenance												
Positions	351.54		352.97		346.26		323.05		340.15		353.55	
Plant Administration	\$3,361,181	0.59%	\$3,561,305	0.64%	\$3,143,886	0.59%	\$3,098,678	0.57%	\$4,909,743	0.78%	\$7,088,274	1.03
Utilities	\$18,923,850	3.33%	\$18,356,923	3.30%	\$17,264,987	3.21%	\$20,038,121	3.69%	\$25,288,748	4.03%	\$24,616,416	3.56
Building Maintenance	\$26,603,738	4.68%	\$16,883,818	3.04%	\$15,484,064	2.88%	\$16,636,433	3.06%	\$17,576,392	2.80%	\$7,771,398	1.12
Custodial Services	\$11,472,946	2.02%	\$10,332,570	1.86%	\$9,322,235	1.74%	\$10,264,198	1.89%	\$12,713,537	2.03%	\$13,475,934	1.95
Total	\$60,361,715	10.62%	\$49,134,616	8.83%	\$45,215,172	8.42%	\$50,037,430	9.21 %	\$60,488,420	9.64%	\$52,952,022	7.66
Admin. Dir. & Support Services												
Positions	412.69		425.09		415.08		413.6		490.52		519.82	
General Administration	\$55,594,788	9.78%	\$49,118,139	8.83%	\$48,194,882	8.97%	\$49,833,549	9.17%	\$81,020,190	12.91 %	\$103,934,456	15.049
Radio/TV												
Positions	8.99		10.43		10.52		11.11		10.50		7.82	
Public Broadcasting Services	\$1,000,328	0.18%	\$1,000,347	0.18%	\$915,676	0.17%	\$1,097,645	0.20%	\$1,249,176	0.20%	\$907,610	0.13
Library/Audio Visual												
Positions	115.04		118.41		112.58		107.76		110.55	0.00%	117.68	
Libraries	\$14,297,209	2.52%	\$16,579,189	2.98%	\$15,719,395	2.93%	\$17,401,407	3.20%	\$19,658,464	3.13%	\$19,336,533	2.80
Audio Visual Services	\$0	0.00%	\$0	0.00%	\$0	0.00%	\$0	0.00%	\$0	0.00%	\$0	0.00
Total	\$14,297,209	2.52%	\$16,579,189	2.98%	\$15,719,395	2.93%	\$17,401,407	3.20%	\$19,658,464	3.13%	\$19,336,533	
Museums & Galleries												
Positions	7.20		8.20		8.20		0.00		0.00		0.00	
Cost	\$1,079,603	0.19%	\$903,682	0.16%	\$60,438	0.01%	\$25,867	0.00%	\$198,375	0.03%	\$0	0.00

University of Courth Florida	2018-19		2019-20		2020-21		2021-22		Actual 2022	2-23	Estimated 20	23-24
University of South Florida	Expenditures	% of total										
Student Services												
EEO/Minority Students												
Positions	12.13		11.23		11.82							
Cost	\$1,121,429	0.20%	\$1,085,526	0.20%	\$1,189,987	0.22%		0.00%		0.00%		0.00%
Financial Aid		0.00%										
Positions	47.00	0.00%	46.57		41.68		37.85		44.24		40.85	
Cost	30,589,448.00	5.38%	\$31,771,111	5.71%	\$30,186,403	5.62%	\$29,395,973	5.41%	\$35,588,171	5.67%	\$31,494,211	4.56%
Career Placement		0.00%										
Positions	19.78	0.00%	19.93		18.53							
Cost	\$1,821,067	0.32%	\$1,660,398	0.30%	\$1,339,853	0.25%		0.00%		0.00%		0.00%
Other Student Services		0.00%										
Positions	63.77	0.00%	68.38		240.51		256.34		254.64		272.25	
Cost	\$7,348,151	1.29%	\$10,513,278	1.89%	\$26,552,857	4.94%	\$28,661,452	5.28%	\$31,486,051	5.02%	\$35,314,637	5.11%
Summary Student Services												
Total Positions	142.68		146.11		312.54		294.19		298.88		313.10	
Total	\$40,880,095	7.19%	\$45,030,313	8.09%	\$59,269,100	11.03%	\$58,057,425	10.69%	\$67,074,222	10.69%	\$66,808,848	9.67%
Intercollegiate Athletics												
Positions	2.92		2.76		2.72		2.63		2.54		2.54	
E&G Cost - Title IX	\$420,641	0.07%	\$343,003	0.06%	\$335,490	0.06%	\$593,146	0.11%	\$404,998	0.06%	\$399,716	0.06%
E&G Cost - Other	\$270,210	0.05%	\$195,000	0.04%	\$229,161	0.04%		0.00%	\$175,000	0.03%	\$175,000	0.03%
Total Educational & General	\$568,378,090	100.00%	\$556,301,126	100.00%	\$537,212,211	100.00%	\$543,217,825	100.00%	\$627,567,493	100.00%	\$690,953,041	100.00%
Total Positions	3,406.56		3,424.45		3,505.99		3,323.77		3,531.70		3,639.65	

Elorida Atlantic University	2018-19)	2019-20)	2020-21		2021-22		Actual 2022	2-23	Estimated 20	23-24
Florida Atlantic University	Expenditures	% of total	Expenditures	% of tota								
Instruction & Research												
Positions	1,474.19		1,456.46		1,397.67		1,501.52		1,597.63		1,618.22	
General Academic Instruction	\$132,081,441	44.34%	\$130,727,196		\$127,469,040	42.03%	\$123,463,992		\$133,334,639		\$136,650,296	35.44
Individual or Project Research	\$3,764,323	1.26%	\$6,197,647		\$5,380,703	1.77%	\$5,742,256	1.84%	\$7,305,749	2.17%	\$5,617,913	1.46
Public Service	\$475,362	0.16%	\$604,668		\$646,504	0.21%	\$575,375	0.18%	\$854,962	0.25%	\$522,677	0.14
Academic Advising	\$3,904,448	1.31%	\$5,971,709		\$5,565,821	1.84%	\$5,671,904	1.81%	\$5,566,062	1.66%	\$5,462,176	1.42
Computing Support	\$8,018,658	2.69%	\$11,520,354		\$10,855,701	3.58%	\$12,867,757	4.11%	\$13,411,794	3.99%	\$12,269,616	3.18
Academic Administration	\$29,717,004	9.98%	\$30,281,902		\$27,190,274	8.97%	\$34,409,181	11.00%	\$40,685,554	12.11%	\$45,613,524	11.83
Total	\$177,961,236	59.74%	\$185,303,476	61.07%	\$177,108,043	58.40%	\$182,730,465	58.40%	\$201,158,760	59.88 %	\$206,136,202	53.47
Academic Infrastructure Support Orgs.												
Positions	12.35		10.00		10.45		9.26		9.52		7.64	
Cost	\$587,262	0.20%	\$612,558	0.20%	\$572,718	0.19%	\$671,109	0.21%	\$703,187	0.21%	\$515,740	0.139
Institutes & Research Centers												
Positions	217.99		214.31		97.84		117.50		110.37		115.36	
Cost	\$19,473,303	6.54%	\$10,671,679	3.52%	\$10,150,842	3.35%	\$10,945,903	3.50%	\$13,489,617	4.02%	\$9,778,375	2.549
Plant Operations & Maintenance												
Positions	180.79		85.00		136.75		134.05		119.55		119.55	
Plant Administration	\$3,451,691	1.16%	\$3,347,990	1.10%	\$3,047,808	1.01%	\$2,734,021	0.87%	\$3,431,699	1.02%	\$4,653,656	1.21
Utilities	\$10,908,486	3.66%	\$11,585,481	3.82%	\$10,577,142	3.49%	\$9,518,652	3.04%	\$10,526,877	3.13%	\$8,987,347	2.33
Building Maintenance	\$5,260,551	1.77%	\$4,818,217	1.59%	\$5,994,890	1.98%	\$4,670,220	1.49%	\$5,261,101	1.57%	\$6,488,788	1.68
Custodial Services	\$3,152,880	1.06%	\$6,367,250	2.10%	\$6,125,521	2.02%	\$8,385,411	2.68%	\$9,605,788	2.86%	\$8,317,407	2.16
Total	\$22,773,608	7.64%	\$26,118,938	8.61%	\$25,745,361	8.49%	\$25,308,304	8.09%	\$28,825,465	8.58%	\$28,447,198	7.389
Admin. Dir. & Support Services												
Positions	393.62		362.95		348.42		413.74		378.33		441.27	
General Administration	\$38,284,287	12.85%	\$34,565,061	11.39%	\$44,771,770	14.76%	\$48,497,503	15.50%	\$46,443,934	13.83%	\$81,804,010	21.22
Radio/TV												
Positions	0.00		0.00		0.00		0.00		0.00		0.00	
Public Broadcasting Services	\$0	0.00%	\$0	0.00%	\$0	0.00%	\$0	0.00%	\$0	0.00%	\$0	0.00
Library/Audio Visual												
Positions	103.34		104.94		96.19		95.99		105.24		104.24	
Libraries	\$9,923,641	3.33%	\$10,858,239		\$9,439,575	3.11%	\$9,833,028	3.14%	\$11,013,985	3.28%	\$10,473,790	2.72
Audio Visual Services	\$385,170	0.13%	\$272,140		\$281,850	0.09%	\$317,633	0.10%	\$339,114	0.10%	\$353,557	
Total	\$10,308,811	3.46%	\$11,130,379		\$9,721,425	3.21%	\$10,150,661	3.24%	\$11,353,099		\$10,827,347	
Museums & Galleries												
Positions	0.00		0.00		2.00		2.00		3.00		3.00	
Cost	\$0	0.00%	\$5,485	0.00%	\$225,013	0.07%	\$199,767	0.06%	\$216,520	0.06%	\$218,141	0.06

Floride Atlentic University	2018-19		2019-20		2020-21		2021-22		Actual 2022	2-23	Estimated 20	23-24
Florida Atlantic University	Expenditures	% of total										
Student Services												
EEO/Minority Students												
Positions	5.35		4.72		4.50							
Cost	\$335,588	0.11%	\$353,345	0.12%	\$299,748	0.10%		0.00%		0.00%		0.00%
Financial Aid												
Positions	14.53		17.42		20.14		27.20		31.00		24.17	
Cost	\$15,514,940	5.21%	\$16,882,765	5.56%	18,484,328.00	6.10%	\$18,443,207	5.89%	\$15,666,936	4.66%	\$30,142,088	7.82%
Career Placement												
Positions	22.50		22.50		23.00							
Cost	\$1,399,984	0.47%	\$1,708,663	0.56%	\$1,623,144	0.54%		0.00%		0.00%		0.00%
Other Student Services												
Positions	141.35		196.54		202.79		238.80		227.32		222.73	
Cost	\$11,033,136	3.70%	\$15,829,031	5.22%	\$14,336,680	4.73%	\$15,722,292	5.02%	\$17,845,096	5.31%	\$17,452,822	4.53%
Summary Student Services												
Total Positions	183.73		241.18		250.43		266.00		258.32		246.90	
Total	\$28,283,648	9.49%	\$34,773,804	11.46%	\$34,743,900	11.46%	\$34,165,499	10.92%	\$33,512,032	9.98%	\$47,594,910	12.34%
Intercollegiate Athletics												
Positions	0.00				0.00		0.00					
E&G Cost - Title IX	\$56,156	0.02%	\$56,156	0.02%	\$56,156	0.02%	\$56,156	0.02%	\$56,156	0.02%	\$56,156	0.01%
E&G Cost - Other	\$174,090	0.06%	\$174,090	0.06%	\$161,626	0.05%	\$170,081	0.05%	\$170,081	0.05%	\$170,081	0.04%
Total Educational & General	\$297,902,401	100.00%	\$303,411,626	100.00%	\$303,256,854	100.00%	\$312,895,448	100.00%	\$335,928,851	100.00%	\$385,548,160	100.00%
Total Positions	2,566.01		2,474.84		2,339.75		2,540.06		2,581.96		2,656.18	

University of West Florida	2018-19		2019-20		2020-21		2021-22		Actual 2022		Estimated 20	
Chiversity of West Fiolia	Expenditures	% of total	Expenditures	% of tota								
Instruction & Research												
Positions	538.61		544.32		549.33		553.04		551.31		592.08	
General Academic Instruction	\$50,604,702	30.11%	\$51,789,673	36.82%	\$53,107,637	40.18%	\$52,071,733	41.11%	\$55,872,684	41.10%	\$63,123,483	35.59
Individual or Project Research	\$510,881	0.30%	\$529,441	0.38%	\$421,716		\$353,234	0.28%	\$500,633	0.37%	\$458,938	0.26
Public Service	\$128,737	0.08%	\$93,869	0.07%	\$89,887	0.07%	\$92,175		\$347,242		\$169,905	0.1
Academic Advising	\$539,112	0.32%	\$566,344	0.40%	\$585,650		\$569,878		\$619,391	0.46%	\$626,519	0.1
Computing Support	\$5,761,616	3.43%	\$5,313,452		\$5,424,591		\$4,983,416		\$4,422,886		\$4,506,530	2.5
Academic Administration	\$13,596,499	8.09%	\$14,248,443	10.13%	\$12,660,459		\$12,610,656		\$15,257,259	11.22%	\$16,680,315	2.0 9.4
Total	\$71,141,547	42.32%	\$72,541,222		\$72,289,940		\$70,681,092		\$77,020,095	56.65%	\$85,565,690	48.2
Academic Infrastructure Support Orgs.												
Positions	0.00		0.00		0.00		0.00		0.00		0.00	
Cost	\$0	0.00%	\$0	0.00%	\$0	0.00%	\$0	0.00%	\$0	0.00%	\$0	0.00
Institutes & Research Centers												
Positions	211.87		224.38		83.77		76.82		79.21		79.45	
Cost	\$46,942,569	27.93%	\$16,033,519	11.40%	\$13,767,195	10.42%	\$12,773,810	10.08%	\$13,259,104	9.75%	\$15,973,440	9.0
Plant Operations & Maintenance												
Positions	115.65		116.73		118.72		99.67		98.95		97.95	
Plant Administration	\$2,031,251	1.21%	\$1,607,444	1.14%	\$1,510,289	1.14%	\$1,451,311	1.15%	\$1,543,408	1.14%	\$1,657,706	0.9
Utilities	\$4,285,734	2.55%	\$4,318,998	3.07%	\$4,964,701	3.76%	\$4,863,623	3.84%	\$5,380,958	3.96%	\$5,293,762	2.9
Building Maintenance	\$5,053,785	3.01%	\$7,406,882	5.27%	\$2,832,324	2.14%	\$1,504,677	1.19%	\$2,780,840	2.05%	\$2,194,063	1.2
Custodial Services	\$3,063,942	1.82%	\$3,139,108	2.23%	\$2,789,798	2.11%	\$2,649,463		\$3,178,561	2.34%	\$3,387,291	1.9
Total	\$14,434,712	8.59%	\$16,472,432	11.71%	\$12,097,112	9.15%	\$10,469,074	8.27%	\$12,883,767	9.48%	\$12,532,822	7.0
Admin. Dir. & Support Services												
Positions	143.39		149.11		144.24		126.95		129.80		134.28	
General Administration	\$18,432,065	10.97%	\$19,200,544	13.65%	\$18,280,324	13.83%	\$17,317,601	13.67%	\$17,493,754	12.87%	\$47,530,874	26.8
Radio/TV												
Positions	8.01		8.01		7.48		6.52		6.52		6.80	
Public Broadcasting Services	\$677,750	0.40%	\$737,959	0.52%	\$654,719	0.50%	\$664,598	0.52%	\$696,388	0.51%	\$701,104	0.4
.ibrary/Audio Visual												
Positions	36.35		36.35		36.35		36.35		36.35		36.35	
Libraries	\$3,831,882	2.28%	\$3,997,427		\$4,428,773		\$4,127,305		\$4,218,347		\$4,401,048	
Audio Visual Services	\$0	0.00%	\$0		\$0		¢4 107 205	0.00%	\$0		\$0	0.0
Total	\$3,831,882	2.28%	\$3,997,427	2.84%	\$4,428,773	3.35%	\$4,127,305	3.26%	\$4,218,347	3.10%	\$4,401,048	2.4
Museums & Galleries	0.00		0.00		0.00		0.00		0.00		0.00	
Positions	0.00	0.000/	0.00		0.00		0.00		0.00		0.00	
Cost	\$0	0.00%	\$0	0.00%	\$0	0.00%	\$0	0.00%	\$0	0.00%	\$0	0.0

University of West Floride	2018-19		2019-20		2020-21		2021-22		Actual 2022	-23	Estimated 20	23-24
University of West Florida	Expenditures	% of total										
Student Services												
EEO/Minority Students												
Positions	14.14		14.42		14.58							
Cost	\$1,066,846	0.63%	\$1,101,435	0.78%	\$872,439	0.66%		0.00%		0.00%		0.00%
Financial Aid												
Positions	10.10		11.10		12.40		0.00					
Cost	\$3,816,181	2.27%	\$4,000,325	2.84%	\$3,776,032	2.86%	\$2,773,493	2.19%		0.00%		0.00%
Career Placement												
Positions	8.03		7.65		8.00							
Cost	\$714,561	0.43%	\$743,137	0.53%	\$641,307	0.49%		0.00%		0.00%		0.00%
Other Student Services												
Positions	68.94		71.04		56.66		80.47		80.61		81.82	
Cost	\$7,029,469	4.18%	\$5,847,289	4.16%	\$4,594,884	3.48%	\$7,074,763	5.59%	\$9,544,147	7.02%	\$9,820,079	5.54%
Summary Student Services												
Total Positions	101.21		104.21		91.64		80.47		80.61		81.82	
Total	\$12,627,057	7.51%	\$11,692,186	8.31%	\$9,884,662	7.48%	\$9,848,256	7.78%	\$9,544,147	7.02%	\$9,820,079	5.54%
Intercollegiate Athletics												
Positions	12.00		12.00		11.45		10.06		9.98		9.95	
E&G Cost - Title IX	\$0	0.00%	\$0	0.00%	\$669,118	0.51%	\$665,949	0.53%	\$729,967	0.54%	\$740,376	0.42%
E&G Cost - Other	\$857,019	0.51%	\$106,400	0.08%	\$107,717	0.08%	\$116,800	0.09%	\$109,916	0.08%	\$78,724	0.04%
Total Educational & General	\$168,087,582	100.00%	\$140,675,289	100.00%	\$132,179,560	100.00%	\$126,664,485	100.00%	\$135,955,485	100.00%	\$177,344,157	100.00%
Total Positions	1,155.09		1,183.11		1,031.53		989.88		992.73		1,038.68	

University of Central Florida	2018-19		2019-20		2020-21		2021-22		Actual 2022	2-23	Estimated 20)23-24
University of Central Florida	Expenditures	% of total	Expenditures	% of total	Expenditures	% of total	Expenditures	% of total	Expenditures	% of total	Expenditures	% of tota
Instruction & Research			0 (00 (1				0 500 50		2 7 00 7 1		0.007.75	
Positions	2,679.05	44.000/	2,693.61	10 000/	2,756.39	46.000/	2,790.73	47 200/	2,700.71	10 01 %	2,937.75	
General Academic Instruction Individual or Project Research	\$294,117,688 \$44,599,323	44.88% 6.81%	\$301,129,541 \$42,895,341		\$299,424,630 \$39,583,208	46.03% 6.09%	\$318,789,044 \$36,363,028	47.20% 5.38%	\$302,109,219 \$38,546,636	42.91% 5.48%	\$331,696,077 \$23,187,316	
Public Service	\$44,599,325 \$1,602,364	0.24%	\$1,478,051		\$1,207,810	0.19%	\$964,452	0.14%	\$2,119,546		\$2,339,668	
Academic Advising	\$17,190,264	0.24 % 2.62%	\$16,284,741	2.32%	\$16,151,872	0.19 <i>%</i> 2.48%	\$18,169,234	0.14 % 2.69%	\$16,534,938	0.30 <i>%</i> 2.35%	\$41,520,983	
Computing Support	\$19,960,758	3.05%	\$20,441,466		\$25,719,658	2.40 % 3.95%	\$26,847,102	2.09 <i>%</i> 3.97%	\$51,330,386	2.33 % 7.29%	\$43,351,033	
Academic Administration	\$33,357,877	5.09%	\$34,805,444		\$27,368,191	4.21%	\$31,850,712	4.72%	\$35,496,784	5.04%	\$43,309,768	
Total	\$410,828,274	62.69 %	\$417,034,584		\$409,455,369	62.95 %	\$432,983,572	64.10%	\$446,137,509		\$485,404,845	
Academic Infrastructure Support Orgs.												
Positions	0.00		0.00		0.00		0.00		0.00		0.00	
Cost	\$0	0.00%	\$0	0.00%	\$0	0.00%	\$0	0.00%	\$0	0.00%	\$0	0.00
Institutes & Research Centers												
Positions	21.00		72.93		77.03		78.68		75.18		64.02	
Cost	\$12,973,626	1.98%	\$11,929,729	1.70%	\$11,971,172	1.84%	\$12,983,892	1.92%	\$13,220,209	1.88%	\$12,361,582	1.71
lant Operations & Maintenance												
Positions	453.38		452.77		402.68		356.68		335.61		353.43	
Plant Administration	\$20,106,829	3.07%	\$46,822,046	6.67%	\$31,770,362	4.88%	\$23,789,369	3.52%	\$6,928,904	0.98%	\$748,158	0.1
Utilities	\$17,039,942	2.60%	\$16,634,247	2.37%	\$16,735,142	2.57%	\$18,695,876	2.77%	\$20,233,383	2.87%	\$5,097,419	0.7
Building Maintenance	\$591,727	0.09%	\$771,887	0.11%	\$1,458,484	0.22%	\$69,009	0.01%	\$14,672,545	2.08%	\$0	
Custodial Services	\$10,982,190	1.68%	\$11,687,967	1.66%	\$9,730,814	1.50%	\$9,439,554	1.40%	\$13,236,051	1.88%	\$46,771	0.0
Total	\$48,720,688	7.43%	\$75,916,147	10.81%	\$59,694,802	9.18%	\$51,993,808	7.70%	\$55,070,883	7.82%	\$5,892,348	0.82
dmin. Dir. & Support Services												
Positions	704.74		709.45		744.87		766.22		735.23		970.92	
General Administration	\$95,410,511	14.56%	\$100,869,936	14.37%	\$79,640,040	12.24%	\$90,319,160	13.37%	\$100,417,643	14.26 %	\$136,113,518	18.79
ladio/TV												
Positions	37.00		37.00		37.00		37.00		37.00		39.00	
Public Broadcasting Services	\$4,587,867	0.70%	\$2,341,325	0.33%	\$1,565,945	0.24%	\$1,753,594	0.26%	\$1,347,239	0.19%	\$1,605,435	0.22
ibrary/Audio Visual												
Positions	146.00		149.00		152.80	• • • • •	150.80	• (00)	152.82		122.29	
Libraries	\$14,846,080	2.27%	\$15,738,548		\$15,899,011	2.44%	\$16,800,095	2.49%	\$16,476,527	2.34%	\$16,846,494	
Audio Visual Services Total	\$2,044,295 \$16,890,375	0.31% 2.58%	\$2,237,438 \$17,975,986		\$1,820,497 \$17,719,508	0.28% 2.72%	\$1,351,766 \$18,151,861	0.20% 2.69 %	\$1,339,353 \$17,815,880	0.19% 2.53%	\$1,410,032 \$18,256,526	
	+,000,010				,, , _ _, 0		+, <u>+0</u> 2,001		,020,000			
Auseums & Galleries Positions	0.00		0.00		0.00		0.00		0.00		0.00	
	0.00		0.00		0.00		0.00		0.00		0.00	

	2018-19		2019-20		2020-21		2021-22		Actual 2022-23		Estimated 202	23-24
University of Central Florida	Expenditures	% of total	Expenditures	% of total	Expenditures	% of total						
Student Services												
EEO/Minority Students												
Positions	0.00		0.00		0.00				0.00		0.00	
Cost	\$0	0.00%	\$0	0.00%	\$0	0.00%		0.00%	\$0	0.00%	\$0	0.00%
Financial Aid												
Positions	35.00		35.00		34.00		34.00		33.00		3.00	
Cost	\$47,481,677	7.24%	\$57,848,435	8.24%	\$52,630,469	8.09%	\$48,531,831	7.18%	\$50,302,264	7.15%	\$43,303,590	5.98%
Career Placement												
Positions	21.00		21.00		21.00							
Cost	\$1,584,981	0.24%	\$2,033,496	0.29%	\$1,510,357	0.23%		0.00%		0.00%		0.00%
Other Student Services												
Positions	168.62		162.59		170.83		203.65		191.59		231.37	
Cost	\$16,899,243	2.58%	\$16,083,736	2.29%	\$15,307,656	2.35%	\$17,813,724	2.64%	\$19,696,143	2.80%	\$21,554,452	2.98%
Summary Student Services												
Total Positions	224.62		218.59		225.83		237.65		224.59		234.37	
Total	\$65,965,901	10.07%	\$75,965,667	10.82%	\$69,448,482	10.68%	\$66,345,555	9.82%	\$69,998,407	9.94%	\$64,858,042	8.95%
Intercollegiate Athletics												
Positions	0.00		0.00		0.00		0.00		0.00		0.00	
E&G Cost - Title IX	\$598,559	0.09%	\$598,559	0.09%	\$938,539	0.14%	\$938,539	0.14%		0.00%		0.00%
E&G Cost - Other	\$0	0.00%	\$0	0.00%	\$0	0.00%	\$0	0.00%	\$0	0.00%	\$0	0.00%
Total Educational & General	\$655,377,242	100.00%	\$702,033,374	100.00%	\$650,433,857	100.00%	\$675,469,981	100.00%	\$704,007,770	100.00%	\$724,492,296	100.00%
Total Positions	4,265.79		4,333.35		4,396.60		4,417.76		4,261.14		4,721.78	

Florido Criff Coost University	2018-19		2019-20)	2020-21		2021-22		Actual 202	2-23	Estimated 20	23-24
Florida Gulf Coast University	Expenditures	% of total	Expenditures	% of total	Expenditures	% of total	Expenditures	% of total	Expenditures	% of total	Expenditures	% of total
Instruction & Research	(10 50				702.00		F 10 (1				F01.07	
Positions	642.52		726.87		702.82		710.61	44.000/	665.60	40.00%	701.36	40.0(0)
General Academic Instruction	\$71,772,536	45.75%	\$76,975,487	45.71%	\$77,937,480	45.54%	\$78,898,147	44.03%	\$85,997,206		\$92,352,945	40.26%
Individual or Project Research	\$1,434,049	0.91%	\$1,059,488	0.63%	\$921,097 \$524,517	0.54%	\$978,640 \$525,720	0.55%	\$912,496		\$618,050 \$401,420	0.27%
Public Service	\$556,984	0.36%	\$447,973	0.27%	\$534,517	0.31%	\$535,729	0.30%	\$517,283		\$401,429	0.17%
Academic Advising	\$3,759,798	2.40%	\$4,456,325	2.65%	\$4,414,372	2.58%	\$4,018,240	2.24%	\$3,530,422		\$2,751,237	1.20%
Computing Support	\$2,553,966	1.63%	\$338,547	0.20%	\$1,047,272	0.61%	\$260,542	0.15%	\$1,110,557		\$808,741	0.35%
Academic Administration	\$7,312,037	4.66%	\$8,286,985	4.92%	\$9,806,272	5.73%	\$13,742,475	7.67%	\$15,701,501		\$11,638,079	5.07%
Total	\$87,389,370	55.70%	\$91,564,805	54.37%	\$94,661,010	55.31%	\$98,433,773	54.93%	\$107,769,465	54.24%	\$108,570,481	47.33%
Academic Infrastructure Support Orgs.												
Positions	0.00		0.00		0.00		0.00		0.00		0.00	
Cost	\$0	0.00%	\$0	0.00%	\$0	0.00%	\$0	0.00%	\$0	0.00%	\$0	0.00%
Institutes & Research Centers	4.00		12.80		12.74		17.99		17.06		16.31	
Positions		0 (10/		1.050/		1.050/		4 51 0/				
Cost	\$1,010,683	0.64%	\$1,802,325	1.07%	\$2,352,013	1.37%	\$2,712,236	1.51%	\$3,413,306	1.72%	\$2,405,120	1.05%
Plant Operations & Maintenance												
Positions	48.00		49.00		50.00		51.00		43.50)	44.40	
Plant Administration	\$4,433,060	2.83%	\$3,048,067	1.81%	\$2,342,436	1.37%	\$2,911,154	1.62%	\$4,135,419	2.08%	\$2,429,660	1.06%
Utilities	\$3,904,612	2.49%	\$3,688,822	2.19%	\$3,935,405	2.30%	\$4,136,775	2.31%	\$5,464,469	2.75%	\$6,266,551	2.73%
Building Maintenance	\$5,252,351	3.35%	\$7,229,512	4.29%	\$4,015,317	2.35%	\$4,875,323	2.72%	\$7,111,828	3.58%	\$2,207,542	0.96%
Custodial Services	\$1,623,512	1.03%	\$1,691,116	1.00%	\$1,951,271	1.14%	\$1,814,382	1.01%	\$2,101,348	1.06%	\$2,440,917	1.06%
Total	\$15,213,535	9.70%	\$15,657,517	9.30%	\$12,244,429	7.15%	\$13,737,634	7.67%	\$18,813,064	9.47%	\$13,344,670	5.82%
Admin. Dir. & Support Services												
Positions	226.25		261.31		260.09		272.94		256.78		256.67	
General Administration	\$31,718,651	20.22%	\$37,534,412	22.29%	\$37,826,304	22.10%	\$40,987,138	22.87%	\$43,136,267		\$83,436,411	
General Parimistration	ψ01,710,001	20.22 /0	ψ07,50 1,112	22.2970	φ07,0 2 0,004	22.10 /0	ψ10,507,100	22.07 70	φ 1 0,100,207	21.7170	φ00 , 400 , 411	00.07 /0
Radio/TV												
Positions	6.22		6.22		6.22		6.73		7.65		7.65	
Public Broadcasting Services	\$669,961	0.43%	\$701,436	0.42%	\$779,202	0.46%	\$703,270	0.39%	\$905,195	0.46%	\$517,197	0.23%
Library/Audio Visual												
Positions	43.50		36.50		35.00		35.00		34.00)	35.00	
Libraries	\$5,631,317	3.59%	\$5,101,443	3.03%	\$6,672,796		\$5,587,122	3.12%	\$5,139,052		\$4,617,155	2.01%
Audio Visual Services	\$0,001,011	0.00%	\$0,101,110	0.00%	\$0,01 <u>2</u> ,190 \$0	0.00%	\$0	0.00%	<i>\$0,100,002</i>	0.00%	<i><i><i>ϕ</i></i> 1/017/100</i>	0.00%
Total	\$5,631,317	3.59%	\$5,101,443	3.03%	\$6,672,796		\$5,587,122	3.12%	\$5,139,052		\$4,617,155	2.01 %
	-		-		-		-		•			
Museums & Galleries							2.55		0.55		0.00	
Positions	0.00	e	0.00		0.00	e 0 ·	0.00	e	0.00		0.00	
Cost	\$0	0.00%	\$0	0.00%	\$0	0.00%	\$0	0.00%	\$0	0.00%	\$0	0.00%

Florido Crifí Const University	2018-19	<u></u> ر	2019-20	.0	2020-21		2021-22	2	Actual 2022	.2-23	Estimated 202	J23-24
Florida Gulf Coast University	Expenditures	% of total	Expenditures	% of total	Expenditures	% of total	Expenditures	% of total	Expenditures	% of total	Expenditures	% of total
Student Services												
EEO/Minority Students												
Positions	10.55		10.38		12.88							,
Cost	\$669,970	0.43%	\$703,393	0.42%	\$873,295	0.51%		0.00%		0.00%		0.00%
Financial Aid												,
Positions	11.64		11.72		10.90				0.00		0.00	,
Cost	\$5,065,419	9 3.23%	\$5,415,435	5 3.22%	\$5,907,401	3.45%		0.00%	\$3,505,905	5 1.76%	\$3,475,205	5 1.51%
Career Placement												,
Positions	10.00		8.00		9.00							,
Cost	\$495,378	3 0.32%	\$413,013	3 0.25%	\$648,947	0.38%		0.00%		0.00%		0.00%
Other Student Services												,
Positions	101.81		96.87		99.24		136.43		147.00		129.33	
Cost	\$9,024,670) 5.75%	\$9,520,937	7 5.65%	\$9,181,904	5.36%	\$17,024,445	5 9.50%	\$15,999,614	4 8.05%	\$13,030,478	3 5.68%
Summary Student Services												
Total Positions	134.00		126.97		132.02		136.43		147.00		129.33	
Total	\$15,255,437	7 9.72 %	\$16,052,778	9.53 %	\$16,611,547	9.71%	\$17,024,445	9.50 %	\$19,505,519	9.82%	\$16,505,683	3 7.20%
Intercollegiate Athletics												
Positions	0.00		0.00		0.00		0.00		0.00		0.00	
E&G Cost - Title IX	\$0	0.00%	\$0	0.00%	\$0	0.00%	\$0		\$0		\$0	0.00%
E&G Cost - Other	\$0	0.00%	\$0	0.00%	\$0	0.00%	\$0	0.00%	\$0	0.00%	\$0	0.00%
Total Educational & General	\$156,888,954		. , ,		\$171,147,301		. , ,				. , ,	
Total Positions	1,104.49		1,219.67		1,198.89		1,230.70		1,171.59		1,190.72	

	2010.10		2010.20		2020.21		2021.22		A (1 202)			22.24
Florida International University	2018-19		2019-20		2020-21	0/ -61-1-1	2021-22		Actual 202		Estimated 20	
	Expenditures	% of total	Expenditures	% of total	Expenditures	% of total	Expenditures	% of total	Expenditures	% of total	Expenditures	% of total
Instruction & Research												
Positions	2,903.19		2,753.68		2,609.57		2,663.60		2,642.15		2,610.70	
General Academic Instruction	\$219,428,307	41.43%	\$228,098,757	41.54%	\$229,119,160	41.38%	\$232,393,117	40.37%	\$236,759,527	40.95%	\$313,388,569	49.42%
Individual or Project Research	\$26,196,309	4.95%	\$27,739,108	5.05%	\$24,656,028	4.45%	\$28,694,979	4.99%	\$25,248,339	4.37%	\$19,909,885	3.14%
Public Service	\$302,825	0.06%	\$273,298	0.05%	\$508,925	0.09%	\$414,392	0.07%	\$404,406	0.07%	\$58,678	0.01%
Academic Advising	\$5,182,899	0.98%	\$5,499,635		\$10,615,177	1.92%	\$9,841,761	1.71%	\$10,544,439	1.82%	\$15,509,149	2.45%
Computing Support	\$12,579,866	2.38%	\$13,016,171	2.37%	\$16,470,795	2.97%	\$16,545,053	2.87%	\$16,658,364	2.88%	\$13,693,679	2.16%
Academic Administration	\$61,791,939		\$61,364,279		\$63,380,790	11.45%	\$64,036,820	11.13%	\$60,841,789		\$66,381,554	10.47%
Total	\$325,482,145		\$335,991,248		\$344,750,875	62.26 %	\$351,926,122	61.14%	\$350,456,864		\$428,941,514	67.64%
Academic Infrastructure Support Orgs.												
Positions	0.00		0.00		0.00		0.00		0.00		0.00	
Cost	\$0	0.00%	\$0	0.00%	\$0	0.00%	\$0	0.00%	\$0	0.00%	\$0	0.00%
Institutes & Research Centers Positions	182.69		125.71		117.54		127.46		117.69		116.50	
Cost	\$7,483,998	1.41%	\$8,316,679	1.51%	\$9,672,105	1.75%	\$11,045,627	1.92 %	\$13,841,287	2.39%	\$12,837,982	2.02%
Cost	\$7,403,990	1.4170	\$0,510,079	1.5170	\$7,072,103	1.7570	\$11,045,027	1.9270	\$13,041,207	2.3970	712,037,702	2.0270
Plant Operations & Maintenance												
Positions	383.64		374.64		373.64		369.64		372.47		372.47	
Plant Administration	\$5,437,457	1.03%	\$5,368,837	0.98%	\$5,310,914	0.96%	\$5,384,339	0.94%	\$5,014,298	0.87%	\$4,693,830	0.74%
Utilities	\$15,337,029	2.90%	\$16,133,632	2.94%	\$15,325,508	2.77%	\$17,570,312	3.05%	\$19,219,064	3.32%	\$16,991,688	2.68%
Building Maintenance	\$20,752,091	3.92%	\$24,948,934	4.54%	\$19,096,048	3.45%	\$27,829,531	4.83%	\$25,590,290	4.43%	\$11,223,886	1.77%
Custodial Services	\$12,907,240	2.44%	\$12,569,641	2.29%	\$11,087,625	2.00%	\$12,485,664	2.17%	\$13,736,244	2.38%	\$13,566,515	2.14%
Total	\$54,433,817	10.28%	\$59,021,044	10.75%	\$50,820,095	9.18%	\$63,269,846	10.99%	\$63,559,896	10.99 %	\$46,475,919	7.33%
Admin. Dir. & Support Services												
Positions	510.78		497.60		475.97		470.01		451.21		464.98	
General Administration	\$60,429,081		\$60,009,266		\$61,605,938	11.13%	\$60,988,844	10.60%	\$59,180,152		\$56,641,033	8.93%
Radio/TV	0.00		0.00		0.00		0.00		0.00		0.00	
Positions	0.00	0.000/	0.00	0.00%/	0.00	0.000/	0.00	0.000/	0.00	0.00%	0.00	0.000/
Public Broadcasting Services	\$0	0.00%	\$0	0.00%	\$0	0.00%	\$0	0.00%	\$0	0.00%	\$0	0.00%
Library/Audio Visual												
Positions	152.71		151.00		147.50		135.50		130.32		130.32	
Libraries	\$16,731,331	3.16%	\$16,559,680	3.02%	\$16,412,156	2.96%	\$16,997,143	2.95%	\$17,604,508	3.05%	\$17,444,264	2.75%
Audio Visual Services	\$2,341,101	0.44%	\$2,410,091	0.44%	\$2,410,639	0.44%	\$2,375,215	0.41%	\$2,441,399	0.42%	\$2,579,576	0.41%
Total	\$19,072,432	3.60%	\$18,969,771	3.45%	\$18,822,795	3.40%	\$19,372,358	3.37%	\$20,045,907	3.47%	\$20,023,840	3.16%
Museums & Galleries												
Positions	54.79		49.59		51.27		51.44		49.32		50.67	
Cost	\$4,389,151		\$4,525,820		\$3,891,852	0.70%	\$4,016,193	0.70%	\$4,152,113		\$4,588,845	0.72%
6051	<i><i><i>q</i></i>,<i>00</i>,101</i>	5.00 /0	φ 1 /0 2 0/0 2 0	0.0270	\$0707 1 700 2	5.7 0 /0	<i><i><i>q1,010,1,0</i></i></i>	5.7 6 /0	φ ι , ιομ , ιι	3.7 - 70	φ 1 /000/0 1 0	U 1 1 1 1

Florida International University	2018-19		2019-20		2020-21		2021-22		Actual 2022	2-23	Estimated 20	23-24
Fiorida International University	Expenditures	% of total										
Student Services												
EEO/Minority Students												
Positions	9.00		11.87		9.89							
Cost	\$594,053	0.11%	\$589,011	0.11%	\$494,271	0.09%		0.00%		0.00%		0.00%
Financial Aid												
Positions	19.64		18.15		16.65							
Cost	\$39,405,857	7.44%	\$41,529,302	7.56%	\$43,258,972	7.81%	\$42,619,480	7.40%	\$44,119,029	7.63%	\$40,689,464	6.42%
Career Placement												
Positions	20.50		27.58		27.58							
Cost	\$1,234,184	0.23%	\$1,585,959	0.29%	\$1,818,211	0.33%		0.00%		0.00%		0.00%
Other Student Services												
Positions	215.06		207.90		208.28		265.51		282.00		282.21	
Cost	\$16,668,900	3.15%	\$18,146,188	3.30%	\$18,084,505	3.27%	\$22,349,007	3.88%	\$22,781,692	3.94%	\$23,950,805	3.78%
Summary Student Services												
Total Positions	264.20		265.50		262.40		265.51		282.00		282.21	
Total	\$57,902,994	10.93%	\$61,850,460	11.26%	\$63,655,959	11.50%	\$64,968,487	11.29%	\$66,900,721	11.57%	\$64,640,269	10.19%
Intercollegiate Athletics												
Positions	0.00		0.00		0.00		0.00		0.00		0.00	
E&G Cost - Title IX	\$481,205	0.09%	\$481,205	0.09%	\$481,205	0.09%		0.00%		0.00%		0.00%
E&G Cost - Other	\$0	0.00%	\$0	0.00%	\$0	0.00%	\$0	0.00%	\$0	0.00%	\$0	0.00%
Total Educational & General	\$529,674,823	100.00%	\$549,165,493	100.00%	\$553,700,824	100.00%	\$575,587,477	100.00%	\$578,136,940	100.00%	\$634,149,402	100.00%
Total Positions	4,452.00		4,217.72		4,037.89		4,083.16		4,045.16		4,027.85	

University of North Florida	2018-19		2019-20)	2020-21		2021-22		Actual 202	2-23	Estimated 2023-24	
University of North Florida	Expenditures	% of total	Expenditures	% of total	Expenditures	% of total	Expenditures	% of total	Expenditures	% of total	Expenditures	% of tota
Instruction & Research												
Positions	817.36		766.10		656.11		825.59		840.77		840.77	
General Academic Instruction	\$76,966,595	45.02%	\$82,644,966	45.38%	\$88,857,842	45.68%	\$88,677,450	45.71%	\$97,167,737	46.21%	\$111,873,059	45.51
Individual or Project Research	\$1,604,458	0.94%	\$1,608,005		\$1,487,186	0.76%	\$2,031,089	1.05%	\$4,363,459		\$3,839,138	1.56
Public Service	\$386,501	0.23%	\$446,147		\$183,545	0.09%	\$153,467	0.08%	\$143,397		\$148,768	0.06
Academic Advising	\$2,578,759	1.51%	\$3,032,738		\$3,912,090	2.01%	\$3,794,819		\$3,489,502		\$4,835,282	1.97
Computing Support	\$8,008,549	4.68%	\$9,589,579		\$11,047,613	5.68%	\$9,906,522		\$14,008,528		\$11,507,422	4.68
Academic Administration	\$10,822,200	6.33%	\$10,898,799		\$11,201,896	5.76%	\$12,069,422	6.22%	\$12,660,722		\$19,725,366	8.02
Total	\$100,367,062	58.71%	\$108,220,234		\$116,690,172	59.99%	\$116,632,769		\$131,833,345		\$151,929,035	61.81
Academic Infrastructure Support Orgs.												
Positions	0.00		0.00		0.00		0.00		0.00		0.00	
Cost	\$0	0.00%	\$0	0.00%	\$0	0.00%	\$0	0.00%	\$0	0.00%	\$0	0.00
Institutes & Research Centers												
Positions	11.03		11.13		9.03		11.47		11.08		11.08	
Cost	\$1,382,018	0.81%	\$1,485,678	0.82%	\$1,378,393	0.71%	\$1,439,941	0.74%	\$1,367,843	0.65%	\$1,459,746	0.59
Plant Operations & Maintenance												
Positions	229.97		231.04	:	155.24		193.54		190.54		190.54	
Plant Administration	\$2,402,639	1.41%	\$1,721,632	0.95%	\$1,528,927	0.79%	\$1,734,781	0.89%	\$1,661,303	0.79%	\$11,134,821	4.53
Utilities	\$5,187,647	3.03%	\$5,072,083	2.78%	\$5,003,632	2.57%	\$5,649,507	2.91%	\$6,934,337	3.30%	\$5,143,383	2.09
Building Maintenance	\$5,970,486	3.49%	\$7,859,816	4.32%	\$8,814,060	4.53%	\$11,743,300	6.05%	\$10,755,376	5.12%	\$1,565,770	0.64
Custodial Services	\$4,843,524	2.83%	\$5,118,895	2.81%	\$4,314,435	2.22%	\$4,412,143	2.27%	\$4,234,558	2.01%	\$958 <i>,</i> 527	0.39
Total	\$18,404,296	10.77%	\$19,772,426	10.86%	\$19,661,054	10.11%	\$23,539,731	12.13%	\$23,585,574	11.22%	\$18,802,501	7.65
Admin. Dir. & Support Services												
Positions	192.30		202.41		192.69		207.96		213.43		213.43	
General Administration	\$27,103,078	15.85%	\$25,394,058	13.94%	\$29,789,670	15.32%	\$24,935,125	12.85%	\$25,014,843	11.90%	\$40,128,474	16.33
Radio/TV												
Positions	0.00		0.00		0.00		0.00		0.00		0.00	
Public Broadcasting Services	\$0	0.00%	\$0	0.00%	\$0	0.00%	\$0	0.00%	\$0	0.00%	\$0	0.00
Library/Audio Visual												
Positions	44.89		44.89		35.50		43.89		43.89		43.89	
Libraries	\$4,713,366		\$4,981,445		\$5,092,449	2.62%	\$4,970,830		\$4,681,562		\$5,478,627	2.23
Audio Visual Services	\$0		\$0 \$4 081 445		\$0	0.00%	¢4 070 020	0.00%	\$0		¢E 479 6 9 7	0.00
Total	\$4,713,366	2.76%	\$4,981,445	2.74%	\$5,092,449	2.62%	\$4,970,830	2.56%	\$4,681,562	2.23%	\$5,478,627	2.23
Museums & Galleries	0.00		0.00		0.00		0.00		0.00		0.00	
Positions	0.00		0.00		0.00	0	0.00		0.00		0.00	
Cost	\$452,198	0.26%	\$452,534	0.25%	\$207,282	0.11%	\$413,684	0.21%	\$461,553	0.22%	\$14,500	0.019

	2018-19		2019-20		2020-21		2021-22		Actual 2022-23		Estimated 2023-24	
University of North Florida	Expenditures	% of total	Expenditures	% of total	Expenditures	% of total						
Student Services												
EEO/Minority Students												
Positions	12.00		15.00		15.00							
Cost	\$927,803	0.54%	\$1,233,041	0.68%	\$1,259,910	0.65%		0.00%		0.00%		0.00%
Financial Aid												
Positions	18.70		17.70		16.50		0.00		0.00		0.00	
Cost	\$9,986,234	5.84%	\$12,555,601	6.89%	\$12,721,904	6.54%	\$5,265,624	2.71%	\$5,239,887	2.49%	\$6,929,791	2.82%
Career Placement												
Positions	11.00		11.00		2.00							
Cost	\$560,256	0.33%	\$559,565	0.31%	\$445,934	0.23%		0.00%		0.00%		0.00%
Other Student Services												
Positions	97.78		91.78		79.79		140.74		147.55		147.55	
Cost	\$6,911,775	4.04%	\$7,325,041	4.02%	\$7,111,195	3.66%	\$16,646,109	8.58%	\$17,934,810	8.53%	\$20,912,008	8.51%
Summary Student Services												
Total Positions	139.48		135.48		113.29		140.74		147.55		147.55	
Total	\$18,386,068	10.76%	\$21,673,248	11.90%	\$21,538,943	11.07%	\$21,911,733	11.30%	\$23,174,697	11.02%	\$27,841,799	11.33%
Intercollegiate Athletics												
Positions	0.00		0.00		0.00		0.00		0.00		0.00	
E&G Cost - Title IX	\$144,581	0.08%	\$144,581	0.08%	\$144,581	0.07%	\$144,581	0.07%	\$144,581	0.07%	\$144,581	0.06%
E&G Cost - Other	\$0	0.00%	\$0	0.00%	\$0	0.00%	\$0	0.00%	\$0	0.00%	\$0	0.00%
Total Educational & General	\$170,952,667	100.00%	\$182,124,204	100.00%	\$194,502,544	100.00%	\$193,988,394	100.00%	\$210,263,998	100.00%	\$245,799,263	100.00%
Total Positions	1,435.03		1,391.05		1,161.86		1,423.19		1,447.26		1,447.26	

New College of Florida	2018-19		2019-20		2020-21		2021-22		Actual 2022		Estimated 20	
	Expenditures	% of total	Expenditures	% of tota								
Instruction & Research												
Positions	106.08		113.82		111.57		115.31		101.63		112.40	
General Academic Instruction	\$13,196,901	36.80%	\$14,485,894	38.36%	\$14,843,648	37.36%	\$14,136,243		\$13,716,656		\$14,274,681	
Individual or Project Research	\$0		\$0		\$0	0.00%	\$0	0.00%		0.00%		0.00
Public Service	\$0		\$0	0.00%	\$0	0.00%	\$0	0.00%		0.00%		0.00
Academic Advising	\$0		\$0		\$0	0.00%	\$0			0.00%		0.00
Computing Support	\$865,210		\$821,872		\$995,539	2.51%	\$1,037,692		\$848,090	1.91%	\$971,285	
Academic Administration	\$1,132,276		\$1,157,186		\$1,219,073	3.07%	\$1,122,964		\$1,170,365	2.63%	\$1,396,982	
Total	\$15,194,387	42.37%	\$16,464,952	43.60%	\$17,058,260	42.93%	\$16,296,899	40.07%	\$15,735,111	35.39%	\$16,642,948	23.59
Academic Infrastructure Support Orgs.												
Positions	0.00		0.00		0.00		0.00		0.00		0.00	
Cost	\$0	0.00%	\$0	0.00%	\$0	0.00%	\$0	0.00%	\$0	0.00%	\$0	0.00
Institutes & Research Centers												
Positions	0.00		0.00		0.00		0.00		0.00		0.00	
Cost	\$0	0.00%	\$0	0.00%	\$0	0.00%	\$0	0.00%	\$0	0.00%	\$0	0.00
Plant Operations & Maintenance												
Positions	35.70		35.70		35.70		37.70		31.40		32.40	
Plant Administration	\$467,950	1.30%	\$358,915	0.95%	\$376,896	0.95%	\$561,895	1.38%	\$634,905	1.43%	\$809,667	1.15
Utilities	\$1,145,450	3.19%	\$1,023,145		\$1,020,749	2.57%	\$1,141,990	2.81%	\$1,347,825	3.03%	\$2,773,804	
Building Maintenance	\$3,230,707	9.01%	\$2,808,590		\$3,498,060	8.80%	\$3,300,484	8.12%	\$5,008,047	11.26%	\$1,025,056	1.45
Custodial Services	\$1,051,106	2.93%	\$974,973	2.58%	\$1,036,856	2.61%	\$1,086,933	2.67%	\$1,616,008	3.63%	\$1,697,883	
Total	\$5,895,213	16.44%	\$5,165,623	13.68%	\$5,932,561	14.93%	\$6,091,302		\$8,606,785	19.36%	\$6,306,410	
Admin. Dir. & Support Services												
Positions	67.84		65.81		68.93		68.49		62.83		74.42	
General Administration	\$7,801,731	21.76%	\$8,882,522	23.52%	\$9,204,975	23.17%	\$9,806,930	24.11%	\$9,625,678	21.65%	\$32,477,067	46.03
Radio/TV												
Positions	0.00		0.00		0.00		0.00		0.00		0.00	
Public Broadcasting Services	\$0	0.00%	\$0	0.00%	\$0	0.00%	\$0	0.00%	\$0	0.00%	\$0	0.00
Library/Audio Visual												
Positions	19.00		17.87		17.87		15.00		13.40		14.40	
Libraries	\$1,242,270		\$1,278,119		\$1,193,296	3.00%	\$1,165,092		\$1,282,925	2.89%	\$1,351,977	
Audio Visual Services	\$49,298		\$98,782		\$87,248	0.22%	\$46,881	0.12%	\$116,724	0.26%	\$131,731	
Total	\$1,291,568	3.60%	\$1,376,901		\$1,280,544	3.22%	\$1,211,973	2.98%	\$1,399,649	3.15%	\$1,483,708	
Museums & Galleries												
Positions	0.00		0.00		0.00		0.00		0.00		0.00	
Cost	\$0		\$0		\$0	0.00%	\$0		\$0		\$0	

New Cellege of Florida	2018-19		2019-20		2020-21		2021-22		Actual 2022	2-23	Estimated 20	23-24
New College of Florida	Expenditures	% of total										
Student Services												
EEO/Minority Students												
Positions	1.73		2.03		2.03							
Cost	\$149,721	0.42%	\$187,057	0.50%	\$197,494	0.50%		0.00%		0.00%		0.00%
Financial Aid												
Positions	5.60		5.60		5.60		0.00		0.00		0.00	
Cost	\$1,825,031	5.09%	\$1,578,869	4.18%	\$2,004,149	5.04%	\$1,815,213	4.46%	\$2,907,168	6.54%	\$6,233,685	8.84%
Career Placement												
Positions	5.10		5.00		6.09							
Cost	\$266,081	0.74%	\$438,365	1.16%	\$475,624	1.20%		0.00%		0.00%		0.00%
Other Student Services												
Positions	39.41		45.82		42.63		54.25		52.85		61.12	
Cost	\$3,435,654	9.58%	\$3,673,518	9.73%	\$3,581,831	9.01%	\$5,445,229	13.39%	\$6,182,863	13.91%	\$7,411,566	10.50%
Summary Student Services												
Total Positions	51.84		58.45		56.35		54.25		52.85		61.12	
Total	\$5,676,487	15.83%	\$5,877,809	15.56%	\$6,259,098	15.75%	\$7,260,442	17.85%	\$9,090,031	20.45%	\$13,645,251	19.34%
Intercollegiate Athletics												
Positions	0.00		0.00		0.00		0.00		0.00		0.00	
E&G Cost - Title IX	\$0	0.00%	\$0	0.00%	\$0	0.00%	\$0	0.00%	\$0	0.00%	\$0	0.00%
E&G Cost - Other	\$0	0.00%	\$0	0.00%	\$0	0.00%	\$0	0.00%	\$0	0.00%	\$0	0.00%
Total Educational & General	\$35,859,386	100.00%	\$37,767,807	100.00%	\$39,735,438	100.00%	\$40,667,546	100.00%	\$44,457,254	100.00%	\$70,555,384	100.00%
Total Positions	280.46		291.65		290.42		290.75		262.11		294.74	

Florida Polytechnic University	2018-19		2019-20		2020-21		2021-22		Actual 202		Estimated 20	
Tiona i orytechnic Oniversity	Expenditures	% of total	Expenditures	% of total	Expenditures	% of total	Expenditures	% of total	Expenditures	% of total	Expenditures	% of tota
Instruction & Research												
Positions	138.97		146.17		118.39		118.39		122.24		143.18	
General Academic Instruction	\$8,234,462	22.22%	\$9,011,921	24.74%	\$9,159,169	25.89%	\$10,097,830	27.69%	\$10,093,593	24.66%	\$13,616,437	19.04
Individual or Project Research	\$3,039,711	8.20%	\$2,984,686		\$1,083,976	3.06%	\$658,493	1.81%	\$586,872	1.43%	\$82,500	0.12
Public Service	\$0	0.00%	\$0		\$0	0.00%	\$0	0.00%	\$0	0.00%	\$0	0.00
Academic Advising	\$363,805	0.98%	\$292,774	0.80%	\$221,270	0.63%	\$323,026	0.89%	\$141,704	0.35%	\$0	0.00
Computing Support	\$4,826,807	13.02%	\$4,862,352	13.35%	\$4,896,214	13.84%	\$3,938,003	10.80%	\$5,498,212	13.43%	\$9,112,473	12.74
Academic Administration	\$3,231,857	8.72%	\$3,493,626		\$3,258,267	9.21%	\$3,195,070	8.76%	\$3,806,732	9.30%	\$7,105,113	9.94
Total	\$19,696,642		\$20,645,359		\$18,618,896		\$18,212,422	49.94 %	\$20,127,113		\$29,916,523	
Academic Infrastructure Support Orgs.												
Positions	0.00		0.00		0.00		0.00		0.00		0.00	
Cost	\$0	0.00%	\$0	0.00%	\$0	0.00%	\$0	0.00%	\$0	0.00%	\$0	0.00
Institutes & Research Centers												
Positions	0.00		0.00		10.12		10.12		6.07		9.10	
Cost	\$0	0.00%	\$0	0.00%	\$1,724,685	4.88%	\$1,205,883	3.31%	\$1,166,324	2.85%	\$3,399,846	4.75
Plant Operations & Maintenance												
Positions	10.00		10.00		10.00		10.00		11.00		11.00	
Plant Administration	\$2,568,285	6.93%	\$1,937,352		\$2,818,173	7.97%	\$2,302,465	6.31%	\$3,386,820	8.28%	\$2,897,877	4.05
Utilities	\$572,951	1.55%	\$0		\$0	0.00%	\$712,679	1.95%	\$0	0.00%	\$1,294,220	1.81
Building Maintenance	\$114,530	0.31%	\$88,560		\$62,922	0.18%	\$97,488	0.27%	\$195,653	0.48%	\$328,200	0.46
Custodial Services	\$0	0.00%	\$0		\$0	0.00%	\$0	0.00%	\$0	0.00%	\$0	0.00
Total	\$3,255,766	8.78%	\$2,025,912	5.56%	\$2,881,095	8.14%	\$3,112,632	8.54%	\$3,582,473	8.75%	\$4,520,297	6.32
Admin. Dir. & Support Services					(2.02		(2.22					
Positions	80.37		76.31		68.98		68.98		83.39		72.15	
General Administration	\$10,351,552	27.93%	\$9,596,326	26.34%	\$8,174,536	23.11%	\$9,307,874	25.52%	\$9,802,325	23.95%	\$27,446,822	38.38
Radio/TV	0.00		0.00		0.00		0.00		0.00		0.00	
Positions	0.00	0.000/	0.00		0.00	0.000/	0.00	0.000/	0.00	0.000/	0.00	0.00
Public Broadcasting Services	\$0	0.00%	\$0	0.00%	\$0	0.00%	\$0	0.00%	\$0	0.00%	\$0	0.00
Library/Audio Visual												
Positions	2.00		2.00		1.74		1.74		2.00		1.00	0.44
Libraries	\$391,774	1.06%	\$421,381		\$324,833	0.92%	\$458,749	1.26%	\$597,141	1.46%	\$329,486	0.46
Audio Visual Services Total	\$0 \$391,774	0.00% 1.06 %	\$0 \$421,381		\$0 \$324,833	0.00% 0.92%	\$458,749	0.00% 1.26 %	\$0 \$597,141	0.00% 1.46 %	\$0 \$329,486	0.00
	- / -				+- - 2,000				/-		+- - >/200	0.20
Museums & Galleries Positions	0.00		0.00)	0.00		0.00		0.00		0.00	1
			5.00						5.00			

Elorida Dolytochnic University	2018-19	1	2019-20	J	2020-21	1	2021-22	2	Actual 2022	.2-23	Estimated 20	.J23-24
Florida Polytechnic University	Expenditures	% of total										
Student Services												
EEO/Minority Students												
Positions	0.00		0.00		0.00		0.00		0.00		0.00	1
Cost	\$0	0.00%	\$0	0.00%	\$0	0.00%	\$0	0.00%	\$0	0.00%	\$0	0.00%
Financial Aid												
Positions	3.50		2.50		0.00		0.00		0.00		0.00	J
Cost	\$257,005	0.69%	\$306,685	0.84%	\$50,000	0.14%	\$0	0.00%	\$241	0.00%	\$50,000	0.07%
Career Placement												
Positions	0.25		0.25		0.00		0.00		0.00		0.00	J
Cost	\$41,340	0.11%	\$28,607	0.08%	\$0	0.00%	\$0	0.00%	\$0	0.00%	\$0	0.00
Other Student Services												
Positions	22.40		27.99		31.00		31.00		40.61		42.68	ر
Cost	\$3,069,018	8.28%	\$3,403,231	9.34%	\$3,602,171	10.18%	\$4,170,898	11.44%	\$5,649,533	3 13.80%	\$5,851,704	4 8.18
Summary Student Services												
Total Positions	26.15		30.74		31.00		31.00		40.61	· ·	42.68	ر
Total	\$3,367,363	9.09%	\$3,738,523	10.26%	\$3,652,171	10.32%	\$4,170,898	11.44%	\$5,649,774	13.81%	\$5,901,704	4 8.25
Intercollegiate Athletics												
Positions	0.00		0.00		0.00		0.00		0.00	,	0.00	<u></u> ر
E&G Cost - Title IX	\$0	0.00%	\$0	0.00%	\$0	0.00%	\$0	0.00%	\$0	0.00%	\$0	0.0
E&G Cost - Other	\$0	0.00%	\$0		\$0		\$0	0.00%	\$0	0.00%	\$0	0.0
Total Educational & General	\$37,063,097	100.00%	\$36,427,501	100.00%	\$35,376,216	100.00%	\$36,468,458	100.00%	\$40,925,150	0 100.00%	\$71,514,678	8 100.0
Total Positions	257.49		265.22		240.23		240.23		265.31		279.11	

UF-HSC	2018-19)	2019-20		2020-21		2021-22		Actual 202	2-23	Estimated 20	23-24
UF-HSC	Expenditures	% of total	Expenditures	% of total	Expenditures	% of total	Expenditures	% of total	Expenditures	% of total	Expenditures	% of tota
Instruction & Research												
Positions	635.77		661.61		671.16		658.95		706.76		645.78	
General Academic Instruction	\$73,055,600	37.70%	\$70,439,776	36.75%	\$70,742,299	48.67%	\$73,159,141	46.70%	\$80,044,104	50.56%	\$74,083,486	43.83
Individual or Project Research	\$10,822,435		\$9,870,921	5.15%	\$10,569,648	7.27%	\$9,989,931	6.38%	\$7,355,767	4.65%	\$9,229,121	5.46
Public Service	\$94,095		\$85,010	0.04%	\$0	0.00%	\$22,820	0.01%	\$18,164	0.01%	\$102,602	0.06
Computing Support	\$53,358		\$230,228	0.12%	\$0	0.00%	\$0	0.00%	\$0	0.00%	\$0	0.00
Academic Administration	\$23,159,100		\$24,230,253	12.64%	\$19,730,084	13.57%	\$19,598,508	12.51%	\$20,671,831	13.06%	\$25,290,483	14.96
Total	\$107,184,588	55.31%	\$104,856,188	54.70%	\$101,042,031	69.52 %	\$102,770,400	65.60 %	\$108,089,866	68.27 %	\$108,705,692	64.31
Plant Operations & Maintenance												
Positions	230.31		226.95		223.50		216.89		215.76		208.40	
Plant Administration	\$4,934,258	2.55%	\$4,712,174	2.46%	\$4,966,626	3.42%	\$3,737,423	2.39%	\$5,523,579	3.49%	\$7,353,970	4.35
Utilities	\$11,433,023	5.90%	\$11,598,426	6.05%	\$8,213,673	5.65%	\$17,794,888	11.36%	\$10,920,532	6.90%	\$8,566,976	5.07
Building Maintenance	\$8,446,355	4.36%	\$8,285,319	4.32%	\$8,135,153	5.60%	\$10,633,669	6.79%	\$9,916,001	6.26%	\$7,457,182	4.41
Custodial Services	\$5,971,529	3.08%	\$6,291,450	3.28%	\$6,217,009	4.28%	\$6,154,654	3.93%	\$5,897,827	3.73%	\$6,951,214	4.11
Total	\$30,785,165	15.89%	\$30,887,369	16.11%	\$27,532,461	18.94%	\$38,320,634	24.46%	\$32,257,939	20.37%	\$30,329,342	17.94
Admin. Dir. & Support Services												
Positions	161.30		166.18		104.78		115.28		116.96		105.83	
General Administration	\$18,002,365	9.29%	\$18,069,538	9.43%	\$8,944,890	6.15%	\$8,312,498	5.31%	\$8,779,775	5.55%	\$8,574,732	5.07
Teaching Hospital & Allied Clinics												
Positions	237.60		214.58		41.53		48.95		80.21		77.72	
Patient Services	\$33,707,572	17.40%	\$33,393,068	17.42%	\$3,753,174	2.58%	\$3,207,684	2.05%	\$5,150,787	3.25%	\$17,218,468	10.19
Library/Audio Visual												
Positions	26.39		25.50		28.35		24.00		23.90		24.90	
Libraries	\$4,060,333		\$4,399,136	2.29%	\$4,078,724	2.81%	\$4,053,805	2.59%	\$4,045,191	2.56%	\$4,214,392	2.49
Audio Visual Services	\$33,003		\$91,433	0.05%	\$0	0.00%	\$0	0.00%	\$0	0.00%	¢1) <u>211</u> ,072	0.00
Total	\$4,093,336		\$4,490,569	2.34%	\$4,078,724	2.81%	\$4,053,805	2.59%	\$4,045,191	2.56%	\$4,214,392	2.49
Total Educational & General	\$193,773,026	100.00%	\$191,696,732	100.00%	\$145,351,280	100.00%	\$156,665,021	100.00%	\$158,323,558	100.00%	\$169,042,626	100.00

Beginning with FY 2021-22 Operating Budget reporting for University of Florida (UF) federal trust funds associated with IFAS and UF-Health are no longer included in Education and General reports. The activities associated with these trust funds are now reported in the Contracts & Grants and Auxiliaries budget entities. Refer to the Operating Budget Summary Publication overview section for details.

ECU MC	2018-19		2019-20		2020-21		2021-22		Actual 2022	2-23	Estimated 20	23-24
FSU-MS	Expenditures	% of total	Expenditures	% of total	Expenditures	% of tota						
Instruction & Research												
Positions	275.53		261.10		265.25		238.55		184.00		243.26	
General Academic Instruction	\$37,499,261	73.04%	\$37,686,919	74.19%	\$36,389,372	74.27%	\$35,070,463	73.65%	\$38,266,613	74.35%	\$39,086,645	76.57
Individual or Project Research	\$946,917	1.84%	\$912,627	1.80%	\$906,132	1.85%	\$815,892	1.71%	\$716,525	1.39%	\$720,494	1.41
Public Service	\$334,429	0.65%	\$293,303	0.58%	\$273,817	0.56%	\$114,307	0.24%	\$284,310	0.55%	\$252,615	0.49
Academic Advising	\$3,072,678	5.98%	\$2,943,628	5.79%	\$2,907,933	5.94%	\$3,023,749	6.35%	\$2,977,515	5.78%	\$2,949,711	5.78
Computing Support	\$0	0.00%	\$0	0.00%	\$0	0.00%	\$0	0.00%	\$0	0.00%	\$0	0.00
Academic Administration	\$4,166,985	8.12%	\$3,958,851	7.79%	\$3,731,280	7.62%	\$3,555,201	7.47%	\$3,276,007	6.36%	\$2,672,026	5.23
Total	\$46,020,270	89.64%	\$45,795,328	90.15%	\$44,208,534	90.23%	\$42,579,612	89.42 %	\$45,520,970	88.44%	\$45,681,491	89.49
Plant Operations & Maintenance												
Positions	0.00		0.00		0.00		0.00		0.00		0.00	
Plant Administration	\$0	0.00%	\$0	0.00%	\$0	0.00%	\$0	0.00%	\$0	0.00%	\$0	0.00
Utilities	\$0	0.00%	\$0	0.00%	\$0	0.00%	\$0	0.00%	\$0	0.00%	\$0	0.00
Building Maintenance	\$0	0.00%	\$0	0.00%	\$0	0.00%	\$0	0.00%	\$0	0.00%	\$0	0.00
Custodial Services	\$0	0.00%	\$0	0.00%	\$0	0.00%	\$0	0.00%	\$0	0.00%	\$0	0.00
Total	\$0	0.00%	\$0	0.00%	\$0	0.00%	\$0	0.00%	\$0	0.00%	\$0	0.00
Admin. Dir. & Support Services												
Positions	41.5		32.34		36.79		34		11		28.65	
General Administration	\$3,393,108	6.61%	\$2,999,774	5.91%	\$2,752,343	5.62%	\$2,917,671	5.72%	\$3,728,123	7.24%	\$3,137,696	6.15
Teaching Hospital & Allied Clinics												
Positions	0.00		0.00		0.00		0.00		0.00		0.00	
Patient Services	\$0	0.00%	\$0	0.00%	\$0	0.00%	\$0	0.00%	\$0	0.00%	\$0	0.00
Library/Audio Visual												
Positions	8.00		7.00		7.00		8.00		8.00		7.00	
Libraries	\$1,928,266	3.76%	\$2,003,422	3.94%	\$2,034,959	4.15%	\$2,121,685	4.46%	\$2,221,996	4.32%	\$2,228,820	4.37
Audio Visual Services	\$0	0.00%	\$0	0.00%	\$0	0.00%	\$0	0.00%	\$0	0.00%	\$0	0.00
Total	\$1,928,266	3.76%	\$2,003,422	3.94%	\$2,034,959	4.15%	\$2,121,685	4.46%	\$2,221,996	4.32%	\$2,228,820	4.37
Total Educational & General	\$51,341,644	100.00%	\$50,798,524	100.00%	\$48,995,836	100.00%	\$47,618,968	100.00%	\$51,471,089	100.00%	\$51,048,007	100.00
Total Positions	325.03		300.44		309.04		280.55		203.00		278.91	

			1	Actual and Es	timated Expenditur	es by Activity						
	2018-19		2019-20)	2020-21		2021-22		Actual 2022	2-23	Estimated 202	23-24
USF-HSC	Expenditures	% of total	Expenditures	% of total	Expenditures	% of total	Expenditures	% of total	Expenditures	% of total	Expenditures	% of tota
Instruction & Research												
Positions	781.05		816.74		805.81		796.33		818.10		813.59	
General Academic Instruction	\$85,985,221	52.36%	\$83,563,169		\$77,793,649	53.02%	\$76,870,988	53.18%	\$84,334,202	49.68%	\$102,281,930	51.93
Individual or Project Research	\$22,614,071	13.77%	\$18,684,227		\$22,273,643	15.18%	\$24,564,169	16.99%	\$27,454,226	16.17%	\$23,989,383	12.18
Public Service	\$72,670		\$62,448		\$12,072	0.01%	\$0	0.00%	\$0	0.00%	\$23,505,505 \$0	0.00
Academic Advising	\$863,082	0.53%	\$909,441		\$1,048,984	0.71%	\$1,573,387	1.09%	\$1,081,963	0.64%	\$1,349,262	0.69
Computing Support	\$10,581,084	6.44%	\$9,319,214		\$8,794,593	5.99%	\$8,997,837	6.22%	\$10,117,474	0.04 <i>%</i> 5.96%	\$9,140,399	4.64
Academic Administration	\$10,581,084	0.44 // 10.61 //	\$13,143,735		\$15,245,904	5.99 % 10.39%	\$9,462,191	6.22 <i>%</i> 6.55%	\$17,565,344	5.96 % 10.35 %	\$33,360,407	4.64 16.94
Total	\$137,532,759	83.75%	\$125,682,234		\$125,168,845	85.31%	\$121,468,572	84.03%	\$140,553,209		\$170,121,381	86.37
	\$107,00 - ,707	0011070	\$ 1 _0,00 _ ,_01	00.0170	¢1_0,100,010	00.0170	<i><i><i><i>q</i></i>11<i>1</i>1100<i>1</i>01111111111111</i></i>	010070	¢110,000, 1 0,	0210070	<i>(1, 0)11101</i>	
Institutes & Research Centers												
Positions	0.00		0.00		0.00		0.00		0.50		0.50	
Cost	\$0	0.00%	\$27,496	0.02%	\$274	0.00%	\$0	0.00%	\$17,651	0.01%	\$36,270	0.02
Plant Operations & Maintenance												
Positions	6.32		6.54		5.40		12.53		8.17		9.17	
Plant Administration	\$271,344	0.17%	\$257,228	0.17%	\$216,542	0.14%	\$4,694,424	3.25%	\$5,779,748	3.40%	\$6,250,544	3.17
Utilities	\$2,187,622	1.33%	\$2,034,617	1.35%	\$2,243,100	1.53%	\$2,021,066	1.40%	\$2,413,932	1.42%	\$2,422,320	1.23
Building Maintenance	\$4,052,939	2.47%	\$9,225,602	6.12%	\$2,519,380	1.72%	\$2,886,806	2.00%	\$5,189,341	3.06%	\$2,197,635	1.12
Custodial Services	\$301,739	0.18%	\$317,872	0.21%	\$315,148	0.21%	\$292,940	0.20%	\$403,380	0.24%	\$364,663	0.19
Total	\$6,813,644	4.15%	\$11,835,319		\$5,294,170	3.60%	\$9,895,236	6.85%	\$13,786,401		\$11,235,162	5.70
Admin. Dir. & Support Services												
Positions	54.49		80.56		69.36		75.82		72.05		79.42	
General Administration	\$9,177,098	5.59%	\$9,719,113	6.45%	\$12,122,220	8.26%	\$9,720,853	6.72%	\$10,466,530	6.17%	\$12,105,860	6.15
Teaching Hospital & Allied Clinics												
Teaching Hospital & Allied Clinics Positions	0.00		0.00		0.00		0.00		0.00		0.00	
Patient Services	\$0	0.00%	\$0.00	0.00%	\$0	0.00%	\$0	0.00%	\$0	0.00%	\$0	0.00
i uten services	ψυ	0.0070	ψŪ	0.0070	ψυ	0.00 %	ψŪ	0.0070	ψŪ	0.0070	ψυ	0.00
Library/Audio Visual												
Positions	17.25		13.57		15.43		13.43		14.32		15.02	
Libraries	\$10,053,065	6.12%	\$3,098,163	2.05%	\$2,836,245	1.93% \$	2,440,023	1.69% \$	\$ 2,844,958	1.68% 8	\$ 2,443,513	1.24
Audio Visual Services	\$0	0.00%	\$0	0.00%	\$0	0.00%	0	0.00%	0	0.00%	0	0.00
Total	\$10,053,065	6.12%	\$3,098,163	2.05%	\$2,836,245	1.93%	\$2,440,023	1.69%	\$2,844,958	1.68%	\$2,443,513	1.24
Student Services												
EEO/Minority Students												
Positions	0.00		0.00		0.00							
Cost	\$0	0.00%	\$0	0.00%	\$0	0.00%		0.00%		0.00%		0.00
Financial Aid												
Positions	0.00		0.00		0.00							
Cost	\$0	0.00%	\$0	0.00%	\$0	0.00%		0.00%		0.00%		0.00
Career Placement			+ •		+ ·							
Positions	0.00		0.00		0.00							
Cost	\$0	0.00%	\$0	0.00%	\$0	0.00%		0.00%		0.00%		0.00
Other Student Services	ψυ	0.00 /0	ψΟ	0.0070	ψυ	0.0070		0.0070		0.0070		0.00
Positions	0.00		3.97		3.39		7.31		10.16		10.22	
Cost	\$643,240	0.39%	\$436,495	0.29%	5.39 \$1,306,387	0.89% \$		0.71% \$		1.22% 5		0.52
	ψ043,240	0.37 /0	φ400,490	0.29/0	φ1,300,307	U.07/0 J	1,029,074	U./1/0 J	, 2,077,005	1.22/0 3	φ 1,027,070	0.32
Summary Student Services	0.00		0.07		0.00		F 04		10.17		10.00	
TT	0.00		3.97	0.29%	3.39 \$1,306,387	0.89%	7.31 \$1,029,074	0.71%	10.16 \$2,077,903	1.22%	10.22 \$1,027,678	0.52
Total Positions Total	\$643.240	().39%	34.30.495	0.27/0	UT., 101., 107	0.07/0						
Total	\$643,240		\$436,495									
	\$643,240 \$164,219,806 859.11		\$436,495 \$150,798,820 921.38		\$146,728,141 899.39	100.00%	\$144,553,758 905.42	100.00%	\$169,746,652 923.30		\$196,969,864 927.92	100.00

UF-IFAS	2018-19		2019-20		2020-21		2021-22		Actual 2022	2-23	Estimated 20	23-24
UF-IFA5	Expenditures	% of total	Expenditures	% of total	Expenditures	% of total						
Institutes & Research Centers												
Positions	777.91		780.57		790.06		939.64		1,254.22		759.93	
Cost	\$98,258,449	51.55%	\$97,172,771	51.83%	\$87,423,485	52.87%	\$89,695,377	50.13%	\$94,967,978	50.35%	\$87,894,464	44.11%
Plant Operations & Maintenance												
Positions	61.76		66.00		66.85		64.50		71.73		75.21	
Plant Administration	\$0	0.00%	\$0	0.00%	\$0	0.00%	\$0	0.00%		0.00%		0.00%
Utilities	\$7,358,128	3.86%	\$7,452,989	3.98%	\$7,204,302	4.36%	\$8,185,234	4.57%	\$7,786,292	4.13%		0.00%
Building Maintenance	\$10,301,043	5.40%	\$9,491,155	5.06%	\$11,624,367	7.03%	\$15,853,271	8.86%	\$15,213,716	8.07%	\$18,918,857	9.50%
Custodial Services	\$790,590	0.41%	\$809,918	0.43%	\$834,662	0.50%	\$856,665	0.48%	\$928,798	0.49%		0.00%
Total	\$18,449,761	9.68%	\$17,754,062	9.47%	\$19,663,331	11.89%	\$24,895,170	13.91 %	\$23,928,806	12.69%	\$18,918,857	9.50%
Admin. Dir. & Support Services												
Positions	132.79		139.96		133.3		168.88		245.00		349.14	
General Administration	\$16,429,360	8.62%	\$16,017,027	8.54%	\$15,860,179	9.59%	\$17,235,659	9.63%	\$21,065,995	11.17%	\$53,824,080	27.01%
Agricultural Extension Services												
Positions	594.75		549.22		535.74		564.87		293.37		370.84	
Cooperative Extension Services	\$57,465,846	30.15%	\$56,527,394	30.15%	\$42,393,387	25.64%	\$47,098,274	26.32%	\$48,662,904	25.80%	\$38,604,900	19.3 8%
Total Educational & General	\$190,603,416	100.00%	\$187,471,254	100.00%	\$165,340,382	100.00%	\$178,924,480	100.00%	\$188,625,683	100.00%	\$199,242,301	100.00%
Total Positions	1,567.21		1,535.75		1,525.95		1,737.89		1,864.32		1,555.12	

Beginning with FY 2021-22 Operating Budget reporting for University of Florida (UF) federal trust funds associated with IFAS and UF-Health are no longer included in Education and General reports. The activities associated with these trust funds are now reported in the Contracts & Grants and Auxiliaries budget entities. Refer to the Operating Budget Summary Publication overview section for details.

	2018-19		2019-20		2020-21		2021-22		Actual 2022	-23	Estimated 202	23-24
UCF-MS	Expenditures	% of total	Expenditures	% of total	Expenditures	% of total	Expenditures	% of total	Expenditures	% of total	Expenditures	% of total
Instruction & Research	225 (5		200 54		010.04				100.00		0.00	
Positions General Academic Instruction	225.65	42 51 0/	209.54	46.01.0/	¢22,172,000	40.27%	211.77	F1 000/	193.29	22.02.0/	0.00	46 110/
	\$19,981,905	43.51% 4.66%	\$22,402,558	46.31% 3.80%	\$22,172,606	49.37% 3.74%	\$26,032,455	51.09% 5.25%	\$16,919,313	33.03% 9.42%	\$22,424,871	46.11% 3.47%
Individual or Project Research	\$2,139,332		\$1,838,596		\$1,678,821		\$2,676,263		\$4,825,029		\$1,688,961	
Public Service	\$0 \$0	0.00%	\$0 ¢750.000	0.00%	\$0 \$0	0.00%	\$0 \$0	0.00%	\$0 \$0	0.00%	\$0 \$0	0.00%
Academic Advising	\$0 ¢2 915 419	0.00%	\$750,000 \$2,755,000	1.55% 7.76%	\$0 \$2,226,410	0.00%	\$0 ¢4 287 270	0.00% 8.41%	\$0 ¢7 807 524	0.00% 15.42%	\$0 ¢(587 528	0.00%
Computing Support Academic Administration	\$3,815,418	8.31%	\$3,755,602		\$3,326,410	7.41%	\$4,287,370 \$6,801,500		\$7,897,524		\$6,587,528	13.55%
Total	\$8,061,552 \$33,998,207	17.55% 74.03%	\$8,204,739 \$36,951,495	16.96% 76.39%	\$7,355,831 \$34,533,668	16.38% 76.90%	\$6,801,596 \$39,797,684	13.35% 78.11%	\$6,231,722 \$35,873,588	12.17% 70.03%	\$6,644,292 \$37,345,652	13.66% 76.79%
	\$00 , 550 ,2 01	1 1100 70	<i><i><i><i>ϕ</i>𝔅𝔅𝔅𝔅𝔅𝔅𝔅𝔅𝔅</i></i></i>	1010370	<i>40 1,000,000</i>	1013070	<i>\$6571517661</i>	7011170	400,010,000	10100 70	\$07,010,00 -	
Plant Operations & Maintenance												
Positions	9.00		9.00		9.00		8.00		8.00		10.00	
Plant Administration	\$0	0.00%	\$0	0.00%	\$0	0.00%	\$0	0.00%	\$0	0.00%	\$0	0.00%
Utilities	\$0	0.00%	\$0	0.00%	\$0	0.00%	\$0	0.00%	\$0	0.00%	\$0	0.00%
Building Maintenance	\$1,943,311	4.23%	\$1,358,554	2.81%	\$1,222,789	2.72%	\$998,426	1.96%	\$617,326	1.21%	\$0	0.00%
Custodial Services	\$0	0.00%	\$0	0.00%	\$0	0.00%	\$0	0.00%	\$0	0.00%	\$0	0.00%
Total	\$1,943,311	4.23%	\$1,358,554	2.81%	\$1,222,789	2.72%	\$998,426	1.96%	\$617,326	1.21%	\$0	0.00%
Admin. Dir. & Support Services												
Positions	18.00		17.00		17.00		18.00		24.00		30.00	
General Administration	\$2,012,317	4.38%	\$2,061,973	4.26%	\$1,697,251	3.78%	\$2,227,613	4.37%	\$6,478,028	12.65%	\$5,202,890	10.70%
Teaching Hospital & Allied Clinics												
Positions	0.00		0.00		0.00		0.00		0.00		20.00	
Patient Services	\$0	0.00%	\$0	0.00%	\$0	0.00%	\$0	0.00%	\$0	0.00%	\$0	0.00%
T 11												
Library/Audio Visual Positions	20.00		21.00		21.00		21.00		18.00		15.80	
		2 0 2 9/		2 9 2 9/		2 01 0/		2 55 9/		2 9 4 9/		2 (00/
Libraries	\$1,799,493	3.92%	\$1,845,957 \$1,1(2,20)	3.82%	\$1,754,052	3.91%	\$1,810,043	3.55%	\$1,453,391	2.84%	\$1,750,014	3.60%
Audio Visual Services Total	\$1,214,186 \$3,013,679	2.64% 6.56%	\$1,162,306 \$3,008,263	2.40% 6.22%	\$971,240 \$2,725,292	2.16% 6.07%	\$1,118,581 \$2,928,624	2.20% 5.75%	\$1,232,041 \$2,685,432	2.41% 5.24%	\$1,251,159 \$3,001,173	2.57%
10141	\$5,013,079	0.30%	\$3,008,203	0.22%	\$ 2,123,29 2	0.07%	\$2,920,024	5.75%	\$2,003,432	5.24%	\$5,001,175	0.17%
Student Services												
EEO/Minority Students												
Positions	0.00		0.00		0.00				0.00		0.00	
Cost	\$0	0.00%	\$0	0.00%	<u></u>	0.00%	\$0	0.00%	\$0	0.00%	\$0	0.00%
	\$ 0	0.00 /0	\$ 0	0.00 /0	\$0	0.00 /0	4 0					
Financial Aid	Ф О	0.00 %	φΟ	0.00 /0	50	0.00 %	ψŪ					
	.00	0.00 /0	.00 0.00	0.0070	\$0 0.00	0.00 %	ψŪ		0.00		0.00	
Financial Aid		6.01%		5.83%		5.77%	\$0	0.00%		0.00%	0.00 \$0	0.00%
Financial Aid Positions	0.00		0.00		0.00			0.00%	0.00			0.00%
Financial Aid Positions Cost	0.00		0.00		0.00			0.00%	0.00			0.00%
Financial Aid Positions Cost Career Placement	0.00 \$2,761,948		0.00 \$2,818,107		0.00 \$2,590,275			0.00%	0.00 \$0		\$0	0.00%
Financial Aid Positions Cost Career Placement Positions	0.00 \$2,761,948 0.00	6.01%	0.00 \$2,818,107 0.00	5.83%	0.00 \$2,590,275 0.00	5.77%	\$0		0.00 \$0 0.00 \$0	0.00%	\$0 0.00	
Financial Aid Positions Cost Career Placement Positions Cost	0.00 \$2,761,948 0.00	6.01%	0.00 \$2,818,107 0.00	5.83%	0.00 \$2,590,275 0.00	5.77%	\$0		0.00 \$0 0.00	0.00%	\$0 0.00	
Financial Aid Positions Cost Career Placement Positions Cost Other Student Services	0.00 \$2,761,948 0.00 \$0	6.01%	0.00 \$2,818,107 0.00 \$0	5.83%	0.00 \$2,590,275 0.00 \$0	5.77%	\$0 \$0		0.00 \$0 0.00 \$0	0.00%	\$0 0.00 \$0	
Financial Aid Positions Cost Career Placement Positions Cost Other Student Services Positions	0.00 \$2,761,948 0.00 \$0 18.00	6.01% 0.00%	0.00 \$2,818,107 0.00 \$0 18.00	5.83% 0.00%	0.00 \$2,590,275 0.00 \$0 19.75	5.77% 0.00%	\$0 \$0 19.75	0.00%	0.00 \$0 0.00 \$0 19.00	0.00%	\$0 0.00 \$0 18.00	0.00%
Financial Aid Positions Cost Career Placement Positions Cost Other Student Services Positions Cost	0.00 \$2,761,948 0.00 \$0 18.00	6.01% 0.00% 4.78%	0.00 \$2,818,107 0.00 \$0 18.00	5.83% 0.00% 4.50%	0.00 \$2,590,275 0.00 \$0 19.75	5.77% 0.00% 4.76%	\$0 \$0 19.75	0.00%	0.00 \$0 0.00 \$0 19.00	0.00% 0.00% 10.88%	\$0 0.00 \$0 18.00	0.00% 6.34%
Financial Aid Positions Cost Career Placement Positions Cost Other Student Services Positions Cost Summary Student Services	0.00 \$2,761,948 0.00 \$0 18.00 \$2,193,420	6.01% 0.00%	0.00 \$2,818,107 0.00 \$0 18.00 \$2,174,434	5.83% 0.00%	0.00 \$2,590,275 0.00 \$0 19.75 \$2,139,466	5.77% 0.00%	\$0 \$0 19.75 \$4,999,806	0.00%	0.00 \$0 0.00 \$0 19.00 \$5,572,001	0.00%	\$0 0.00 \$0 18.00 \$3,081,005	0.00%
Financial Aid Positions Cost Career Placement Positions Cost Other Student Services Positions Cost Summary Student Services Total Positions	0.00 \$2,761,948 0.00 \$0 18.00 \$2,193,420 18.00	6.01% 0.00% 4.78%	0.00 \$2,818,107 0.00 \$0 18.00 \$2,174,434 18.00	5.83% 0.00% 4.50%	0.00 \$2,590,275 0.00 \$0 19.75 \$2,139,466 19.75	5.77% 0.00% 4.76%	\$0 \$0 19.75 \$4,999,806 19.75	0.00% 9.81%	0.00 \$0 0.00 \$0 19.00 \$5,572,001 19.00	0.00% 0.00% 10.88%	\$0 0.00 \$0 18.00 \$3,081,005 18.00	0.00% 6.34%

FIU-MS	2018-19		2019-20		2020-21		2021-22		Actual 2022		Estimated 20	
110-1413	Expenditures	% of total	Expenditures	% of total	Expenditures	% of tot						
nstruction & Research												
Positions	380.52		324.70		317.60		308.54		301.76		297.34	
General Academic Instruction	\$18,556,071	37.37%	\$18,422,675	38.89%	\$16,204,165	33.83%	\$17,404,595	33.81%	\$14,568,787	29.51%	\$18,062,692	34.8
Individual or Project Research	\$231,596	0.47%	\$418,356	0.88%	\$637,182	1.33%	\$769,826	1.50%	\$409,719	0.83%	\$93,410	0.1
Public Service	\$0	0.00%	\$0	0.00%	\$0	0.00%	\$0	0.00%	\$0		\$0	
Academic Advising	\$532,025	1.07%	\$438,902	0.93%	\$619,181	1.29%	\$656,483	1.28%	\$586,793	1.19%	\$264,365	0.
Computing Support	\$314,938	0.63%	\$314,593	0.66%	\$305,065	0.64%	\$351,468	0.68%	\$464,538	0.94%	\$510,767	0.9
Academic Administration	\$25,342,089	51.03%	\$23,408,252	49.41%	\$28,548,270	59.60%	\$28,652,489	55.66%	\$28,716,053	58.17%	\$30,177,150	58.
Total	\$44,976,719	90.57%	\$43,002,778	90.77%	\$46,313,863	96.69%	\$47,834,861	92.93 %	\$44,745,890	90.64%	\$49,108,384	94.8
nstitutes & Research Centers												
Positions	0.00		0.00		0.00		6.70		7.81		7.43	
Institutes & Research Centers	\$0	0.00%	\$0	0.00%	\$0	0.00%	\$1,267,593	2.46%	\$1,351,332	2.74%	\$1,151,849	2.
lant Operations & Maintenance												
Positions	0.00		0.00		0.00		0.00		0.00		0.00	
Plant Administration	\$0	0.00%	\$0	0.00%	\$0	0.00%	\$0	0.00%	\$0	0.00%	\$0	0
Utilities	\$0	0.00%	\$0	0.00%	\$0	0.00%	\$0	0.00%	\$0	0.00%	\$0	0
Building Maintenance	\$240,453	0.48%	\$387,397	0.82%	\$200,465	0.42%	\$973,684	1.89%	\$1,735,266	3.52%	\$0	0.
Custodial Services	\$0	0.00%	\$0	0.00%	\$0	0.00%	\$0	0.00%	\$0		\$0	0.
Total	\$240,453	0.48%	\$387,397	0.82%	\$200,465	0.42%	\$973,684	1.89%	\$1,735,266	3.52%	\$0	0.
dmin. Dir. & Support Services												
Positions	35.55		32.82		0.00		0.00		0.00		0.00	
General Administration	\$2,960,741	5.96%	\$2,493,108	5.26%	\$184	0.00%	\$0	0.00%	\$0	0.00%	\$0	0.
eaching Hospital & Allied Clinics												
Positions	0.00		0.00		0.00		0.00		0.00		0.00	
Patient Services	\$0	0.00%	\$0	0.00%	\$0	0.00%	\$0	0.00%	\$0	0.00%	\$0	0
ibrary/Audio Visual												
Positions	10.00		9.00		9.50		8.00		8.50		8.50	
Libraries	\$1,482,871	2.99%	\$1,493,148	3.15%	\$1,382,825	2.89%	\$1,398,474	2.72%	\$1,533,951	3.11%	\$1,505,593	2
Audio Visual Services	\$0	0.00%	\$0		\$0	0.00%		0.00%		0.00%	\$0	-
Total	\$1,482,871	2.99%	\$1,493,148	3.15%	\$1,382,825	2.89%	\$1,398,474	2.72%	\$1,533,951	3.11%	\$1,505,593	2
otal Educational & General	\$49,660,784	100.00%	\$47,376,431	100.00%	\$47,897,337	100.00%	\$51,474,612	100.00%	\$49,366,439	100.00%	\$51,765,826	100
Total Positions	426.07		366.52		327.10		323.24		318.07		313.27	

FAU-MS	2018-19		2019-20		2020-21		2021-22		Actual 2022	2-23	Estimated 20	23-24
FAU-IVI5	Expenditures	% of total										
Instruction & Research												
Positions	148.26		145.89		160.37		172.76		178.38		175.61	
General Academic Instruction	\$16,033,612	59.90%	\$15,212,324	60.22%	\$15,092,763	60.77%	\$14,090,015	57.80%	\$15,008,835	57.65%	\$18,213,452	56.10%
Individual or Project Research	\$714,234	2.67%	\$1,167,543	4.62%	\$914,481	3.68%	\$1,208,484	4.96%	\$1,436,129	5.52%	\$627,562	1.93%
Public Service	\$567,267	2.12%	\$143,957	0.57%	\$88,291	0.36%	\$63,684	0.26%	\$344,723	1.32%	\$446,965	1.38%
Academic Advising	\$0	0.00%	\$0	0.00%	\$0	0.00%	\$0	0.00%	\$0	0.00%	\$0	0.00%
Computing Support	\$902,535	3.37%	\$919,745	3.64%	\$865,693	3.49%	\$929,318	3.81%	\$927,736	3.56%	\$1,009,108	3.11%
Academic Administration Total	\$6,548,408	24.47% 92.53%	\$5,934,875	23.49% 92.55%	\$5,826,866	23.46% 91.76%	\$6,322,342	25.94% 92.77%	\$6,325,724	24.30% 92.36%	\$10,103,903	31.12% 93.64%
Total	\$24,766,056	92.55%	\$23,378,444	92.55%	\$22,788,094	91.76%	\$22,613,843	92.77%	\$24,043,147	92.36%	\$30,400,990	93.04%
Plant Operations & Maintenance												
Positions	0.00		0.00		0.00		0.00		0.00		0.00	
Plant Administration	\$0	0.00%	\$0	0.00%	\$0	0.00%	\$0	0.00%	\$0	0.00%	\$0	0.00%
Utilities	\$0	0.00%	\$0	0.00%	\$0	0.00%	\$0	0.00%	\$0	0.00%	\$0	0.00%
Building Maintenance	\$0	0.00%	\$0	0.00%	\$159,351	0.64%	\$0	0.00%	\$0	0.00%	\$0	0.00%
Custodial Services	\$0	0.00%	\$0	0.00%	\$0	0.00%	\$0	0.00%	\$0	0.00%	\$0	0.00%
Total	\$0	0.00%	\$0	0.00%	\$159,351	0.64%	\$0	0.00%	\$0	0.00%	\$0	0.00%
Admin. Dir. & Support Services												
Positions	0.00		0.00		0.00		0.00		0.00		0.00	
General Administration	\$0	0.00%	\$0	0.00%	\$0	0.00%	\$0	0.00%	\$0	0.00%	\$0	0.00%
Teaching Hospital & Allied Clinics												
Positions	0.00		0.00		0.00		0.00		0.00		0.00	
Patient Services	\$0	0.00%	\$0	0.00%	\$0	0.00%	\$0	0.00%	\$0	0.00%	\$0	0.00%
Library/Audio Visual												
Positions	2.36		2.36		2.36		2.36		2.36		2.36	
Libraries	\$436,969	1.63%	\$413,464	1.64%	\$389,988	1.57%	\$448,496	1.84%	\$528,887	2.03%	\$510,300	1.57%
Audio Visual Services	\$0	0.00%	\$0	0.00%	\$0	0.00%	\$0	0.00%	\$0	0.00%	\$0	0.00%
Total	\$436,969	1.63%	\$413,464	1.64%	\$389,988	1.57%	\$448,496	1.84%	\$528,887	2.03%	\$510,300	1.57%
Student Services												
EEO/Minority Students												
Positions	0.00		0.00		0.00							
Cost	\$0	0.00%	\$0	0.00%	\$0	0.00%		0.00%		0.00%		0.00%
Financial Aid												
Positions	0.00		0.00		0.00							
Cost	\$0	0.00%	\$0	0.00%	\$0	0.00%		0.00%		0.00%		0.00%
Career Placement												
Positions	0.00		0.00		0.00							
Cost	\$0	0.00%	\$0	0.00%	\$0	0.00%		0.00%		0.00%		0.00%
Other Student Services												
Positions	11.61		13.61		12.30		11.90		13.24		14.24	
Cost	\$1,562,062	5.84%	\$1,468,825	5.81%	\$1,497,711	6.03%	\$1,315,046	5.39%	\$1,460,997	5.61%	\$1,553,130	4.78%
Summary Student Services Total Positions	11.61		13.61		12.30		11.90		13.24		14.24	
Total	\$1,562,062	5.84%	\$1,468,825	5.81%	\$1,497,711	6.03%	\$1,315,046	5.39%	\$1,460,997	5.61%	\$1,553,130	4.78%
Total Educational & General	\$26,765,087 162.23	100.00%	\$25,260,733 161.86	100.00%	\$24,835,144 175.03	100.00%	\$24,377,385 187.02	100.00%	\$26,033,031 193.98	100.00%	\$32,464,420 192.21	100.00%
Total Positions												

FAMU-FSU College of	2018-19		2019-20		2020-21		2021-22		Actual 2022	2-23	Estimated 20	023-24
Engineering	Expenditures	% of total	Expenditures	% of total	Expenditures	% of total	Expenditures	% of total	Expenditures	% of total	Expenditures	% of total
Instruction & Research												
Positions	86.74		86.99		86.00		97.66		91.31		58.74	
General Academic Instruction	\$13,908,152	86.33%	\$10,816,196	84.40%	\$12,698,928	88.68%	\$12,806,233	85.56%	\$13,187,159	82.99%	\$15,952,465	
Individual or Project Research	\$75,389	0.47%	\$100,082	0.78%	\$213,430	1.49%	\$119,951	0.80%	\$396,937	2.50%	\$141,681	0.67
Public Service	\$0	0.00%	\$0	0.00%	\$0	0.00%	\$0	0.00%	\$0	0.00%	\$0	0.00
Academic Advising	\$0	0.00%	\$0	0.00%	\$0	0.00%	\$0	0.00%	\$0	0.00%	\$0	0.00
Computing Support	\$0	0.00%	\$0	0.00%	\$0	0.00%	\$0	0.00%	\$0	0.00%	\$0	0.00
Academic Administration	\$552,120	3.43%	\$506,370	3.95%	\$438,881	3.06%	\$512,373	3.42%	\$659,814	4.15%	\$3,535,153	3 16.61
Total	\$14,535,661	90.22 %	\$11,422,648	89.13%	\$13,351,239	93.23%	\$13,438,557	89.78%	\$14,243,910	89.64%	\$19,629,299	92.25 °
Academic Infrastructure Support Orgs.												
Positions	0.00		0.00		0.00		0.00		0.00		0.00	
Cost	\$0	0.00%	\$0	0.00%	\$0	0.00%	\$0	0.00%	\$0	0.00%	\$0	0.00%
Institutes & Research Centers												
Positions	0		0		0		0		0		0	
Cost	\$0	0.00%	\$0	0.00%	\$0	0.00%	\$0	0.00%	\$0	0.00%	\$0	0.00%
Plant Operations & Maintenance												
Positions	0.00		0.00		0.00							
Plant Administration	\$0	0.00%	\$0	0.00%	\$0	0.00%	\$0	0.00%	\$0	0.00%	\$0	0.009
Utilities	\$1,451,749	9.01%	\$1,302,000	10.16%	\$930,155	6.50%	\$1,462,231	9.77%	\$1,584,628	9.97%	\$1,567,178	3 7.379
Building Maintenance	\$0	0.00%	\$0	0.00%	\$0	0.00%		0.00%	\$0	0.00%	\$0	0.00
Custodial Services	\$0	0.00%	\$0	0.00%	\$0	0.00%		0.00%	\$0	0.00%	\$0	0.009
Total	\$1,451,749	9.01%	\$1,302,000	10.16%	\$930,155	6.50%	\$1,462,231	9.77%	\$1,584,628	9.97%	\$1,567,178	7.37 %
Admin. Dir. & Support Services												
Positions	0		0		0		0		0		0	
General Administration	\$9,255	0.06%	\$10,667	0.08%	\$12,710	0.09%	\$10,877	0.07%	\$12,571	0.08%	\$21,489	0.10%
Radio/TV												
Positions	0.00		0.00		0.00		0.00		0.00		0.00	
Public Broadcasting Services	\$0	0.00%	\$0	0.00%	\$0	0.00%	\$0	0.00%	\$0	0.00%	\$0	0.00%
Library/Audio Visual												
Positions	0.00		0.00		0.00		0.00				0.00	
Libraries	\$12,265	0.08%	\$12,858		\$8,100	0.06%	\$13,930	0.09%	\$20,636		\$0	0.00
Audio Visual Services	\$0	0.00%	\$0		\$0	0.00%	\$0	0.00%	\$0		\$0	
Total	\$12,265	0.08%	\$12,858	0.10%	\$8,100	0.06%	\$13,930	0.09%	\$20,636	0.13%	\$0	0.00%
Museums & Galleries												
Positions	0.00		0.00		0.00		0.00		0.00		0.00	
Cost	\$0	0.00%	\$0	0.00%	\$0	0.00%	\$0	0.00%	\$0	0.00%	\$0	0.00%

FAMU-FSU College of	2018-19		2019-20		2020-21		2021-22		Actual 2022	-23	Estimated 20	23-24
Engineering	Expenditures	% of total										
Student Services												
EEO/Minority Students												
Positions	0.00		0.00		0.00		0.00		0.00		0.00	
Cost	\$0	0.00%	\$0	0.00%	\$0	0.00%	\$0	0.00%	\$0	0.00%	\$0	0.00%
Financial Aid												
Positions	0.00		0.00		0.00		0.00		0.00		0.00	
Cost	\$0	0.00%	\$0	0.00%	\$0	0.00%	\$0	0.00%	\$0	0.00%	\$0	0.00%
Career Placement												
Positions	0.00		0.00		0.00		0.00		0.00		0.00	
Cost	\$0	0.00%	\$0	0.00%	\$0	0.00%	\$0	0.00%	\$0	0.00%	\$0	0.00%
Other Student Services												
Positions	0.00		0.00		0.00		0.00		0.00		0.00	
Cost	\$102,418	0.64%	\$67,195	0.52%	\$18,035	0.13%	\$42,568	0.28%	\$28,120	0.18%	\$60,000	0.28%
Summary Student Services												
Total Positions	0.00		0.00		0.00		0.00		0.00		0.00	
Total	\$102,418	0.64%	\$67,195	0.52%	\$18,035	0.13%	\$42,568	0.28%	\$28,120	0.18%	\$60,000	0.28%
Intercollegiate Athletics												
Positions												
E&G Cost - Title IX	\$0	0.00%	\$0	0.00%	\$0	0.00%	\$0	0.00%	\$0	0.00%	\$0	0.00%
E&G Cost - Other	\$0	0.00%	\$0	0.00%	\$0	0.00%	\$0	0.00%	\$0	0.00%	\$0	0.00%
Total Educational & General	\$16,111,348	100.00%	\$12,815,368	100.00%	\$14,320,239	100.00%	\$14,968,163	100.00%	\$15,889,865	100.00%	\$21,277,966	100.00%
Total Positions	86.74		86.99		86.00		97.66		91.31		58.74	

Florida Postsecondary	2019-20		2020-21		2021-22		Actual 2022	2-23	Estimated 20	23-24
Comprehensive Transition										
Program (UCF)	Expenditures	% of total								
Instruction & Research										
Positions	0.00		7.00		9.00		8.00			
General Academic Instruction	\$0	0.00%	\$0	0.00%	\$0	0.00%	\$850	0.02%	\$0	0.00%
Individual or Project Research	\$12,379,000	100.00%	\$4,158,796	100.00%	\$5,808,117	100.00%	\$2,156,753	55.23%	\$5,474,215	60.93%
Public Service	\$0	0.00%	\$0	0.00%	\$0	0.00%	\$0	0.00%	\$0	0.00%
Academic Advising	\$0	0.00%	\$0	0.00%	\$0	0.00%	\$0	0.00%	\$0	0.00%
Computing Support	\$0	0.00%	\$0	0.00%	\$0	0.00%	\$0	0.00%	\$0	0.00%
Academic Administration	\$0	0.00%	\$0	0.00%	\$0	0.00%	\$0	0.00%	\$0	0.00%
Total	\$12,379,000	100.00%	\$4,158,796	100.00%	\$5,808,117	100.00%	\$2,157,603	55.25%	\$5,474,215	60.93%
Academic Infrastructure Support Orgs.										
Positions	0.00		0.00		0.00		0.00		0.00	
Cost	\$0	0.00%	\$0	0.00%	\$0	0.00%	\$0	0.00%	\$0	0.00%
Institutes & Research Centers										
Positions	0		0		0		0		0	
Cost	\$0	0.00%	\$0	0.00%	\$0	0.00%	\$0	0.00%	\$0	0.00%
Plant Operations & Maintenance										
Positions	0.00		0.00		0.00		0.00		0.00	
Plant Administration	\$0	0.00%	\$0	0.00%	\$0	0.00%	\$0	•	\$0	0.00%
Utilities	\$0	0.00%	\$0	0.00%	\$0	0.00%	\$0	0.00%	\$0	0.00%
Building Maintenance	\$0	0.00%	\$0	0.00%	\$0	0.00%	\$0	0.00%	\$0	0.00%
Custodial Services	\$0	0.00%	\$0	0.00%	\$0	0.00%	\$0	0.00%	\$0	0.00%
Total	\$0	0.00%	\$0	0.00%	\$0	0.00%	\$0	0.00%	\$0	0.00%
Admin. Dir. & Support Services										
Positions	0		0		0		0		0	
General Administration	\$0	0.00%	\$0	0.00%	\$0	0.00%	\$0	0.00%	\$0	0.00%
Radio/TV										
Positions	0.00		0.00		0.00		0.00		0.00	
Public Broadcasting Services	\$0	0.00%	\$0	0.00%	\$0	0.00%	\$0	0.00%	\$0	0.00%

Florida Postsecondary	2019-20		2020-21		2021-22		Actual 2022	2-23	Estimated 20	23-24
Comprehensive Transition										
Program (UCF)	Expenditures	% of total								
Library/Audio Visual										
Positions	0.00		0.00		0.00		0.00		0.00	
Libraries	\$0	0.00%	\$0	0.00%	\$0	0.00%	\$0	0.00%	\$0	0.00%
Audio Visual Services	\$0		\$0	0.00%	\$0	0.00%	\$0		\$0	
Total	\$0	0.00%	\$0	0.00%	\$0	0.00%	\$0	0.00%	\$0	0.00%
Museums & Galleries										
Positions	0.00		0.00		0.00		0.00		0.00	
Cost	\$0	0.00%	\$0	0.00%	\$0	0.00%	\$0	0.00%	\$0	0.00%
Student Services										
EEO/Minority Students										
Positions	0.00		0.00		0.00		0.00		0.00	
Cost	\$0	0.00%	\$0	0.00%	\$0	0.00%	\$0	0.00%	\$0	0.00%
Financial Aid										
Positions	0.00		0.00		0.00		0.00		0.00	
Cost	\$0	0.00%	\$0	0.00%	\$0	0.00%	\$0	0.00%	\$0	0.00%
Career Placement										
Positions	0.00		0.00		0.00		0.00		0.00	
Cost	\$0	0.00%	\$0	0.00%	\$0	0.00%	\$0	0.00%	\$0	0.00%
Other Student Services										
Positions	0.00		0.00		0.00		0.00		0.00	
Cost	\$0	0.00%	\$0	0.00%	\$0	0.00%	\$1,747,584	44.75%	\$3,510,350	39.07%
Summary Student Services										
Total Positions	0.00		0.00		0.00		0.00		0.00	
Total	\$0	0.00%	\$0	0.00%	\$0	0.00%	\$1,747,584	44.75%	\$3,510,350	39.07%
Intercollegiate Athletics										
Positions										
E&G Cost - Title IX	\$0	0.00%	\$0	0.00%	\$0	0.00%	\$0	0.00%	\$0	0.00%
E&G Cost - Other	\$0	0.00%	\$0	0.00%	\$0	0.00%	\$0	0.00%	\$0	0.00%
Total Educational & General	\$12,379,000	100.00%	\$4,158,796	100.00%	\$5,808,117	100.00%	\$3,905,187	100.00%	\$8,984,565	100.00%
Total Positions	0.00		7.00		9.00		8.00		0.00	

	2021-22		Actual 2022	2-23	Estimated 2023-24			
USF-CYBERSECURITY	Expenditures	% of total	Expenditures	% of total	Expenditures	% of total		
Instruction & Research								
Positions			13.23		13.59			
General Academic Instruction			\$2,608,876	60.91%	\$3,612,960	34.41%		
Individual or Project Research			\$0	0.00%	\$0	0.00%		
Public Service			\$0	0.00%	\$0	0.00%		
Academic Advising			\$0	0.00%	\$0	0.00%		
Computing Support			\$0	0.00%	\$0	0.00%		
Academic Administration			\$0	0.00%	\$0	0.00%		
Total	\$0	0.00%	\$2,608,876	60.91 %	\$3,612,960	34.41%		
Institutes & Research Centers								
Positions	0		7.11		6.11			
Cost	\$0		\$1,674,286	39.09%	\$6,887,040	65.59%		
Plant Operations & Maintenance								
Positions								
Plant Administration								
Utilities								
Building Maintenance								
Custodial Services								
Total	\$0	0.00%	\$0	0.00%	\$0	0.00%		
Student Services								
EEO/Minority Students								
Positions								
Cost								
Financial Aid								
Positions								
Cost								
Career Placement								
Positions								
Cost								
Other Student Services								
Positions								
Cost								
Summary Student Services								
Total Positions	0.00		0.00		0.00			
Total	\$0		\$0	0.00%	\$0	0.00%		
Intercollegiate Athletics								
Positions								
E&G Cost - Title IX								
E&G Cost - Other								
Total Educational & General	\$0		¢1 702 160	100.00%	\$10,500,000	100.00%		
			\$4,283,162	100.00%		100.00%		
Total Positions	0.00		20.34		19.70			

_ al 1%)% 0% 0% 0% 0% ____ 9% 0% ____ 0% 0%

UCF-COMMUNITY	Actual 2022	2-23	Estimated 2023-24			
SCHOOL GRANT						
PROGRAM	Expenditures	% of total	Expenditures	% of total		
Instruction & Research						
Positions	0.00					
General Academic Instruction	0.00		\$11,000,000	100.00%		
Individual or Project Research	0.00		\$0			
Public Service	0.00					
Academic Advising	0.00					
Computing Support	0.00					
Academic Administration Total	0.00 \$0	0.00%	\$11,000,000	100.00%		
	ψŪ	0.00 /0	<i>411,000,000</i>	100.007		
Institutes & Research Centers Positions	0.00					
Cost	0.00 0.00	0.00%		0.00%		
	0.00	0.0070		5100		
Plant Operations & Maintenance Positions	0.00					
Plant Administration	0.00					
Utilities	0.00					
Building Maintenance	0.00					
Custodial Services	0.00					
Total	\$0	0.00%	\$0	0.00%		
Student Services						
EEO/Minority Students	0.00					
Positions	0.00					
Cost	0.00					
Financial Aid	0.00					
Positions	0.00					
Cost	0.00					
Career Placement	0.00					
Positions	0.00					
Cost	0.00					
Other Student Services	0.00					
Positions	0.00					
Cost	0.00					
Summary Student Services	0.00					
Total Positions Total	0.00 \$0	0.00%	0.00 \$0	0.00%		
10741	\$0	0.00%	5 0	0.00%		
Intercollegiate Athletics	~ ~ ~					
Positions	0.00					
E&G Cost - Title IX	0.00					
E&G Cost - Other	0.00					
Total Educational & General	\$0	0.00%	\$11,000,000	100.00%		
Total Positions	0.00		0.00			

BOARD OF GOVERNORS GENERAL OFFICE

APPROPRIATION CATEGORY	_	2022-2023 ACTUAL EXPENDITURES	2023-2024 ESTIMATED EXPENDITURES
EXECUTIVE DIRECTION & SUPPORT SERVICES:	•		
SALARIES AND BENEFITS	\$	7,408,809	\$ 8,152,732
OTHER PERSONAL SERVICES	\$	36,505	\$ 87,634
EXPENSES	\$	728,879	\$ 893,781
OPERATING CAPITAL OUTLAY	\$	1,093	\$ 17,732
CONTRACTED SERVICES	\$	953,053	\$ 857,903
HUMAN RESOURCES	\$	24,980	\$ 24,980
RISK MANAGEMENT INSURANCE	\$	9,304	\$ 9,304
NORTHWEST REGIONAL DATA CENTER	\$	349,859	\$ 361,633
BOG PROJECTS	\$	5,501,134	\$ 850,000
TOTAL EXECUTIVE DIRECTION & SUPPORT SERVICES:	\$	15,013,616	\$ 11,255,699
TOTAL BY FUND			
GENERAL REVENUE	\$	14,025,782	\$ 10,096,935
FACILITIES CONSTRUCTION ADMIN TRUST FUND	\$	987,772	\$ 1,137,449
OPERATIONS & MAINTENANCE TRUST FUND	\$	62	\$ 21,315
TOTAL:	\$	15,013,616	\$ 11,255,699

CONTRACTS AND GRANTS

CONTRACTS AND GRANTS

The Contracts and Grants budget contains activities in support of research, public service, and training. These activities are funded with awards from federal, state, local, and private resources.

Each university has established budget to support anticipated grant activities for 2023-2024 and to cover encumbrances from June 30, 2023. A total system budget for 2023-2024 of \$3,539,711,076, a 4.02 percent decrease from actual 2022-2023 expenditures, has been established.

Beginning with FY 2021-22 Operating Budget reporting for University of Florida (UF) federal trust funds associated with IFAS and UF-Health are no longer included in Education and General reports. The activities associated with these trust funds are now reported in the Contracts & Grants budget entities. Refer to the Operating Budget Summary Publication overview section for details.

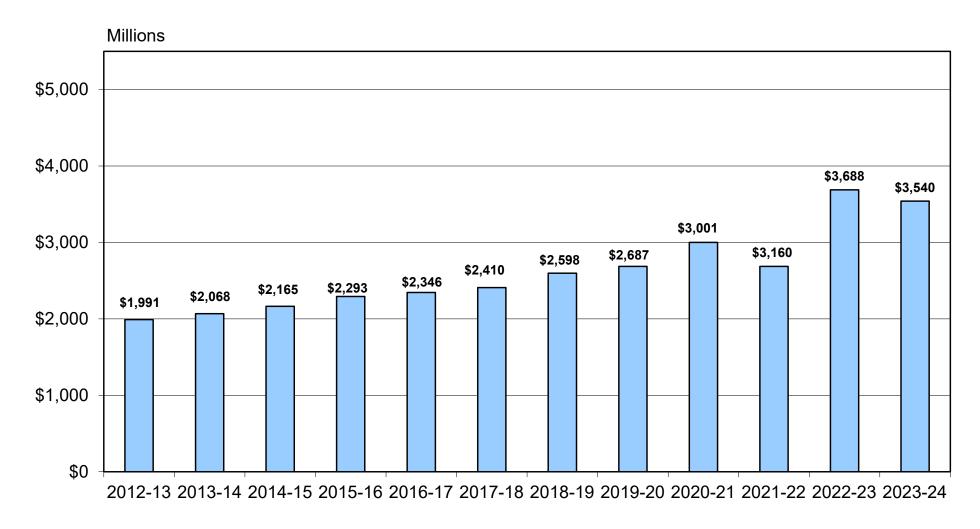
STATE UNIVERSITY SYSTEM OF FLORIDA CONTRACTS AND GRANTS 2023-2024

UNIVERSITY	2022-2023 POSITIONS			2023-2024 Positions	2023-2024 ESTIMATED EXPENDITURES		EXPENDITURES % CHANGE FROM 2022-2023 TO 2023-2024
UNIVERSITY OF FLORIDA	5,801.70	\$	2,098,842,602	6,232.96	\$	1,941,057,897	-7.52%
FLORIDA STATE UNIVERSITY	1,167.60	\$	316,168,112	1,048.50	\$	354,946,950	12.27%
FLORIDA A&M UNIVERSITY	544.65	\$	128,008,229	547.76	\$	84,972,838	-33.62%
UNIVERSITY OF SOUTH FLORIDA	2,261.43	\$	495,625,974	2,151.13	\$	526,515,910	6.23%
FLORIDA ATLANTIC UNIVERSITY	415.06	\$	87,172,092	397.18	\$	96,461,666	10.66%
UNIVERSITY OF WEST FLORIDA	111.51	\$	34,374,140	110.32	\$	27,658,924	-19.54%
UNIVERSITY OF CENTRAL FLORIDA	731.76	\$	225,040,733	653.20	\$	238,611,108	6.03%
FLORIDA INTERNATIONAL UNIVERSITY	1,347.37	\$	244,361,606	1,370.58	\$	226,180,239	-7.44%
UNIVERSITY OF NORTH FLORIDA	256.15	\$	17,985,827	256.15	\$	10,089,637	-43.90%
FLORIDA GULF COAST UNIVERSITY	70.25	\$	34,663,285	72.87	\$	26,491,666	-23.57%
NEW COLLEGE OF FLORIDA	18.04	\$	3,633,687	23.63	\$	4,644,079	27.81%
FLORIDA POLYTECHNIC UNIVERSITY	6.17	\$	2,090,983	4.82	\$	2,080,162	-0.52%
TOTALS	12,731.69	\$	3,687,967,270	12,869.10	\$	3,539,711,076	-4.02%
	======			======			========

Beginning with FY 2021-22 Operating Budget reporting for University of Florida (UF) federal trust funds associated with IFAS and UF-Health are no longer included in Education and General reports. The activities associated with these trust funds are now reported in the Contracts & Grants budget entities. Refer to the Operating Budget Summary Publication overview section for details.

State University System of Florida Contracts and Grant Expenditures

Actual 2012-13 through 2022-23; Estimated 2023-24



Beginning with FY 2021-22 Operating Budget reporting, the University of Florida federal trust funds associated with UF-IFAS and UF-Health that were previously reported in Education & General budget entities are now being reported in Contracts & Grants budget entities.

AUXILIARY ENTERPRISES

AUXILIARY ENTERPRISES

Auxiliary Enterprises are university operations that are self-supporting through fees, payments and charges. Student housing, food services, bookstores, student health centers, transportation and parking services, facilities management, and computer support are among the major services provided to and supported by the students and staff.

Each year, the universities establish an auxiliary budget to support anticipated growth for their auxiliary units. A total estimated budget for 2023-2024 of \$2,184,414,072, a 14.26 percent increase over actual 2022-2023 expenditures, has been established.

Beginning with FY 2021-22 Operating Budget reporting for University of Florida (UF) federal trust funds associated with IFAS and UF-Health are no longer included in Education and General reports. The activities associated with these trust funds are now reported in Auxiliaries budget entities. Refer to the Operating Budget Summary Publication overview section for details.

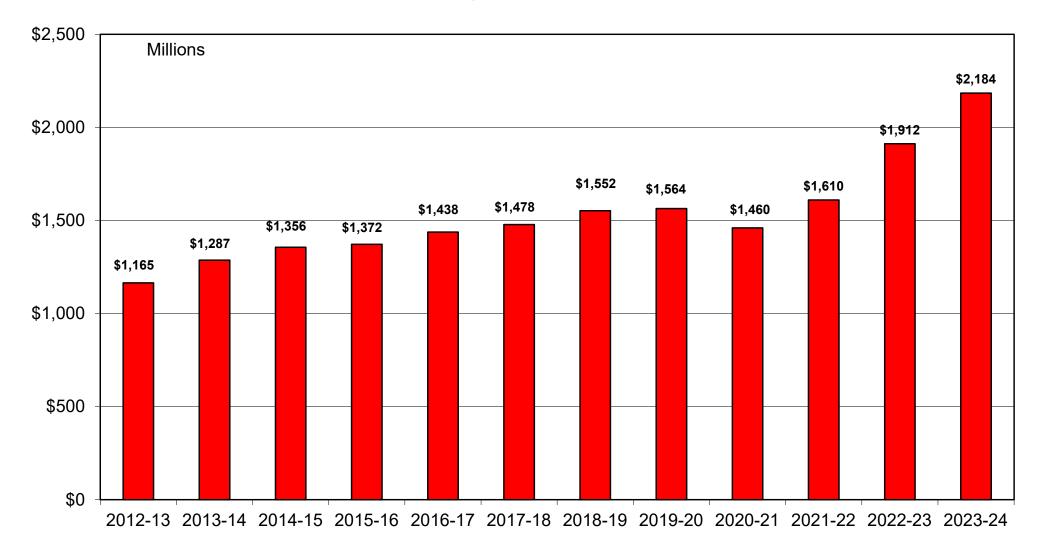
STATE UNIVERSITY SYSTEM OF FLORIDA AUXILIARY EXPENDITURES 2023-2024

							EXPENDITURES
			2022-2023			2023-2024	% CHANGE
	2022-2023		ACTUAL	2023-2024		ESTIMATED	FROM 2022-2023
UNIVERSITY	POSITIONS	E	XPENDITURES	POSITIONS	I	EXPENDITURES	TO 2023-2024
	1 729 50	- ድ	496 000 200	1 722 00	¢		
UNIVERSITY OF FLORIDA	1,738.50		486,088,399	1,733.00		465,957,033	-4.14%
FLORIDA STATE UNIVERSITY	1,467.11	\$	354,310,417	1,429.95	\$	456,525,416	28.85%
FLORIDA A&M UNIVERSITY	165.61	\$	35,618,630	165.61	\$	60,163,058	68.91%
UNIVERSITY OF SOUTH FLORIDA	954.28	\$	245,217,730	959.11	\$	300,075,353	22.37%
FLORIDA ATLANTIC UNIVERSITY	719.60	\$	129,017,945	697.49	\$	167,304,676	29.68%
UNIVERSITY OF WEST FLORIDA	159.57	\$	36,602,564	162.05	\$	39,568,141	8.10%
UNIVERSITY OF CENTRAL FLORIDA	1,632.42	\$	257,476,906	1,614.78	\$	292,912,064	13.76%
FLORIDA INTERNATIONAL UNIVERSITY	1,188.20	\$	267,059,539	1,212.03	\$	282,699,041	5.86%
UNIVERSITY OF NORTH FLORIDA	353.47	\$	57,734,002	353.47	\$	70,029,551	21.30%
FLORIDA GULF COAST UNIVERSITY	148.01	\$	31,413,002	150.01	\$	31,722,856	0.99%
NEW COLLEGE OF FLORIDA	20.05	\$	5,880,228	19.13	\$	6,514,615	10.79%
FLORIDA POLYTECHNIC UNIVERSITY	7.51	\$	5,316,171	8.92	\$	10,942,268	105.83%
TOTALS	8,554.33	\$	1,911,735,533	8,505.55	\$	 2,184,414,072	14.26%

Beginning with FY 2021-22 Operating Budget reporting for University of Florida (UF) federal trust funds associated with IFAS and UF-Health are no longer included in Education and General reports. The activities associated with these trust funds are now reported in the Auxiliaries budget entities. Refer to the Operating Budget Summary Publication overview section for details.

State University System of Florida Auxiliary Expenditures

Actual 2012-2013 through 2022-2023; Estimated 2023-2024



LOCAL FUNDS

STATE UNIVERSITY SYSTEM OF FLORIDA LOCAL FUNDS 2023-2024

			EXPENDITURES
	2022-2023	2023-2024	% CHANGE
	ACTUAL	ESTIMATED	FROM 2022-2023
	EXPENDITURES	EXPENDITURES	TO 2023-2024
Student Activity	\$111,355,028	\$143,862,240	29.19%
Student Financial Aid	\$2,330,352,680	\$2,395,317,675	2.79%
Concessions	\$4,343,417	\$5,390,457	24.11%
Intercollegiate Athletics	\$516,404,860	\$518,224,104	0.35%
T 1 1 F	¢<5 541 100	ΦΩζ 000 070	
Technology Fee	\$65,541,190	\$86,999,273	32.74%
Board Approved Food	\$3,052,286	\$4,909,593	60.85%
Board Approved Fees	\$3,032,280	\$ 4 ,909,093	00.05 /0
Self-Insurance Programs	\$21,289,628	\$27,863,697	30.88%
Sen insurance i rograms	Ψ21,207,020	φ27,000,077	
Total	\$3,052,339,089	\$3,182,567,039	4.27%
	===========	===========	======

The Local Funds budget entity for the universities contains operating resources for the seven specific areas above. The Universities have established budget to support anticipated growth for these operations. A total estimated budget for 2023-2024 of \$3,182,567,039, a 4.27 percent increase over actual 2022-2023 expenditures, has been established.

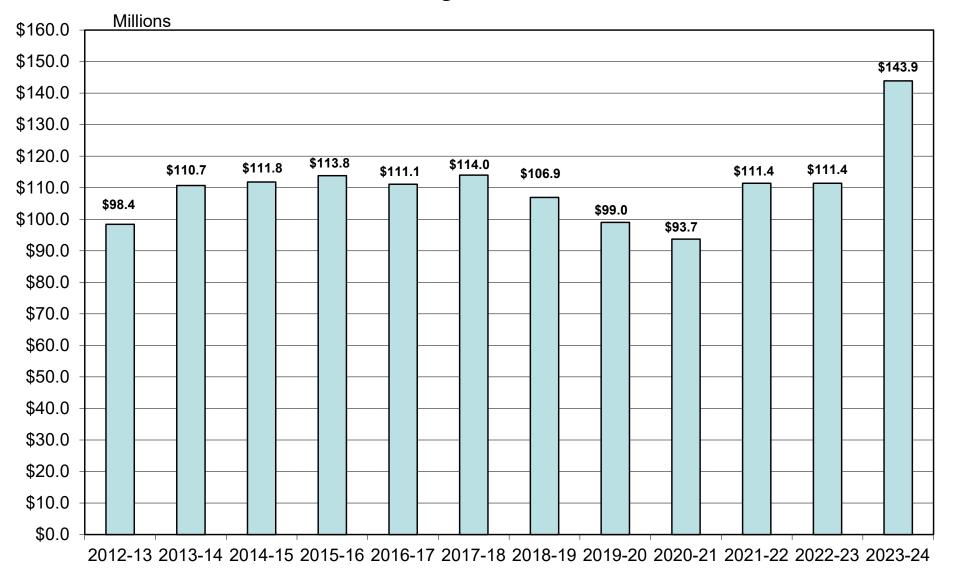
STATE UNIVERSITY SYSTEM OF FLORIDA STUDENT ACTIVITIES 2023-2024

					EXPENDI	ΓURES
		2022-2023	20	23-2024	% CHAI	NGE
		ACTUAL	EST	IMATED	FROM 202	2-2023
UNIVERSITY	EX	PENDITURES	EXPE	NDITURES	<u>TO 2023-</u>	2024
University of Florida		\$21,666,485		\$24,116,019		11.31%
Florida State University		\$15,172,032		\$16,336,903		7.68%
Florida A&M University		\$1,521,940		\$1,570,753		3.21%
University of South Florida		\$17,757,113		\$26,650,184		50.08%
Florida Atlantic University		\$5,047,825		\$7,659,998		51.75%
University of West Florida		\$3,289,119		\$3,431,223		4.32%
University of Central Florida		\$17,420,926		\$30,578,969		75.53%
Florida International University		\$18,516,209		\$20,582,792		11.16%
University of North Florida		\$5,655,417		\$7,298,828		29.06%
Florida Gulf Coast University		\$4,633,837		\$4,868,931		5.07%
New College of Florida		\$290,558		\$293,440		0.99%
Florida Polytechnic University		\$383,567		\$474,200	_	23.63%
Total	\$	111,355,028	\$ =	143,862,240	-	29.19%

These resources are generated primarily from the activity and service fee which each university is authorized to charge its students as a component of the fee schedule. The level of the fee varies by university, depending on the purposes and programs for which it is intended to support. Activities commonly supported by these revenues include student government, cultural events, organizations, intramural/club sports, etc. The level of revenue varies among universities since the operating philosophies vary by campus. For example, a portion of UF's revenue is deposited into the auxiliary enterprises budget entity in support of the Reitz Union. Conversly, FSU operates its student union within the student activity budget.

State University System of Florida Student Activities

Actual 2012-13 through 2022-23; Estimated 2023-24



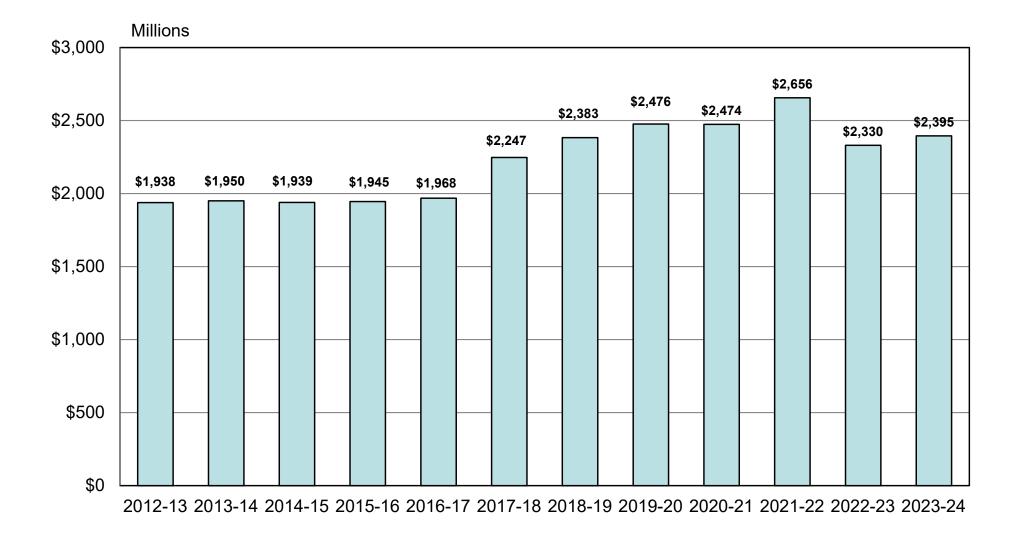
STATE UNIVERSITY SYSTEM OF FLORIDA STUDENT FINANCIAL AID 2023-2024

					EXPENDITURES
		2022-2023		2023-2024	% CHANGE
		ACTUAL]	ESTIMATED	FROM 2022-2023
<u>UNIVERSITY</u>	EΧ	PENDITURES	ΕX	PENDITURES	<u>TO 2023-2024</u>
University of Florida		\$565,931,828		\$544,008,522	-3.87%
Florida State University		\$207,051,207		\$226,807,526	9.54%
Florida A&M University		\$53,194,619		\$54,209,851	1.91%
University of South Florida		\$372,481,562		\$398,430,176	6.97%
Florida Atlantic University		\$215,550,001		\$213,258,127	-1.06%
University of West Florida		\$85,619,725		\$84,159,000	-1.71%
University of Central Florida		\$497,958,521		\$540,594,540	8.56%
Florida International University		\$233,771,232		\$241,292,721	3.22%
University of North Florida		\$51,506,367		\$40,774,611	-20.84%
Florida Gulf Coast University		\$31,536,247		\$35,659,066	13.07%
New College of Florida		\$4,490,998		\$4,742,535	5.60%
Florida Polytechnic University		\$11,260,373		\$11,381,000	1.07%
Total	\$	2,330,352,680	\$	2,395,317,675	2.79% ======

The budget for this activity represents the amounts for which the university is fiscally accountable. The variances in the level of financial aid among the universities relates to the various operational philosophies and the manner in which the accounting records are maintained, as well as the mix among the sources of aid. Section 1009.24(6), Florida Statutes, requires that "a minimum of 75 percent of funds from the student financial aid fee for new financial aid awards shall be used to provide financial aid based on absolute need."

State University System of Florida Financial Aid Expenditures

Actual 2012-13 through 2022-23; Estimated 2023-24



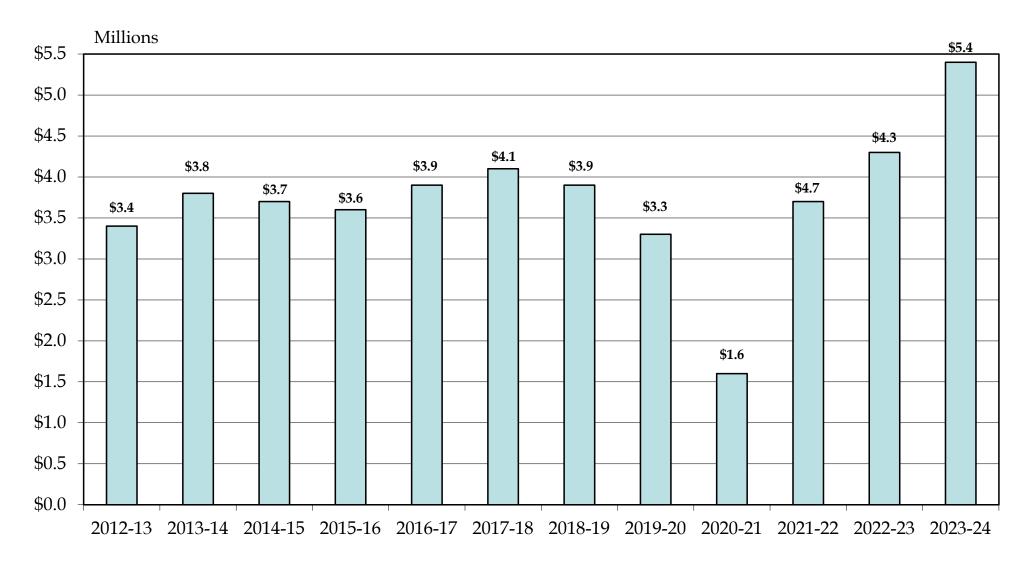
STATE UNIVERSITY SYSTEM OF FLORIDA CONCESSIONS 2023-2024

			EXPENDITURES
	2022-2023	2023-2024	% CHANGE
	ACTUAL	ESTIMATED	FROM 2022-2023
UNIVERSITY	EXPENDITURES	EXPENDITURES	<u>TO 2023-2024</u>
University of Florida	\$959,690	\$761,886	-20.61%
Florida State University	\$410,210	\$571,730	39.37%
Florida A&M University	\$180,748	\$427,982	136.78%
University of South Florida	\$350,610	\$470,869	34.30%
Florida Atlantic University	\$439,422	\$613,210	39.55%
University of West Florida	\$149,289	\$101,600	-31.94%
University of Central Florida	\$447,984	\$800,000	78.58%
Florida International University	\$937,133	\$1,087,029	16.00%
University of North Florida	\$146,563	\$212,374	44.90%
Florida Gulf Coast University	\$293,754	\$294,002	0.08%
New College of Florida	\$3,234	\$30,775	851.61%
Florida Polytechnic University	\$24,780	\$19,000	-23.33%
Total	\$ 4,343,417	\$ 5,390,457	24.11%
	======	=======	=====

Concession revenues are royalties that are generated from various vending machines located throughout the campus of the universities. Since the methods of operation vary among universities, the level of revenues differ. For example, a university may have fewer vending machines because strategically located food service units serve most of its needs. In turn, revenues generated from concession actitivities are mainly used to pay the cost of operating the vending machines on campus. These resources are also allocated to various academic, administrative, and student units on campus to fund a variety of activities such as student recruitment and retention programs; faculty, staff and student recognition programs and various organizations and events.

State University System of Florida Concession Expenditures

Actual 2012-13 through 2022-23; Estimated 2023-24



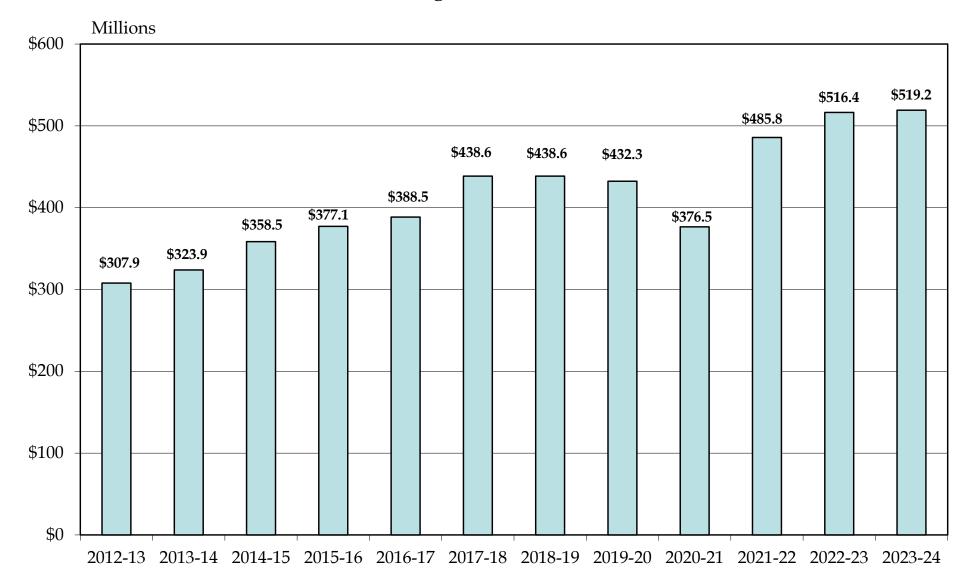
STATE UNIVERSITY SYSTEM OF FLORIDA INTERCOLLEGIATE ATHLETICS 2023-2024

					EXPENDITURES
		2022-2023		2023-2024	% CHANGE
		ACTUAL	Ι	ESTIMATED	FROM 2022-2023
UNIVERSITY	EX	PENDITURES	ΕX	PENDITURES	<u>TO 2023-2024</u>
University of Florida		\$171,490,600		\$162,835,147	-5.05%
Florida State University		\$108,004,063		\$115,954,662	7.36%
Florida A&M University		\$10,606,220		\$10,072,000	-5.04%
University of South Florida		\$54,309,807		\$49,927,333	-8.07%
Florida Atlantic University		\$27,981,075		\$32,698,945	16.86%
University of West Florida		\$7,411,607		\$6,764,734	-8.73%
University of Central Florida		\$76,592,557		\$80,280,046	4.81%
Florida International University		\$33,674,428		\$34,054,862	1.13%
University of North Florida		\$12,046,515		\$11,381,151	-5.52%
Florida Gulf Coast University		\$13,973,489		\$13,852,356	-0.87%
New College of Florida		\$6,972		\$1,002,569	
Florida Polytechnic University		\$314,499		\$402,868	28.10%
Total	\$	516,411,832	\$	519,226,673	0.55%
				==========	==========

Revenues to support this activity are primarily derived from sporting event ticket sales and the student athletic fee that each university is authorized to collect as a component of the fee schedule. Revenues are expended towards travel expenses, advertising, salaries and benefits and scholarships for student athletics.

State University System of Florida Intercollegiate Athletic Expenditures

Actual 2012-13 through 2022-23; Estimated 2023-24



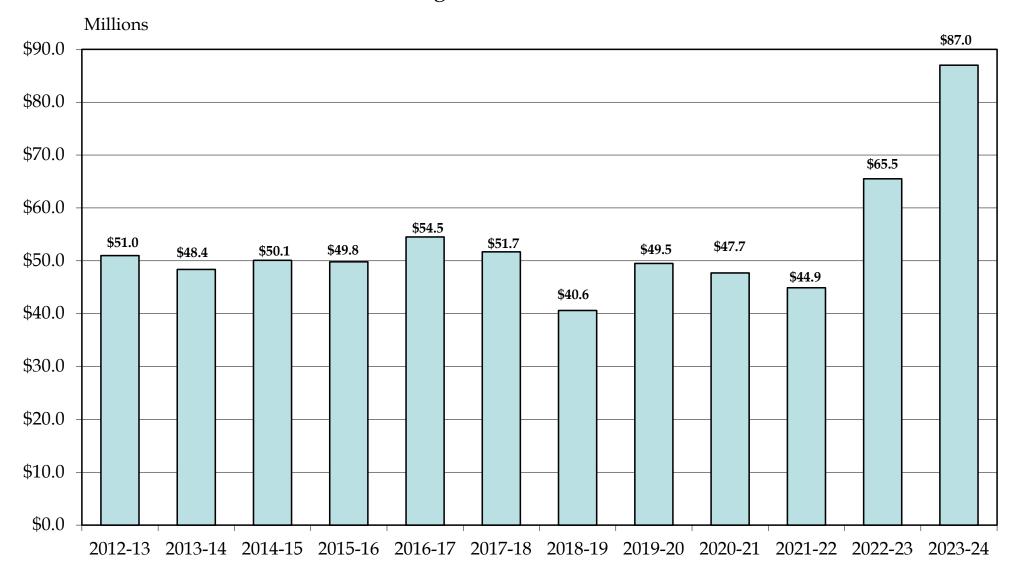
STATE UNIVERSITY SYSTEM OF FLORIDA TECHNOLOGY FEE 2023-2024

<u>UNIVERSITY</u>	2022-2023 ACTUAL <u>PENDITURES</u>	ES	2023-2024 STIMATED ENDITURES	EXPENDITURES % CHANGE FROM 2022-2023 <u>TO 2023-2024</u>
University of Florida	\$7,090,187		\$8,500,000	19.88%
Florida State University	\$5,843,801		\$9,662,061	65.34%
Florida A&M University	\$180,748		\$427,982	136.78%
University of South Florida	\$11,993,539		\$26,280,470	119.12%
Florida Atlantic University	\$4,959,641		\$4,000,000	-19.35%
University of West Florida	\$1,852,564		\$1,322,234	-28.63%
University of Central Florida	\$13,247,755		\$18,056,577	36.30%
Florida International University	\$15,463,494		\$13,934,464	-9.89%
University of North Florida	\$2,355,828		\$2,575,155	9.31%
Florida Gulf Coast University	\$2,393,201		\$2,100,000	-12.25%
New College of Florida	\$135,652		\$121,330	-10.56%
Florida Polytechnic University	\$24,780		\$19,000	-23.33%
Total	\$ 65,541,190 ======	\$	86,999,273 ======	32.74%

Revenues generated from this student fee are to be used to enhance instructional technology resources for students and faculty, as authorized in F.S. 1009.24(13).

State University System of Florida Technology Fee Expenditures

Actual 2012-13 through 2022-23; Estimated 2023-24



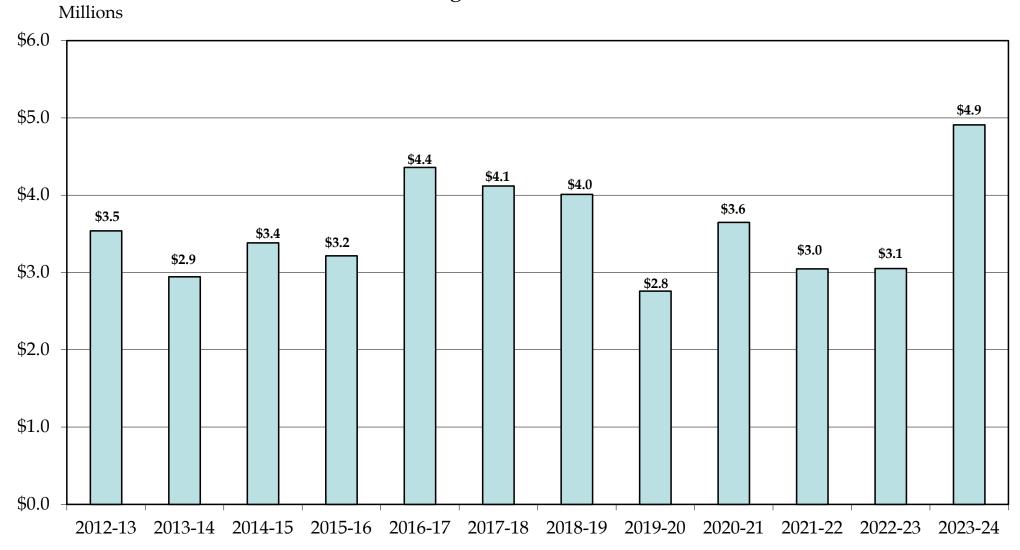
STATE UNIVERSITY SYSTEM OF FLORIDA BOARD APPROVED FEES 2023-2024

			EXPENDITURES						
	-	2022-2023		2023-2024	% CHANGE				
		ACTUAL		ESTIMATED	FROM 2022-2023				
UNIVERSITY	EXP	<u>'ENDITURES</u>	EΣ	XPENDITURES	TO 2023-2024				
Florida A&M University	\$	-	\$	-	0.00%				
University of South Florida	\$	319,478	\$	1,893,171	492.58%				
University of West Florida	\$	156,821	\$	153,353	-2.21%				
Florida International University	\$	303,695	\$	422,600	39.15%				
University of North Florida	\$	2,248,193	\$	2,419,055	7.60%				
New College of Florida	\$	24,099	\$	21,414	-11.14%				
Total	\$	3,052,286 ======	\$	4,909,593	60.85% ======				

Resources generated from these local fees are to be utilized to meet student-based needs not currently being met through existing university services, operations, or another fee. Florida A&M University, University of South Florida, University of West Florida, Florida International University, University of North Florida, and New College of Florida have received Board of Governors approval to assess this type of student fee.

State University System of Florida Board-Approved Fees Expenditures

Actual 2012-13 through 2022-23; Estimated 2023-24



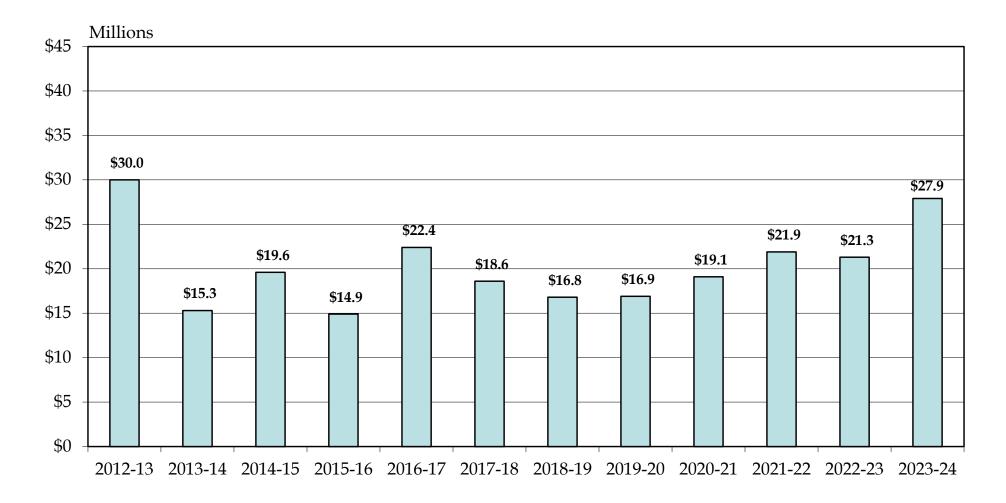
STATE UNIVERSITY SYSTEM OF FLORIDA SELF-INSURANCE PROGRAMS 2023-2024

<u>UNIVERSITY</u>	<u>EX</u>	2022-2023 ACTUAL <u>PENDITURES</u>	2023-2024 ESTIMATED PENDITURES	EXPENDITURES % CHANGE FROM 2022-2023 <u>TO 2023-2024</u>
University of Florida	\$	15,423,830	\$ 22,689,678	47.11%
University of South Florida	\$	3,435,020	\$ 4,343,836	26.46%
University of Central Florida	\$	2,261,874	\$ 630,183	-72.14%
Florida International University	\$	168,904	\$ 200,000	18.41%
Total	\$	21,289,628	\$ 27,863,697	30.88%
				=====

The budgets for the University of Florida, the University of South Florida, the University of Central Florida, and Florida International University include self-insurance programs (authorized by Section 1004.24 F.S.) as directed by the respective self-insurance councils and the captive insurance companies. These activities are supported by fees charged to the insured individuals and entities (primarily medical faculty and institutions).

State University System of Florida Self Insurance Expenditures UF-HSC, USF-HSC, UCF-MS, & FIU-MS

Actual 2012-13 through 2022-23; Estimated 2023-24



FACULTY PRACTICE PLANS

FACULTY PRACTICE PLANS

The Faculty Practice Plan budget contains data related to not-for-profit corporations organized to collect and distribute to the University of Florida, University of South Florida, Florida State University, University of Central Florida, Florida International University, and Florida Atlantic University health science and medical centers' income from faculty billings for patient services. These patient services are provided in conjunction with the educational and research programs of the health science and medical centers. The total estimated 2023-2024 Faculty Practice Plan expenditures for the system is \$812,620,341.

The University of Florida (UF) has established a Faculty Practice Plan budget for 2023-2024 of \$466,494,833, a 11.8 percent increase over actual 2022-2023 expenditures. During the 2008-2009 fiscal year the University of Florida Health Center changed the reporting methodology for the Academic Enrichment Fund (AEF), which has historically been reported as a component of the UF Faculty Practice Plan corporations. All AEF fiscal activity is now reported in UF's Contracts and Grants budget entity, significantly reducing the Faculty Practice Plan budget when compared to previous periods.

The University of South Florida has established a total budget for 2023-2024 of \$314,600,539, which represents a 3.0 percent increase from actual 2022-2023 expenditures. Florida State University has established a total budget for 2023-2024 of \$11,353,812, an increase of 47.3 percent over actual 2022-2023 expenditures. The University of Central Florida has established a total budget for 2023-2024 of \$10,324,172, a decrease of 17.9 percent under actual 2022-2023 expenditures.

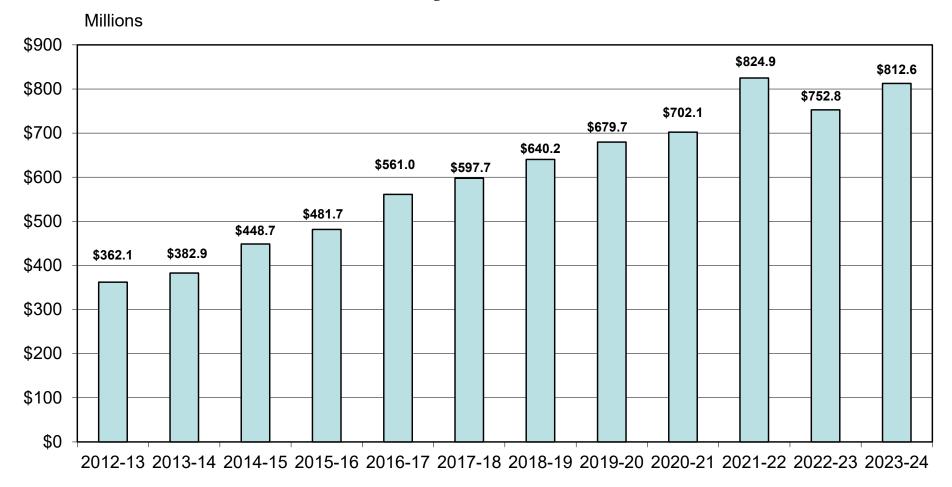
Florida International University has established a total budget for 2023-2024 of \$3,386,468, a decrease of 24.8 percent under actual 2022-2023 expenditures. Florida Atlantic University has established a total budget for 2023-2024 of \$6,460,517, an increase of 17.9 percent over actual 2022-2023 expenditures.

STATE UNIVERSITY SYSTEM OF FLORIDA FACULTY PRACTICE PLANS 2023-2024 OPERATING BUDGET DETAIL SUMMARY

	UF			FSU			USF			UCF				FIU				FAU			
	HEALTH	SCIENCE CE	NTER	MEDICAL	SCHOOL	H	HEALTH SCIENCE CENTER			MEDICAL SCHOOL			MEDICAL SCHOOL				MEDICAL SCHOOL				
EXPENDITURE CATEGORY	2022-20 ACTUA	L ESTIN		2022-2023 ACTUAL	2023-2024 ESTIMATE 		2022-2023 ACTUAL	E	2023-2024 ESTIMATE		2022-2023 ACTUAL	E	2023-2024 STIMATE		2022-2023 ACTUAL	ES	023-2024 STIMATE	A	022-2023 ACTUAL	EST	23-2024 TIMATE
SALARIES AND BENEFITS	\$ 133,315	.000 \$ 157,3	253,000	\$ 7,279,062	\$ 10,889,962	\$	246,712,280	\$	256,808,439	\$	3,875,446	\$	965,509	\$	-	\$	-	\$	4,798,709	5	5,634,702
OTHER PERSONAL SERVICES				\$ 407,869	\$ 442,367	\$	740,843	\$	551,588	\$	-	\$	-	\$	-	\$	-	\$	309,482	3	438,740
EXPENSES	\$ 250,887	531 \$ 282,	144,642	\$ 19,553	\$ 21,483	\$	57,845,249	\$	57,240,512	\$	8,680,398	\$	9,358,663	\$	4,501,606	\$	3,386,468	\$	370,054 9	3	387,075
OPERATING CAPITAL OUTLAY	\$ 27,250	707 \$ 21,	379,707							\$	25,174	\$	-	\$	-	\$	-	\$	3,482 5	5	-
DEBT SERVICE																					
FINANCING EXPENSE	\$ 5,746	484 \$ 5,	717,484																		
TOTAL	\$ 417,199		494,833	\$ 7,706,484	\$ 11,353,812	\$	305,298,372		314,600,539	\$	12,581,018		10,324,172	\$	4,501,606	\$	3,386,468	\$	5,481,727 \$		6,460,517

State University System of Florida Faculty Practice Plan Expenditures UF-HSC, USF-HSC, and FSU, UCF & FIU Medical Schools

Actual 2012-13 through 2022-23; Estimated 2023-24



The University of Florida Health Center changed the reporting methodology for the Academic Enrichment Fund (AEF), which has historically been reported as a component of the UF Faculty Practice Plan corporations, during fiscal year 2008-2009. All AEF fiscal activity is now reported in UF's Contracts and Grants budget entity. This change has a material effect on the traditional reporting of Faculty Practice Plan expenditures for the state university system.