

Florida Articulation and FCS Graduates

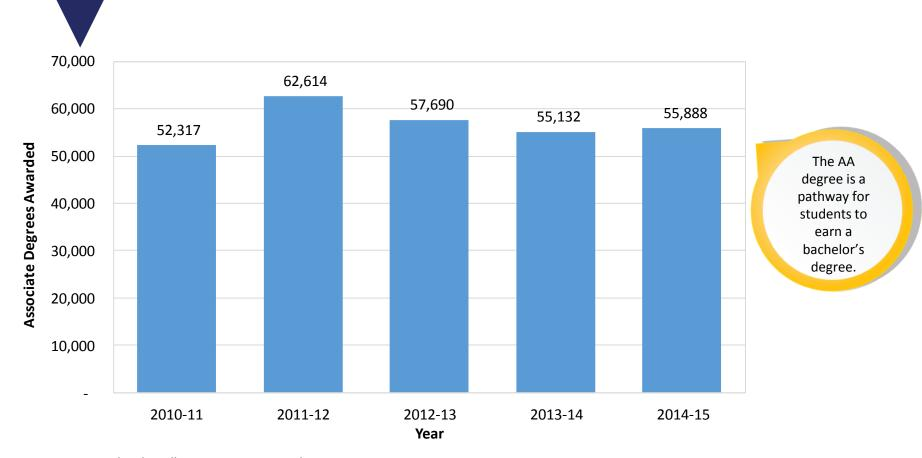
Madeline Pumariega Chancellor, Florida College System

June 23, 2016





The FCS is a regional and national leader in producing AA graduates



Source: Florida College System Fact Book



AA Completer Transition (2013-14)



AA Graduates

• 55,132

Applied to SUS

- 35,326 students
- 64% of FCS AA graduates

Accepted to SUS

- 30,107
- 85.1% of students who applied

Enrolled in SUS

- 25,092
- 83.3% of accepted students

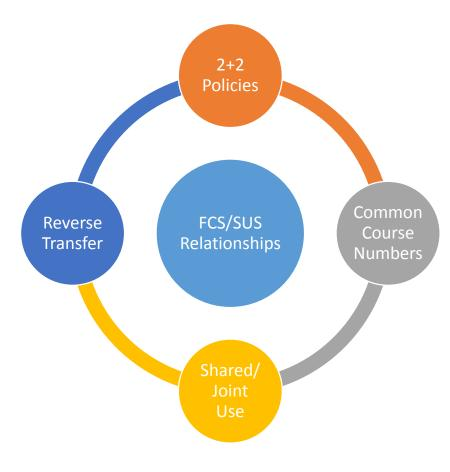


Half of juniors & seniors at Florida's state universities came from the Florida College System.

Source: State University Database System (2016). Analysis by Board of Governors staff and Division of Florida Colleges staff.



Mechanisms Increasing Access/Success





Articulation Agreements & University Partnerships

Every Associate in Arts graduate from a FCS institution:

- Shall have met all general education requirements
- Must be granted admission to the upper division of a state university
- Shall be awarded 60 hours by the state university





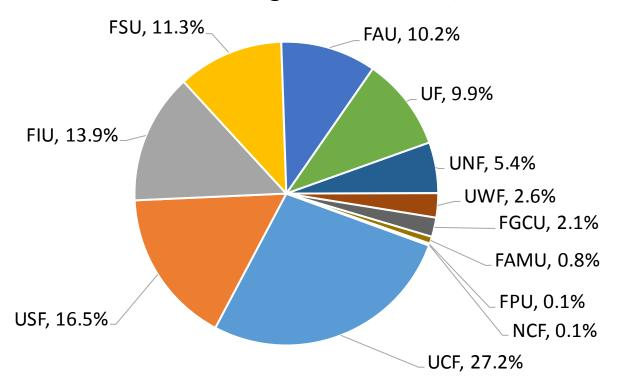






Florida College System Graduates Transfer to the State University System to Baccalaureate Degrees

FCS Students Attending SUS Institutions, Fall 2014

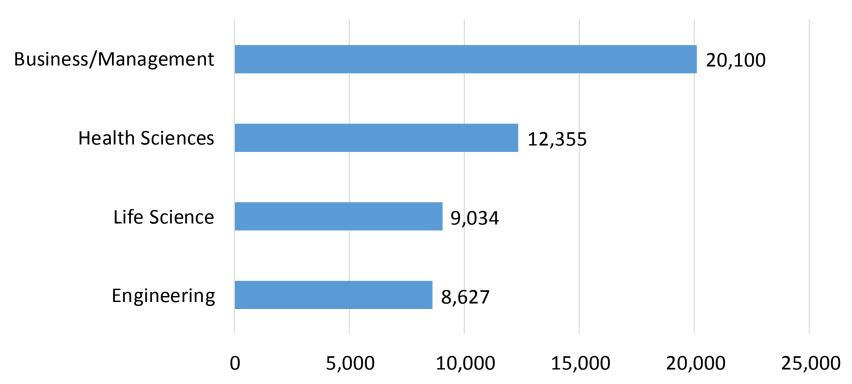


Source: FCS Articulation Table 7 using SUS student data course files. Figures represent any FCS student found in the SUS in Fall 2014 (i.e., all associate degrees and those who transferred without a degree).



FCS Students Enroll in Programs of Strategic Emphasis

Top SUS Majors for FCS Transfers

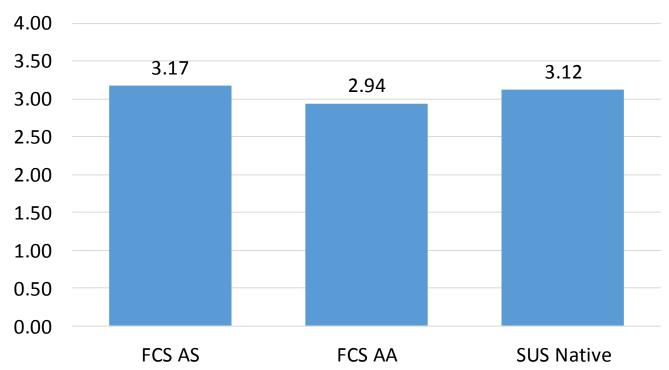


Source: FCS Articulation Table 14 using SUS student data course files. Fall 2014 enrollment.



Performance of FCS students in the SUS

Mean Cumulative GPA of SUS Upper Division Students by Student Type



Source: FCS Table 15 articulation report using SUS student data course files. FCS students represent any student found in the SUS in 2013-14.