

BOARD of GOVERNORS State University System of Florida

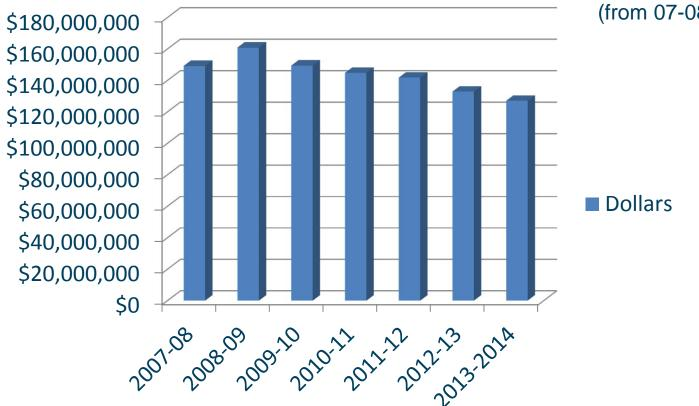
Energy Report Summary

Chris Kinsley, Assistant Vice Chancellor, Finance & Facilities January 21, 2015

www.flbog.edu



System Total Utility Cost



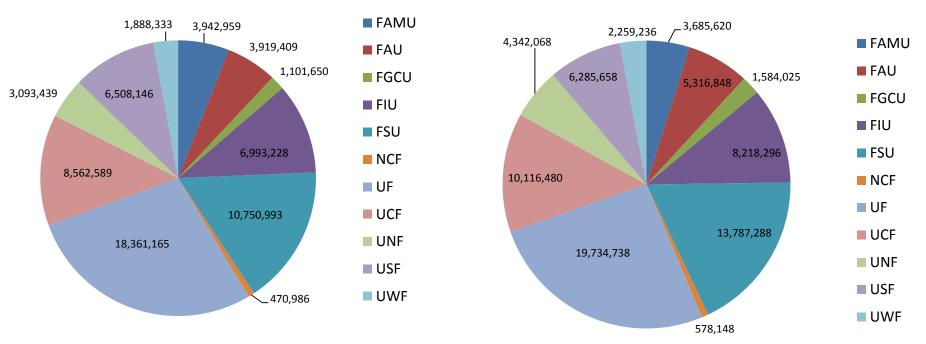
15% DECREASE (from 07-08)



Campus Gross Square Footage

2007-08 65,592,897 sq. ft.





15% INCREASE



Campus Gross Square Footage

20,000,000 18,000,000 16,000,000 14,000,000 12,000,000 10,000,000 8,000,000 6,000,000 4,000,000 2,000,000 0 UF FSU UCF FIU USF UNF UWF FGCU NCF FAU FAMU 2007-08 18,361,165 10,750,993 8,562,589 470,986 6,993,228 6,508,146 3,919,409 3,093,439 3,942,959 1,888,333 1,101,650 2013-14 19,734,738 13,787,288 10,116,480 6,285,658 5,316,848 4,342,068 3,685,620 2,259,236 1,584,025 578,148 8,218,296

www.flbog.edu

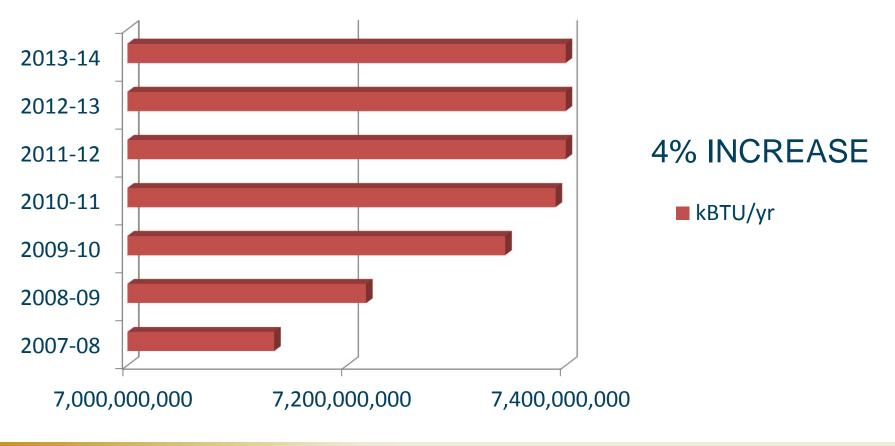
BOARD of GOVERNORS State University System of Florida 4

15% INCREASE



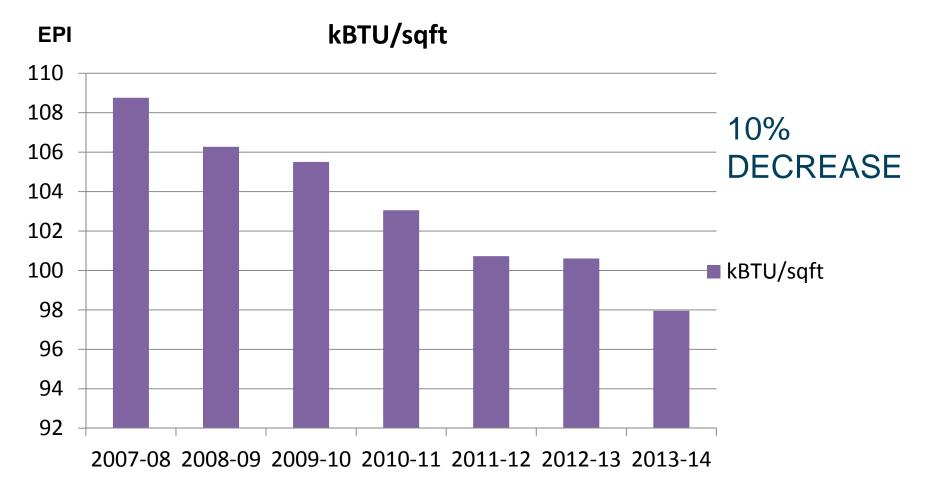
System Total Annual Energy Consumption

kBTU/yr





We are becoming more efficient!!





BOARD of GOVERNORS State University System of Florida

www.flbog.edu