

BOARD of GOVERNORS State University System of Florida

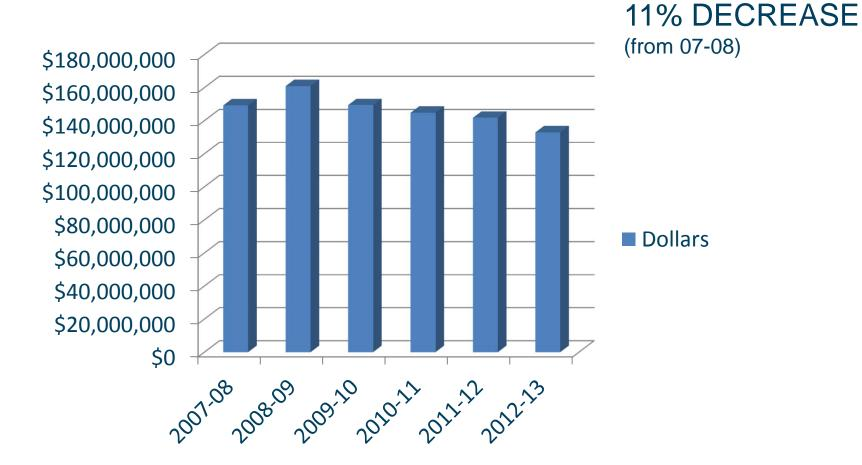
Energy Report Summary

Chris Kinsley, Director, Finance & Facilities January 15, 2014

www.flbog.edu



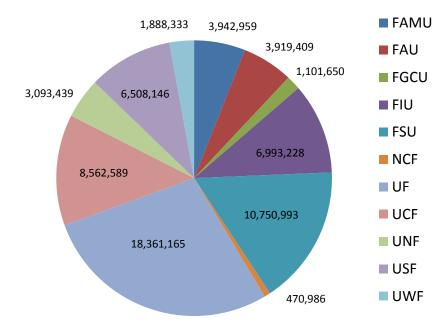
System Total Utility Cost



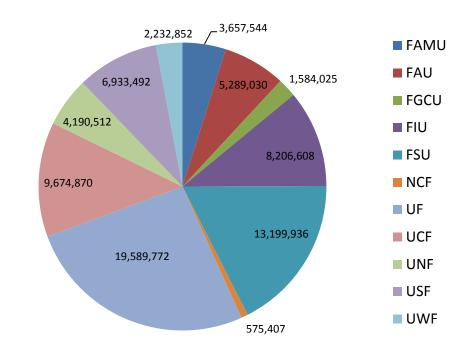


Campus Gross Square Footage

2007-08 65,592,897 sq. ft.



2012-13 75,134,048 sq. ft.



11% INCREASE



Campus Gross Square Footage

20,000,000 18,000,000 16,000,000 14,000,000 12,000,000 10,000,000 8,000,000 6,000,000 4,000,000 2,000,000 0 UF FSU UCF FIU USF UNF UWF FGCU NCF FAU FAMU **≥**2007-08 18,361,165 10,750,993 470,986 8,562,589 6,993,228 6,508,146 3,919,409 3,093,439 3,942,959 1,888,333 1,101,650 2012-13 19,589,772 13,199,936 9,674,870 8,206,608 6,933,492 5,289,030 4,190,512 3,657,544 2,232,852 1,584,025 575,407

www.flbog.edu

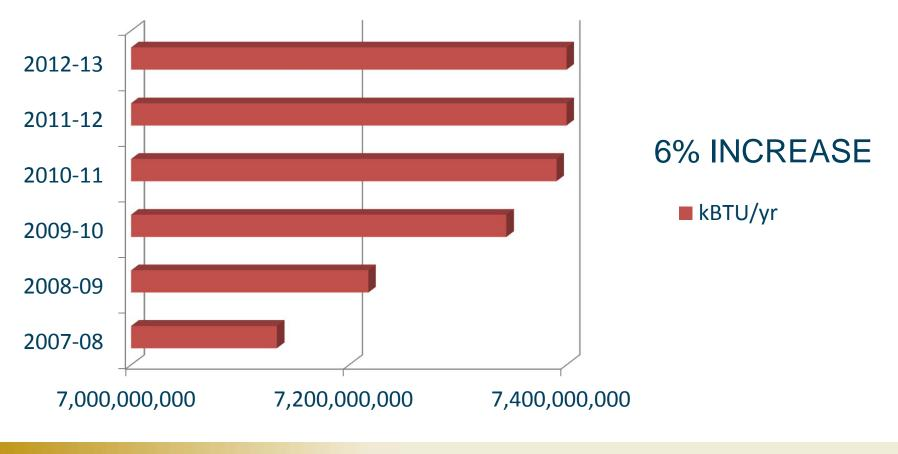
BOARD of GOVERNORS State University System of Florida 4

11% INCREASE



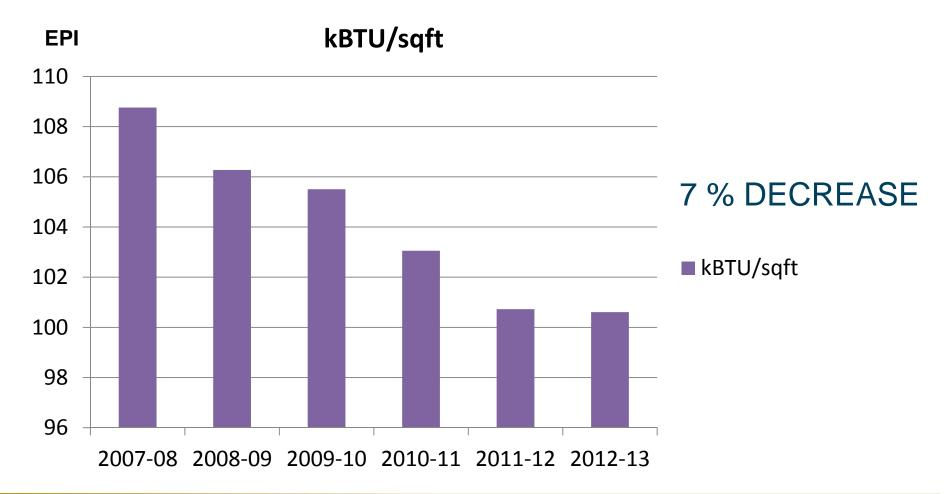
System Total Annual Energy Consumption

kBTU/yr





We are becoming more efficient!!





BOARD of GOVERNORS State University System of Florida

www.flbog.edu