

# BOARD of GOVERNORS State University System of Florida

#### **SUS Enrollment Growth Considerations**

Dr. R.E. LeMon Associate Vice Chancellor for Planning and Policy, Academic & Student Affairs


Mr. Chris Kinsley, CPA Assistant Vice Chancellor for Finance and Facilities March 27, 2019

www.flbog.edu



#### **Considerations for Growth**


- Workforce Demand
- Metric Performance
- Educational Space Capacity
- Facilities Funding





### Demand, Performance, Growth, And Facilities

Demand is only one of several considerations



- Performance and Quality are linked
- Poor performance, growth, and insufficient facilities may put quality at risk.
- > PECO funding is finite and unpredictable
- New construction must be balanced with deferred maintenance



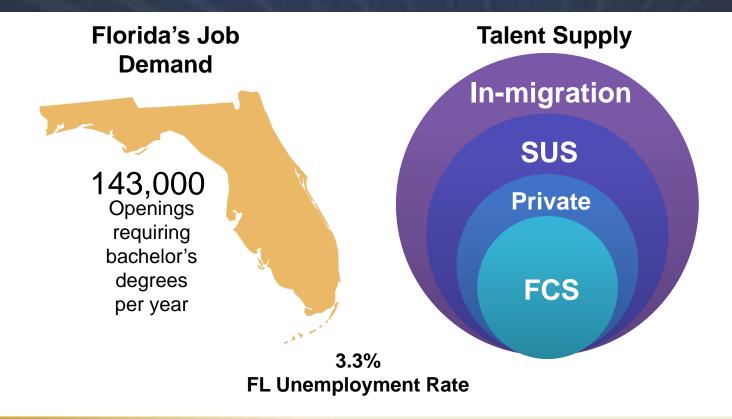
## **Performance: An Indicator of Quality**

- Enrolling qualified students
- Retaining students
- Graduating students in a timely fashion
- Keeping costs low





## **Job Demand and Talent Supply**





## **Growth and Capacity**

#### **Growth**

- ➤ 14,000 more undergraduates by Fall 2021, based on goals from the 2018 Accountability Plans
  - > some growth from new enrollments (FTIC, transfer)
  - > some growth from improved performance on retention rates

#### **PECO**

- Declined from \$650M in 2007-08 to \$200M 2018-19
- Essentially flat since 2014-15

#### **Deferred Maintenance**

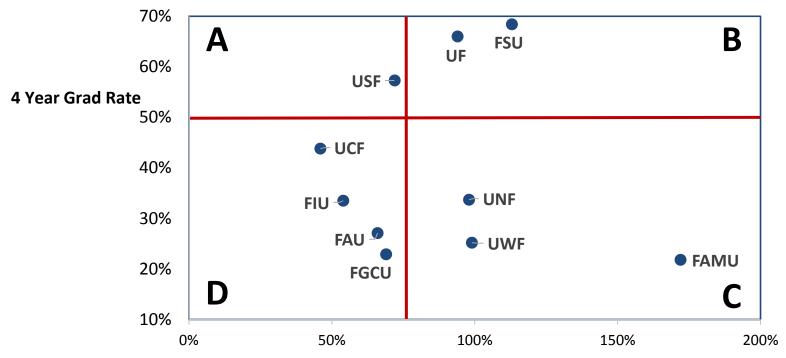
> \$3B for the entire SUS







## **Performance and Space**

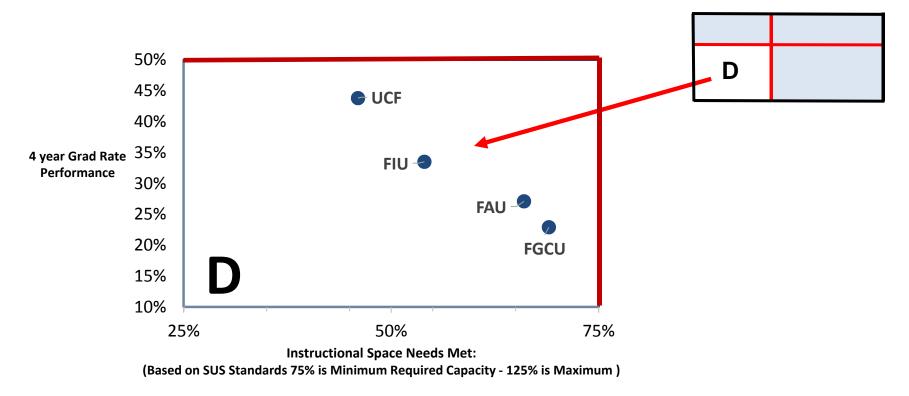


**Instructional Space Needs Met:** 

(Based on SUS Standards 75% is Minimum Required Capacity - 125% is Maximum )



## Low Performance / Insufficient Space





## **Performance Goals and Growth**

University	2018 Goal	Out-year Goal Changes	2017-21 Growth	2017-21 % Growth
UCF	•	•	4,661	8%
FIU		<b>→</b>	1,299	3%
FAU		1	2,054	9%
FGCU		₽	522	4%



Goal Not Met



Goal Exceeded



Out-year Goals Increased



Out-year Goals Reduced



Out-year Goals Unchanged



## Conclusion

