

BOARD of GOVERNORS State University System of Florida

University Work Plans: Systemic Issues

Dr. Jan Ignash, Vice Chancellor, Academic and Student Affairs September 12, 2013

www.flbog.edu

Subsequent to the Board's review of University Work Plans in June 2013, staff was directed to identify key issues that appeared to effect multiple institutions. Staff identified these key issues:

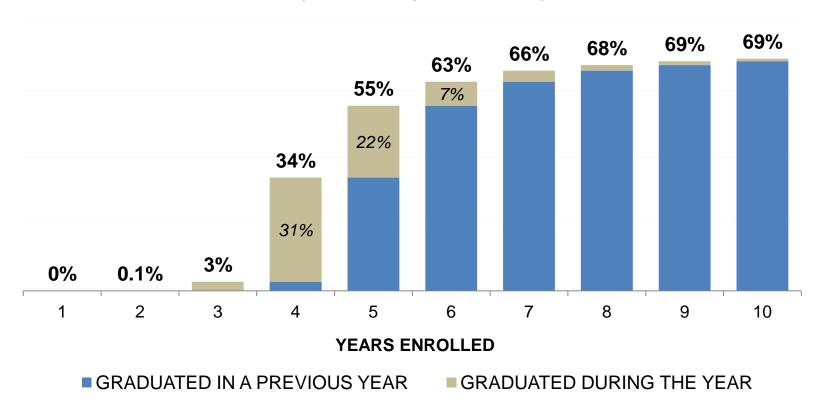
- Improving retention and graduation rates
- Increasing degree production in Programs of Strategic Emphasis (includes STEM)
- Reducing student debt
- Reducing excess hours to degree
- Ensuring academic program coordination
- Identifying key/unique academic programs and research foci



Introduction to Graduation Rates

Ten Year Graduation Rates for First-Time in College (FTIC) Students Who Started in Fall 2001

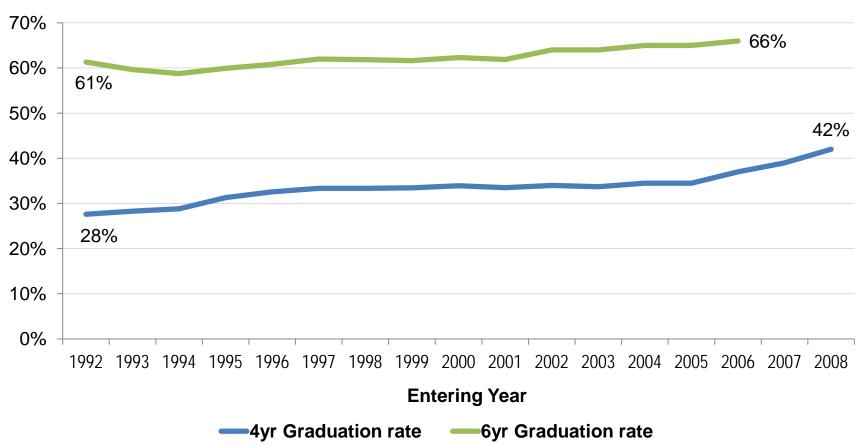
(includes full- & part-time students)





FTIC Graduation Rate Trends for the SUS

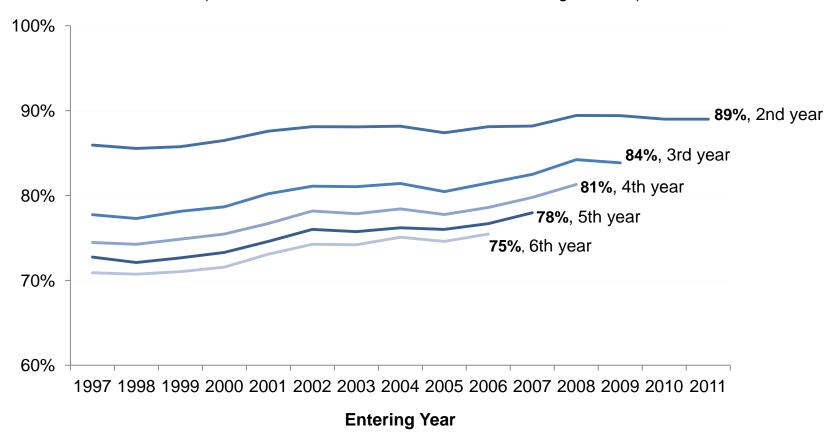
(includes full- & part-time students)





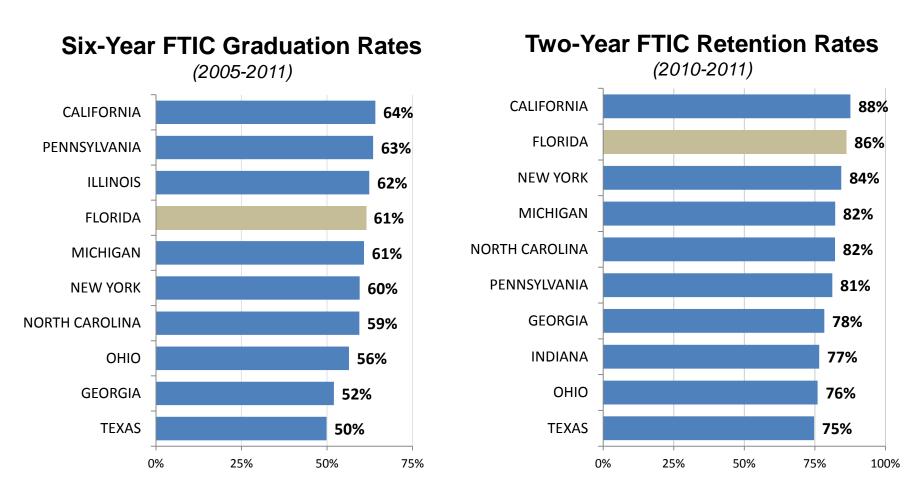
Success Rates for Full-time, FTIC Students within the SUS

(includes students who are retained and have graduated)





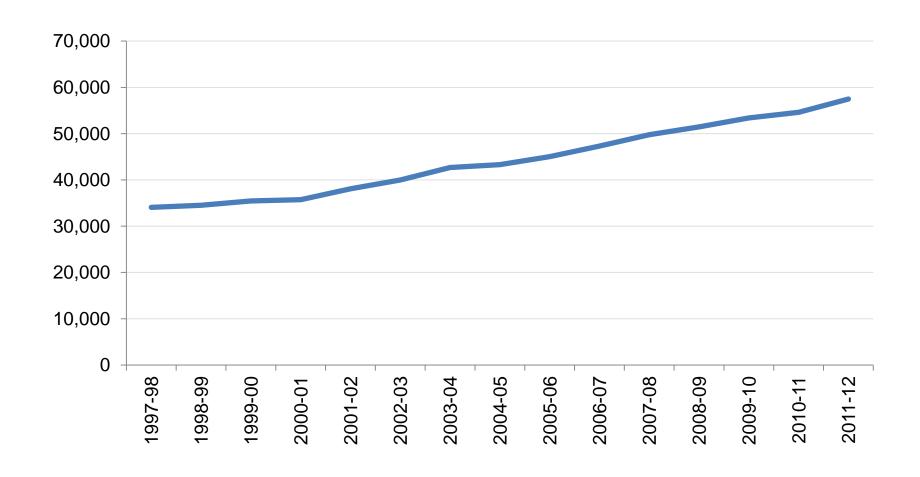
National Comparison of Graduation & Retention Rates **Among Ten Largest States for 4yr Public Universities**



SOURCE: IPEDS. NOTE: Data is based on rates for each university and does not include students who transferred to another institution within the same state/system. This is why these rates for Florida are lower than the State University System data shown previously. Largest states are based on the size of the most recent entering FTIC cohort.



Increasing Bachelor's Degree Production

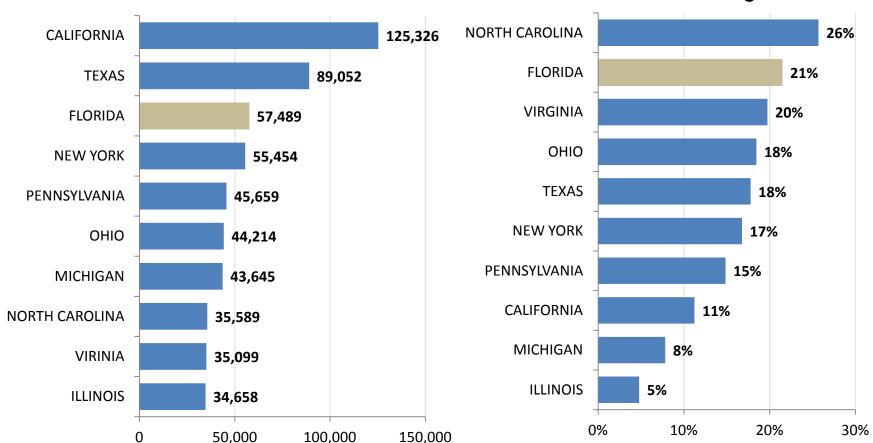




National Comparison of Degree Production Among Ten Largest States for 4yr Public Universities



5yr Growth Rate in Bachelor's Degrees

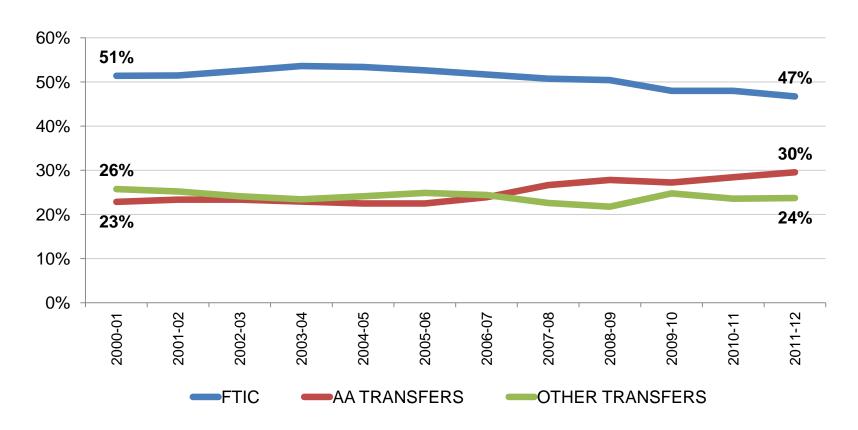


SOURCE: IPEDS.



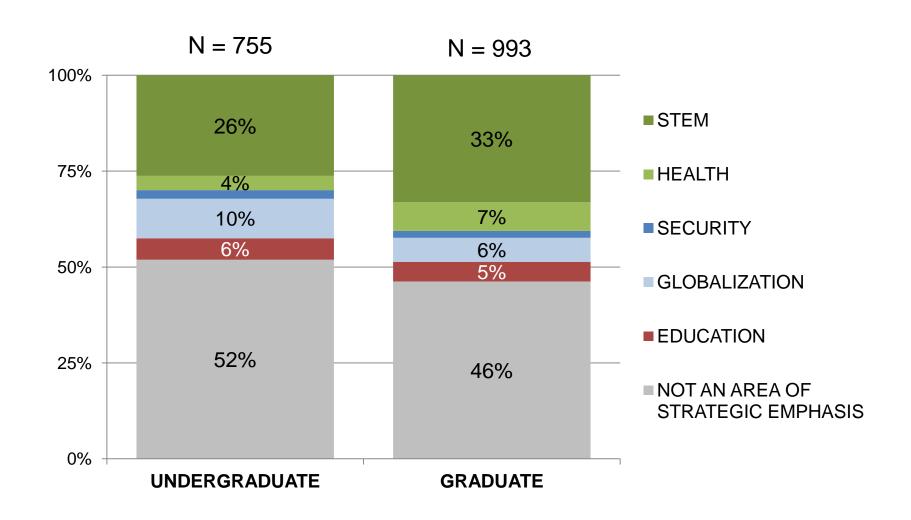
Undergraduate Enrollment by Student Type

Newly Enrolled Undergraduates by Student Type





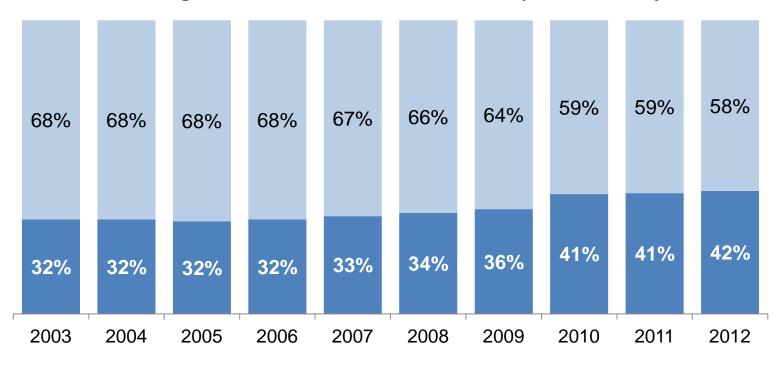
Distribution of Academic Programs Identified As Areas of Programmatic Strategic Emphasis





Distribution of Academic Programs Identified As Areas of Programmatic Strategic Emphasis

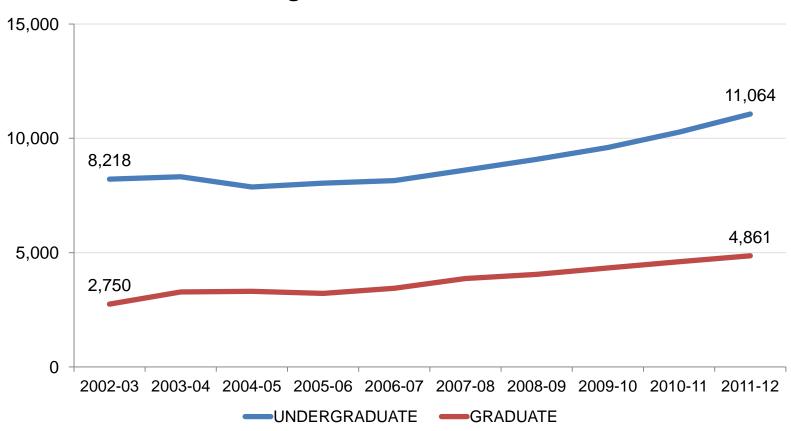
Fall Undergraduate Headcount Enrollment by Student Major



■ Not an Area of Strategic Emphasis

Area of Strategic Emphasis

Degree Production in STEM

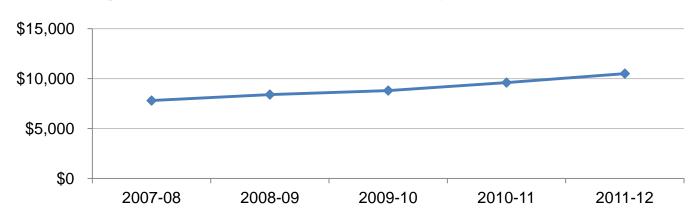


Note: 2005-13 System Strategic Plan includes degree goals for science, tech., engineering, and math disciplines.



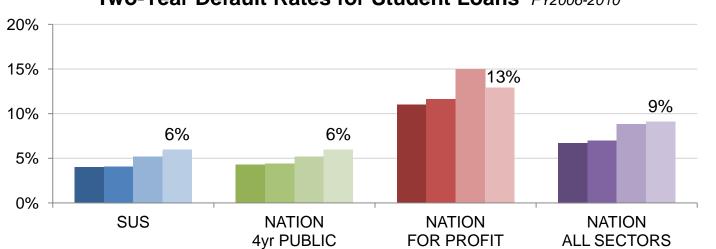
Concerns Regarding Student Debt

Average Student Debt for All FTIC-Entry Bachelor's Recipients



In 2011-12, 50% of FTIC-entry Bachelor's recipients had debt. The average debt for those Bachelor's with debt was \$20,700.

Two-Year Default Rates for Student Loans FY2006-2010



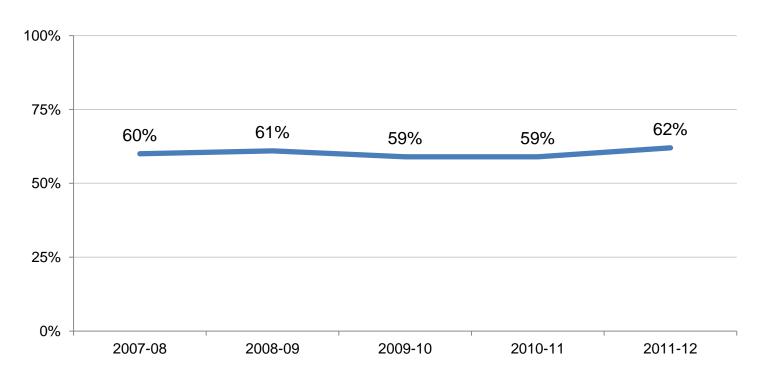
Includes Federal Loans for Undergraduates & Graduate students.

Default Rates are based on Federal Fiscal Years: 2006-07 (darkest) through 2009-10 (lightest).



Additional Concern Regarding Student Debt: Excess Hours

FTIC Baccalaureate Degrees Without Excess Credit Hours



NOTE: This metric is not the same as the new Excess Hour Surcharge, which has multiple cohorts with varying fee rates that will begin impacting students in 2012-13. Rather, this metric has consistently been used by the Board of Governors in Accountability Reports and is based on the percentage of first-time, single-major bachelor's degrees awarded within 110% of the catalog hours required for a degree based on the Board of Governors Academic Program Inventory.



BOARD of GOVERNORS State University System of Florida

www.flbog.edu